
le Office **Furniture** Catalog 2023 CE FURNITURE, LLC **NASHVILLE CORPORATE HEADQUARTERS & CUSTOMER SERVICE** O: 800-229-3375 | WWW.NDIOF.COM

HIM

WAREHOUSE LOCATIONS: Dallas, TX | Birmingham, AL | Ocala, FL

# Everything you need all in one place. **TODAY'S OFFICE MADE EASY.**





Desk Top Power Modules Page 162





Seating Page 117

Accessories Pages 160-161



-	
Classics	3-23
Components	20-23
Wood Desk	24-26
Traditional	26
National	26-27
Metal Desk	28-31

**Elements** 

Components

**Reception Desk** 

Modular Desk

Panels

Panel Systems

**Desk Mounted Panels** 

Laminate



### **Height Adjustable Tables**

Height Adjustable

61-65





Training Tables Nesting Tables **Conference Tables** Presentation Cafe Occasional

Multipurpose Tables Components: Tops, Bases, and Legs Folding

			aple
•	Seating	Æ	
61-65	Reception	88-91, 93	of Contents
	Education	94-96	Ò
	Swivel and Guest	97-131	
PRU	Big & Tall	104-105, 128	6
	Drafting Stools	122	Ď
	Chair Function Guide	123	2
	Multi-Use	132-134	0
68-71 68-71, 85 7-83	Files + Storage		
76, 78-83	Filing	139-142, 146-14	F7
74-75	Storage	143-144, 148-15	51
84, 88-93, 131	Fireproof	145	
72-74		e ,	
7-77	Technology +	Accessorie	es
84, 135-137	Whiteboards	154-156	
	Chairmats	157-159	
	Monitor Arms	160	
	Keyboards	1160	
	Technology + Power	161-162	

(so) Additional special order items available, call for more information.

49-53, 58-59

54-57, 59-60

33-46

44-46

47

48

## Dear Customer,

Offering the best quality office furniture available in today's market—contemporary, traditional, functional, or luxurious—we have the answer to all your furnishing needs no matter what your budget will allow.

Throughout our easy to use catalog, the products shown are listed with details including the corresponding fabrics and finishes. However, if you wonder if a product could come in a different size, color or finish, give your sales representative a call and we'll be happy to explore all options available for you. We appreciate your interest, and look forward to helping you make your office everything you want it to be.

List prices are effective at time of publication and are subject to change without notice. Fabrics and finishes shown are representations and due to printing process, may not be exact.

Extra's

**SRFFNGUARD**\*

All WorkSimpli Laminate products and most seating lines are built from environmentally friendly materials which meet or exceed California's 2022 environmental guidelines.

163



We strongly support recycling efforts. Please recycle this catalog. This catalog is printed using vegetable based inks.



### FEATURES:

- 3 mil PVC Tough Edge on all exposed edges
- Choice of laminate finishes
- Top quality Steel Ball Bearing Drawer Slides

Available Classic Finishes: \*Not available on all items.

- Metal connections for increased durability
- Flared drawer pulls for an enhanced look
- Core removable locks, grommets and leveling glides included



Espresso Cherry

Mahogany

Modern Walnut White\*



# Casegoods

12.0

81.42

抽

計算 情

HUIRI

利用物

日日昭

# **Classic Laminate Series**

Rich in styling and superior in construction, the WorkSimpli Laminate Series offers an intelligent solution to any workstation need.

Available in a wide range of components and sizes, it can be easily pieced together to create the configuration that best suits your needs. Attention to detail in design, quality of hardware, and use the premium grade laminate worksurfaces ensure years of trouble free use.



### Bowfront "U" Workstation List <del>\$4,598</del> Excludes seating and

accessories **Overall Dimensions** 71"W x 119"D

MODEL #	DESCRIPTION	DIMENSIONS	LIST
PL189	Bow Front Desk Shell Full Modesty Panel	71"W x 36/41"D	<del>\$973.00</del>
PL197	Bridge Shell	42"W x 24"D x 29"H	<del>\$380.00</del>
PL182R	Credenza Shell with L/R Extension	71"W x 24/36"D x 29"H	<del>\$829.00</del>
PL144OH	71"W Open Hutch	71"W x 15"D x 36"H	<del>\$873.00</del>
PL166	Pedestal Box/Box/File with Lock 22"D Open	Тор	<del>\$711.00</del>
PL44SGD	Silver Frame Glass Door Kit for PL144OH (2	doors per kit)	<del>\$369.00</del>
GBM1769	Magnetic Glass White Board	69"W x 17"H	<del>\$463.00</del>

\*Optional Tackboard PL117DGY List <del>\$255</del>-

### "L"Desk Workstation ► List \$3,066

Excludes seating and accessories

Overall Dimensions 66"W x 66"D



And		
		MC PL1 PL1 PL1 PL1 PL2

MODEL #	DESCRIPTION	DIMENSIONS	LIST
PL181R	Credenza Shell with Corner Extension	66"W x 24/36"D	\$799.00
PL179	Reversible Return Shell	30"W x 24"D x 29"H	\$339.00
PL166	Pedestal Box/Box/File with Lock 22"D C	Dpen Top	<del>\$711.00</del>
PL140OH	66"W Open Hutch	66"W x 15"D x 36"H	<del>\$858.00</del>
PL40SGD	Silver Frame Glass Door Kit for PL140H	l (2 doors per kit)	<del>\$359.00</del>

	MODEL #	DESCRIPTION	DIMENSIONS	LIST
"L" Bullet	PL147	Bullet Desk	66"x30"D	<del>\$598.00</del>
	PL131/147LEG	Leg for Bullet Desk		<del>\$255.00</del>
Workstation	PL182L	Credenza Shell with L/R Extension	71"W x 24"/36"D x 29"H	<del>\$829.00</del>
List <del>\$4,377</del>	PL188	Bridge	30"W x 24"D x 29"H	<del>\$279.00</del>
Excludes seating and accessories	PL44SGD	Silver Frame Glass Door Kit for PL14	4OH (2 Doors Per Kit)	-\$369.00-
Overall Dimensions	PL166	Pedestal Box/Box/File with Lock 22"[	D Open Top	<del>-\$711.00 -</del>
71" W x 84"D	PL1440H	71"W Open Hutch	71"W x 15"D x 36"H	<del>-\$873.00</del>
Nev	GBM1769	Magnetic Glass White Board	69"W x 17"H	ray





### **Reception Workstation** List \$2,989

**Excludes Seating and Accessories** 

**Overall Dimensions** 71"W x 78"D

MODEL #	DESCRIPTION	DIMENSIONS	LIST
PL169NTT	Reception Desk Shell without Transaction Top	71"W x 30/36"D x 42"H	<del>\$980.00</del>
PL169TTGLASS	Glass Transaction Top for PL16	69NTT	<del>\$779.00</del>
PL180	Reversable Reception Return Shell	42"W x 24"D x 42"H	\$519.00
PL166	Pedestal Box/Box/File with Log	ck 22"D Open Top	<del>\$711.00</del>

**WorkSimpli** 

### Double Workstation

List \$6,412

Excluding accessories

			<b>Overall Dime</b> 180"W	ensions x 90"D
MODEL #	QTY	DESCRIPTION	DIMENSIONS	LIST
PL134	2	Corner Desk Shell	42"w x 24"D	<del>\$800.00 ea.</del>
PL145	4	Reversable Return Shell)	48"W x 24"D x 29"H	<del>\$515.00 ea.</del>
PL166	2	Pedestal Box/Box/File with	Lock 22"D Open Top	<del>\$711.00 ea.</del>
PLT3066	1	Rectangular Top	66"W x 30"D	<del>\$469.00 ea.</del>
PLTRBPOST28	1	Polished Steel Post 29"H		<del>\$199.00 ea.</del>
PLTRBBASE23	1	Polished Steel Round Base	23" spread	<del>\$551.00 ea.</del>
PLT72MS	1	Support Stiffner for 72" tops	8	<del>\$73.00 ea.</del>
PLTFB	2	Flat Bracket		<del>\$19.00 ea.</del>

▼	Double Reception
	Workstation
	List <del>\$5,338</del>
	Evolution posting and popposition

Excludes seating and accessories

**Overall Dimensions** 142"W x 78"D

MODEL #	QTY	DESCRIPTION	DIMENSIONS	LIST
PL169NTT	2	Reception Desk Shell without Counter	71"W x 30/36"D x 42"H	<del>\$980.00 ea.</del>
PL169TT	2	Transaction Top for PL169NTT		<del>-\$212.00 ea.</del> -
PL169RISER	2	Brushed Aluminum Counter Risers (	7 per set)	<del>\$129.00 ea.</del>
PL180	2	Reversable Reception Return Shel	42"W x 24"D x 42"H	<del>-\$519.00 ea.</del> -
PL107	2	Pedestal Box/File 3/4 Hanging with	Lock 22"D	<del>\$491.00 ea.</del>
PL1066	2	Storage Shelves	16"W x 22"D	<del>\$338.00 ea.</del>



# Newport Gray



### Bullet "U" Workstation List <del>\$7,127</del>

Excludes seating and accessories

**Overall Dimensions** 95"W x 101"D

DESCRIPTION	DIMENSIONS	LIST	*Optional Tackboard
Left/Right Porkchop Bullet Desk with M	odesty Panel	<del>\$1,133.00</del>	PL118DGRY
Leg for Bullet Desk		\$255.00	List \$279
Bridge Shell	35"W x 24"D x 29"H	\$289.00	
Credenza Shell	71"W x 24/36"D	\$609.00	
Combo Lateral File	31"W x 22"D	<del>\$1,383.00</del>	
71"W Open Hutch	71"W x 15"D x 36"H	<del>\$873.00</del>	
Wardrobe/Storage Cabinet	24"W x 24"D x 66"H	<del>\$2,585.00</del>	

### Bullet "L" Workstation List \$2,179

MODEL #

PL133LEG PL193

PL133L

PL143

PL114

PL207

PL1440H

**Overall Dimensions** 71"W x 66"D

DESCRIPTION

Reversible Return Shell

Bullet Desk PL131/147 Post Leg Nickel Silver

Bullet Desk





MODEL #	DESCRIPTION	DIMENSIONS	LIST
PL147	Bullet Desk	66"W x 30"D	<del>\$598.00</del>
PL4706FMP	Full Modesty Panel		<del>\$276.00</del>
PL133LEG	Leg for Bullet Desk		<del>\$255.00</del>
PL179	Reversable Return Shell	30"W x 24"D x 29"H	\$339.00
PL166	Pedestal Box/Box/File with Lock 22"	D Open Top	<del>\$711.00</del>

Bullet "L" Workstation List \$1,793 Excludes seating and accessories

PL131 PL131/147LEG PL179 PL166

MODEL #

**Overall Dimensions** 66"W x 60"D Pedestal Box/File with Lock 22"D Open Top \$711.00-

LIST

\$488.00

\$255.00

DIMENSIONS

66"W x 30"D

30"W x 24"D x 29"H \$339.00



### ▼ "L"

Workstation *Lis<del>t \$3,791</del>* Excludes keyboard and accessories

**Overall Dimensions** 





WorkSimpli

### ▼ Bowfront "U" **Workstation** List \$6,468

Excludes seating and accessories

**Overall Dimensions** 107"W x71"D

MODEL #	QTY	DESCRIPTION	DIMENSIONS	LIST	MODEL #	QTY	DESCRIPTION	DIMENSIONS	LIST
PL182L	1	Credenza Shell w Corner Extension	71"W x 24/36"D	<del>\$829.00 ea.</del>	PL177L	1	Bow Front Desk Shell with L/R Extension	71"W x 30/36/42/48"D	<del>\$1,212.00 ea.</del>
PL192	1	Reversable Return	35"W x 24"D x 29"H	<del>\$349.00 ea.</del>	PL193	1	Bridge Shell	35"W x 24"D x 29"H	<del>\$289.00 ea.</del>
		Shell			PL143	1	Credenza Shell	71"W x 24"/36"D	<del>\$609.00 ea.</del>
PL166	1	Pedestal Box/Box/F with Lock 22"D Ope		<del>\$711.00 ea.</del>	PL166	1	Pedestal Box/Box/File v Top	vith Lock 22"D Open	<del>\$711.00 ea.</del>
PL1440H	1	71"W Open Hutch	71"W x 15"D x 36"H	<del>\$873.00 ea.</del>	PL144OH	1	71"W Open Hutch	71"W x 15"D x 36"H	<del>\$873.00 ea.</del>
PL44SGD	2	Silver Frame Glass I (2 doors per kit)	Door Kit for PL144OH	<del>\$369.00 ea.</del>	PL44SGD	2	Silver Frame Glass Doo (2 Doors Per Kit)	r Kit for PL1440H	<del>\$369.00 ea.</del>
PL118DGY	1	Tackboard for PL144OH Dark		<del>\$291.00 ea.</del>	PL112	1	2 Drawer Lateral File with Lock	35.5"W x 22"D x 29"H	<del>\$1,299.00 ea.</del>
		Grey			PL118DGY	1	Tackboard for PL1440H	H Dark Grey	<del>\$291.00 ea.</del>
					PLEDBUDTL48	1	Task Light	48"W	<del>\$239.00 ea.</del>
					EZ0036	1	21" Slide-Out Keyboard	l with Adjustable	<del>\$207.00 ea.</del>



▲ Bowfront "L"	MODEL #	DESCRIPTION	DIMENSIONS	LIST
	PL177R	Bowfront Desk Shell with L/R Extension	71"W x 30/36/42/48"D	<del>\$1,212.00</del>
Workstation	PL145	Reversible Return Shell	48"W x 24"D x 29"H	\$515.00
List <del>\$3,821</del>	PL166	Pedestal Box/Box/File with Lock 22"D Open	Тор	<del>\$711.00</del>
Excludes seating and accessories	PL114	Combo Lateral File	31"W x 22"D	<del>\$1,383.00</del>

**Overall Dimensions** 71"W x 96"D

Espresso	
----------	--

7



### ▲ "U" Workstation with "Q" Top Desk *List* \$<del>7,346</del>-

MODEL #

PL181R

PL179

PL166

PL1400H

PL40LD

Excludes seating and accessories

**Overall Dimensions** 95"W x 108"D

MODEL #	DESCRIPTION	DIMENSIONS	LIST
PL106	Q-Top Desk	71"W x 30/36"D x 29"H	\$582.00
PL133LEG	Post Leg for PL133L/R Bullet Desk		\$255.00
PL170	Bridge Shell	48"W x 24"D x 29"H	<del>\$399.00</del>
PL143	Credenza Shell	71"W x 24"D x 29"H	\$609.00
PL114	Box/Box/File Lateral Combo Personal File	31"W x 22"D x 29"H	<del>\$1,383.00</del>
PL1440H	71"W Open Hutch	71"W x 15"D x 36"H	<del>\$873.00</del>
PL44SGD	Silver Frame Glass Door Kit for PL14	40H (2 Doors Per Kit)	<del>\$369.00</del>
PL118DGY	Tackboard for PL144OH Dark Grey		<del>\$291.00</del>
PL207	Storage Wardrobe Cabinet	66.5"H x 23.25"D x 24"W	<del>\$2,585.00</del>

DESCRIPTION

Bullet Desk PL131/147 Post Leg

Pedestal Box/Box/File with Lock 22"D Open Top

Panel Mounting Brackets (sold in pairs)

Bullet Desk

Bridge Shell

Credenza Shell

Acrylic Divider Panel

### Bullet "U" Workstation List \$2,920

Excludes seating and accessories **Overall Dimensions** 71"W x 108"D



DIMENSIONS

71"W x 36"D

48"Wx 24"Dx 29"H

71"W x 24"D x 29"H

66"W x 15"H

LIST

\$598.00

\$255.00

\$399.00

\$609.00

\$711.00

\$279.00

\$69.00

"	,,

"L" Workstation List <del>\$2,786</del> Excludes seating and

accessories

**Overall Dimensions** 66"W x 66"D

DESCRIPTION	DIMENSIONS	LIST
Credenza Shell w Corner Extension	66"W x 24/36"D	<del>\$799.00</del>
Reversable Return Shell	30"W x 24"D x 29"H	\$339.00
Pedestal Box/Box/File with Lock 22"D Open	n Top	<del>\$711.00</del>
66"W Open Hutch	66"W x 15"D x 36"H	\$858.00
Laminate Door Kit for PL140OH (2 Doors P	er Kit)	\$79.00

MODEL #

PL131/147LEG

PL147

PL170

PL143

PL166

PLTAP1566S

PLTSDTM

Cherry



### Double Bullet "U" ► Workstation List \$7,448

Excludes seating and accessories

Overall	Dimensions

168"W x 71"D

			100 0	
MODEL #	QTY	DESCRIPTION	DIMENSIONS	LIST
PL133R	2	Bullet Desk with Corner Extention & Modesty Panel	71"W x 30/42"D	<del>\$1,133.00 ea.</del>
PL133LEG	2	Post Leg for PL133L/R Bu	llet Desk	<del>\$255.00 ca.</del>
PL196	2	Reversable Return Shell	42"W x 24"D x 29"H	<del>\$469.00 ea.</del>
PL166	2	Pedestal Box/Box/File with	Lock 22"D Open Top	<del>\$711.00 ca.</del>
PL208OH	4	Wall Mount Storage Unit	35.5"W x 15"D x 17"H	<del>\$499.00 ea.</del>
PL44LD	4	Laminate Door Kit for PL20	080H (2 Doors Per Kit)	<del>\$79.00 ea.</del>



### Bowfront "U" Workstation List \$4,604

Excludes seating and accessories

**Overall Dimensions** 112"W x 71"D

MODEL #	DESCRIPTION	DIMENSIONS	LIST
PL189	Bow Front Desk Shell Full Modesty Panel	71"W x 36/41"D	<del>\$973.00</del>
PL193	Bridge Shell	35"W x 24"D x 29"H	<del>\$289.00</del>
PL182R	Credenza Shell with L/R Extension	71"W x 24/36"D x 29"H	<del>\$829.00</del>
PL166	Pedestal Box/Box/File with Lock	22"D Open Top	<del>\$711.00</del>
PL1440H	71"W Open Hutch	71"W x 15"D x 36"H	<del>-\$873.00</del>
PL44SGD	Silver Frame Glass Door Kit for PL144OH (2 Doors Per Kit)		<del>\$369.00</del>
PL118VIS	69" Tackboard for PL144 Hutch	Visconti	<del>\$353.00</del>
EZ0036	21" Slide-Out Keyboard with Adju	ustable Mouse Tray	\$207.00





### ▲ Bowfront Desk with Wall Unit List \$9,485


Excludes seating and accessories

No pedestal under desk

Overall Dimensions for Wall Unit 106.5"W x 23.75"D

MODEL #	QTY	DESCRIPTION	DIMENSIONS	LIST
PL189	1	Bow Front Desk Shell Full Modesty Panel	71"W x 36/41"D	<del>\$973.00 ea.</del>
PL113	2	Storage Cabinets	35.5"W x 22"D	<del>\$748.00 ea.</del>
PL110	1	Surface Top	71"W x 24"D	<del>\$332.00 ea.</del>
PL113SGD	2	Silver Glazed Doors for PL113 (2 doors per set)		\$474.00 ea.
PL144OH	1	71"W Open Hutch	71"W x 15"D x 36"H	<del>\$873.00 ea.</del>
PL44SGD	2	Silver Frame Glass Door Kit for PL144OH (2 Doo	ors Per Kit)	<del>\$369.00 ea.</del>
PL118DGY	1	Tackboard for PL144OH Dark Grey		<del>\$291.00 ea.</del>
PL150	2	Personal Storage Unit	18"W x 24"D x 66"H	<del>\$1,423.00 ea.</del>
PL150/ 151SGD	2	Silver Glazed Doors	18"W x 66"H	<del>\$494.00 ea.</del>

Cherry



### "L" Reception Station with **Transaction Counter** List \$5,677 Excluding accessories

**Overall Dimensions** 84"W x 90"D x 42"H

MODEL #	QTY	DESCRIPTION	DIMENSIONS	LIST
PL175	1	Pedestal File/File with Lock 22"D Oper	п Тор	<del>\$700.00 ea.</del>
PL166	1	Pedestal Box/Box/File with Lock 22"D	Open Top	<del>\$711.00 e</del> a.
PL163	1	Corner Desk Shell	36"W x 36"D	<del>\$941.00 ea.</del>
PL145	2	Reversable Return Shell	48"W x 24"D x 29"H	\$515.00 ea.
PBTR48	1	48"W Rectangular Transaction Top 12		<del>\$259.00 ea.</del>
PBTR36	1	36"W Rectangular Transaction Top 12		<del>\$199.00 ea.</del>
PBP12	8	12" Post for Borders Black or Silver (8)	)	<del>\$99.00 ea.</del>
PB21248ACR	2	48" Acrylic Panel Black or Silver Frame	46"W x 12"H	<del>\$269.00 ea.</del>
PB21236ACR	2	36" Acrylic Panel Black or Silver Frame	36"W x 12"H	<del>\$189.00 ea.</del>
PB21224ACR	1	24" Acrylic Panel Black or Silver Frame	36"W x 12"H	<del>\$129.00 ea.</del>

### "L" Workstation with Full Pedestals List \$2,685

**Overall Dimensions** 71"W x 84"D



MODEL #	DESCRIPTION	DIMENSIONS	LIST
PL101	Desk Shell Full Modesty	71"W x 36"D x 29"H	<del>\$759.00</del>
PL145	Reversable Return Shell	48"W x 24"D x 29"H	<del>\$515.00</del>
PL166	Pedestal Box/Box/File with Loc	ck 22"D Open Top	<del>\$711.00</del>
PL175	FF Pedestal with Lock	16"W x 22"D	\$700.00



### "L" Workstation with Hutch List \$3,208

**Overall Dimensions** 71"W x 84"D



MODEL #	QTY	DESCRIPTION	DIMENSIONS	LIST
PL101	1	Desk Shell Full Modesty	71"W x 36"D x 29"H	<del>\$759.00 ca.</del>
PL145	1	Reversable Return Shell	48"Wx24"Dx29"H	<del>\$515.00 ca.</del>
PL107	1	Hanging Pedestal Box/File	<del>\$491.00 ea.</del>	
PL1440H	1	71"W Open Hutch	71"W x 15"D x 36"H	<del>\$873.00 ea.</del>
PL44LD		Laminate Door Kit for PL1	440H (2 Doors Per Kit)	<del>\$79.00 ea.</del>

Mahogany





### "L" Workstation with Hanging

### **Pedestals**

List \$2,245

**Overall Dimensions** 71"W x 78"D

/   VV X / C	טנ			
MODEL #	QTY	DESCRIPTION	DIMENSIONS	LIST
PL105	1	Desk Shell Full Modesty 71"Wx30"Dx29"H	71"W x 30"D x 29"H	<del>\$748.00</del>
PL145	1	Reversable Return Shell	48"W x 24"D x 29"H	<del>\$515.00</del>
PL107	2	Pedestal Box/File 3/4 Han	\$491.00 ea.	

### "U" Workstation with Bookcases List \$5,311

Excluding accessories **Overall Dimensions** 

95"W x 108"D

MODEL #	QTY	DESCRIPTION	DIMENSIONS	LIST
PL177R	1	Bow Front Desk Shell with L/R Extension	71"W x 30/36/42/48"D	<del>\$1,212.00</del>
PL143	1	Credenza Shell	71"W X 24"D x 29"H	\$609.00
PL170	1	Bridge Shell	35"W x 24"D	\$399.00
PL193	1	Pedestal Box/Box/Fi	le with Lock 22"D Open Top	<del>\$711.00</del>
PL144OH	1	71"W Open Hutch	71"W x 15"D x 36"H	\$873.00
PL160	1	Corner Bookcase	24"W x 24"D x 29"H	\$768.00
PL161	1	Corner Bookcase	15"W x 15"D x 29"H	\$558.00
PL118DGY	1	Tack Board	69"W	<del>\$291.00</del>





### Bowfront "U" **Workstation** List \$4,746

Excludes seating and accessories

**Overall Dimensions** 71"W x 108"D

MODEL #	DESCRIPTION	DIMENSIONS	LIST	*Optional
PL177R	Bow Front Desk Shell with L/R Extension	71"W x 30/36/42/48"D	<del>\$1,212.00</del>	Task Light PLEDBUDTL48
PL188	Bridge Shell	30"W x 24"D x 29"H	<del>\$279.00</del>	List <del>\$239</del>
PL182L	Credenza Shell with L/R Extension	71"W x 24"/36"D x 29"H	<del>\$829.00</del>	
PL166	Pedestal Box/Box/File with Lock 2	22"D Open Top	<del>\$711.00</del>	
PL144OH	71"W Open Hutch	71"W x 15"D x 36"H	<del>\$873.00</del>	
PL44SGD	Silver Frame Glass Door Kit for PL	1440H (2 Doors Per Kit)	<del>\$369.00</del>	
GBM1769	Magnetic Glass White Board	69"W x 17"H	<del>\$463.00</del>	
M	aho	oga	a	ny



## Quad "U" Workstation

Excludes seating and accessories

Overall Dimensions 216"W x 142"D

MODEL #	QTY	DESCRIPTION	DIMENSIONS	LIST	
PL178	4	Bow Front Desk Shell with L/R Extension	71"W x 30/42"D	<del>\$1,212.00 ea.</del>	
PL170	4	Bridge Shell	48"W x 24"D x 29"H	<del>\$399.00 ca.</del>	
PL147	2	Bullet Desk	66"W x 30"D	<del>\$598.00 ea.</del>	
PL131/147LEG	2	Bullet Desk PL131/147 Post Leg	<del>\$255.00 ea.</del>		
PL166	4	Pedestal Box/Box/File with Lock 22"D Ope	Pedestal Box/Box/File with Lock 22"D Open Top (2)		
PLT72MS	2	72" Stiffener Bars	<del>\$73.00 ea.</del>		
PLTFB	4	Flat Bracket		<del>\$19.00 ea.</del>	



					and the second s
	MODEL #	QTY	DESCRIPTION	DIMENSIONS	LIST
	PL182R	1	Credenza Shell w Corner Extension	71"W x 24/36"D	<del>\$829.00 ea.</del>
"L" Workstation	PL192	1	Reversable Return Shell	35"W x 24"D x 29"H	\$349.00 ea.
List <del>\$3,779</del>	PL166	1	Pedestal Box/Box/File with Lock 22"[	D Open Top	<del>\$711.00 ea.</del>
Excludes seating and	PL1440H	1	71"W Open Hutch	71"W x 15"D x 36"H	\$873.00 ea.
accessories	PL44RAILS	1	Sliding Door Track		\$166.00 ea.
<b>Overall Dimensions</b> 71"W x 71"D	PL44SLIDE	2	Sliding Silver Framed Glass Door Kit for PL144OH (2 Doors Per Kit)		<del>\$280.00 ea.</del>
	PL118DGY	1	Tackboard for PL144OH Dark Grey		<del>\$291.00 ea.</del>
lod	er		h W	alr	

## **GREENGUARD**®



### "L" Workstation with Hutch List \$3.300

**Overall Dimensions** 66"W x 65"D

MODEL #	DESCRIPTION	DIMENSIONS	LIST
PL102	Desk Shell Full Modesty	66"Wx30"Dx29"H	\$603.00
PL192	Reversable Return Shell	35"Wx24"Dx29"H	\$349.00
PL175	Pedestal File/File with Lock	22"D Open Top	\$700.00
PL166	Pedestal Box/Box/File with Lock 22"D Open Top		<del>\$711.00</del>
PL14OH	66"W Open Hutch	66"W x 15"D x 36"H	<del>\$858.00</del>
PL40LD	Laminate Door Kit for PL14	OH (2 Doors Per Kit)	<del>\$79.00</del>

WorkSimpli

### Bowfront "U" Workstation with Bookcases List \$6.799

Excludes seating and accessories

**Overall Dimensions** 95"W x 107"D

MODEL #	QTY	DESCRIPTION	DIMENSIONS	LIST
PL477R	1	Step Front Bow Front Desk with Modesty Panel	71"W x 30/42/48"D	<del>\$928.00 ea.</del>
PL143	1	Credenza Shell	71"W x 24"D x 71"W	<del>\$609.00 ea.</del>
PL46842	1	False Pedestal	15.75"W x 41.5"D x 28.5H	<del>\$523.00 ea.</del>
PL46830	1	False Pedestal	15.75"W x 29.5"D x 28.5"H	<del>\$449.00 ea.</del>
PL193	1	Bridge Shell	35"W x 24"D x 29"H	<del>\$289.00 ea.</del>
PL166	1	Pedestal Box/Box/File with	Lock 22"D Open Top	<del>\$711.00 ea.</del>
PL1440H	1	71"W Open Hutch	71"W x 15"D x 36"H	<del>\$873.00 ea.</del>
PL44SGD	2	Silver Frame Glass Door Kit (2 Doors Per Kit)	for PL144OH	<del>\$369.00 ea.</del>
PL118VIS	1	69" Tackboard for PL144 H	utch Visconti	<del>\$353.00 ea.</del>
PL160	1	Corner Bookcase	24"W x 24"D x 29"H	<del>\$768.00 ea.</del>
PL161	1	Corner Bookcase	15"W x 15"D x 29"H	\$558.00 ea.





### Bullet"L" Workstation with Storage Unit List \$7,708

Excludes seating and accessories

**Overall Dimensions** 125.5"W x 71"D

the second se	MODEL #	ΩTY	DESCRIPTION	DIMENSIONS	LIST
	PL133R	1	Left/Right Porkchop Panel	Bullet Desk with Modesty	<del>\$1,133.00 ea.</del>
	PL133LEG	1	Post Leg for PL133L Silver	/R Bullet Desk Nickel	<del>\$255.00 ea.</del>
	PL145	1	Reversable Return Shell	48"W x 24"D x 29"H	<del>\$515.00 ea.</del>
	PL1007	1	Mobile Box/File Laminate Pedestal	16"W x 22.5"D x 22.5H	<del>\$754.00 ea.</del>
	PL208OH	2	35.5"W Open Wall- mount Hutch	35.5"W x 15"D x 17"H	<del>\$499.00 ea.</del>
	PL44SGD	2	Silver Frame Glass D	oor Kit for PL144OH	<del>\$369.00 ea.</del>
	PL151	1	Storage Cabinet 3 Adj. Shelves and Locking Doors	36"W x 24"D x 66"H	<del>\$1,856.00 ea</del> .
	PL150/151SGD	2	Silver Frame Glass D	oor Kit	<del>\$494.00 ea.</del>
	GBM3648	1	Magnetic Glass Dry	Erase White Board	<del>\$471.00 ea.</del>
Modern V	W		alr	nut	13

### 13



### "U" Workstation with Storage Space List \$7,660

Excludes seating and accessories

Overall Dimensions 106.5"W x 113"D

MODEL #	DESCRIPTION	DIMENSIONS	LIST
PL189	Bow Front Desk Shell Full Modesty Panel	71"W x 36/41"D	<del>-\$973.00</del> -
PL170	Bridge Shell	48"W x 24"D x 29"H	<del>\$399.00</del>
PL143	Credenza Shell	71"W x 24"D x 29"H	<del>\$609.00</del>
PL166	Pedestal Box/Box/File with Lock 2	<del>-\$711.00</del> -	
PL1440H	71"W Open Hutch	71"W x 15"D x 36"H	<del>\$873.00</del>
PL112	2 Drawer Lateral File	35.5"W	<del>\$1,299.00</del>
PL44SGD	Silver Frame Glass Door Kit for PL	1440H (2 Doors Per Kit)	<del>\$369.00</del>
GBM1769	Magnetic Glass White Board	69"W x 17"H	<del>\$463.00</del>
PL152	Storage Cabinet	35.5"W x 22"D x 27.25"H	<del>\$1,125.00</del>
PL152SGD	Silver Glazed Doors		<del>\$839.00</del>



Excludes seating and accessories

**Overall Dimensions** 142"W x 78"D



MODEL #	QTY	DESCRIPTION	DIMENSIONS	LIST
PL169NTT	2	Reception Desk Shell without Transaction Top	71"W x 30/36"D x 42"H	<del>\$980.00 ca.</del>
PL169TT	2	Transaction Top for PL169NTT		<del>\$212.00 ea.</del>
PL169RISER	2	Brushed Aluminum Transaction Top Risers (7 per	<del>\$129.00 ea.</del>	
PL180	2	Reception Return Shell Fits L or R 1 Grommet	42"W x 24"D x 42"H	\$519.00 ea.
PL107	2	Pedestal Box/File 3/4 Hanging with Lock 22"D		<del>\$491.00 ea.</del>
PL1066	2	Storage Shelves	16"W x 22"D	<del>\$338.00 ea.</del>

<del>\$980.00 ea.</del>

\$212.00 ea.

\$129.00 ea.

\$1,125.00 ea. \$199.00 ea.

<del>\$229.00 ea.</del>



		MODEL #	QTY	DESCRIPTION		DIMENSIONS
	<b>Double Reception</b>	PL169NTT	2	Reception Desk She Transaction Top	ell without 7	1"W x 30/36"D x 42"H
	Workstation	PL169TT	2	Transaction Top for	PL169NTT	71'W x 19 3/8"D
	List <del>\$7,570</del>	PL169RISER	2	Optional Brushed M PL169TT	letal Risers for Tra	ansaction Top
	Excludes seating and accessories	PL152	4	Storage cabinet 2 a doors	ıdj locking	36"W x 22"D x 36"H
		PLT30R	1	30" Round Table To	p	
0		PLTLEGV417	1	V-Leg for Round To in Black or Silver	ps Available	17" High
		Pedestals for	workst	ations are optional.		
				MODEL #	DESCRIPTION	DIMENSION
£ .		i.		A. PL112/PL152/ PL152SGD	Lateral File/Stor Cabinet Unit	age 35.5"W x 22"E 66.25"H
-				B. PL112	Lateral File	35.5"W x 22"D x

D.

C.

	MODEL #	DESCRIPTION	DIMENSIONS	LIST
А.	PL112/PL152/ PL152SGD	Lateral File/Storage Cabinet Unit	35.5"W x 22"D x 66.25"H	\$3,263.00
В.	PL112	Lateral File	35.5"W x 22"D x 29"H	<del>\$1,299.00</del>
C.	PL152	Storage Cabinet	35.5"W x 22"D x 37.25"H	<del>\$1,125.00</del>
D.	PL113	Storage Cabinet	35.5"W x 22"D x 29"H	<del>\$748.00</del>



В.

Α.

### Reception Workstation List \$4,698

Excludes seating and accessories

**Overall Dimensions** 

0101411	Billionolo
71"W x	78"D

11 W X 10 D				
MODEL #	QTY	DESCRIPTION	DIMENSIONS	LIST
PL169NTT	1	Reception Desk Shell without Transaction Top	71"Wx 30/36"D x 42"H	<del>\$980.00 ea.</del>
PL169TT	1	Transaction Top for PL169NTT	71"W x 19 3/8"D	<del>\$212.00 ea.</del>
PL169RISER	1	Optional Brushed Metal Risers Transaction Top PL169TT	for	<del>\$129.00 ea.</del>
PL180	1	Reception Return Shell Fits L or R 1 Grommet	42"W x 24"D x 42"H	<del>\$519.00 ea.</del>
PL1007	2	Mobile Box/File Laminate Pedestal	16"W x 22.5"D	<del>\$754.00 ea.</del>
PLCUSH1623	2	Cushion for PL1007	16"Wx23"D"	<del>\$219.00 ea.</del>
PLT30R	1	30" Round Table Top		<del>\$199.00 ca.</del>
PLTRBBASE23	1	Brushed Steel Base	29" H	<del>\$551.00 ea.</del>
PLTRBPOST19	1	Post for Round Table Base Brushed	19"H	<del>\$162.00 ea.</del>



### Bow Top "U" **Workstation** List \$3,962 Excludes seating and

accessories **Overall Dimensions** 

66"W x 114"D

MODEL #	DESCRIPTION	DIMENSIONS	LIST
PL187	Bow Front Desk Shell Full Modesty Panel	66"W x 36/41"D	\$869.00
PL181R	Credenza Shell	66"W x 24/36"D	<del>\$799.00</del>
PL197	Bridge Shell	42"Wx24"D x 29"H	\$380.00
PL1400H	66"W Open Hutch	66"W x 15"D x 36"H	\$858.00
PL166	Pedestal Box/Box/File with Lock 22"D Open Te	qc	\$711.00
PL40LD	Laminate Door Kit for PL140OH (2 Doors Per H	<it)< td=""><td>\$79.00</td></it)<>	\$79.00
PL117DGY	Tackboard	64"W x 17"H	<del>\$266.00</del>

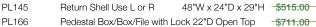
### "L" Workstation List \$1,985

**Overall Dimension** 71"W x 84"D

MODEL #

PL101

nensions			
DESCRIPTION	DIMENSIONS	LIST	
Desk Shell Full Modesty	71"W x 36"D x 29"H	\$759.00	
Datum Chall Llag Llag D		¢=4=00	



### "L" Workstation with **Full Pedestals and Hutch** List \$3,377

**Overall Dimensions** 

71"W x 84"D

MODEL #	QTY	DESCRIPTION	DIMENSIONS	LIST
PL182R	1	Credenza Shell	72"W x 24/36"D	<del>\$829.00 e</del> a.
PL145	1	Return Shell Use L or R	48"W x 24"D x 29"H	<del>\$515.00 e</del> a.
PL166	1	Pedestal Box/Box/File with Lock 22"D Open Top	48"W x 24"D x 29"H	<del>\$711.00 e</del> a.
PL1440H	1	71"W Open Hutch	71"W x 15"D x 36"H	<del>\$873.00 e</del> a.
PL44LD	2	Laminate Door Kit for PL144OH	l (2 Doors Per Kit)	<del>\$79.00 ea</del> .
PL118DGY	1	Dark Gray Tackboard	69"W x 17"H	<del>\$291.00 c</del> a.







### "L" Workstation with Wall Unit List \$5,748

Excludes seating and accessories

**Overall Dimensions** for Wall Unit 95"W x 84"D

MODEL #	DESCRIPTION	DIMENSIONS	LIST
PL182R	Credenza Shell	72"W x 24/36"D	\$829.00
PL197	Bridge Shell	42"W x 24"D x 29"H	<del>\$380.00</del>
PL166	Pedestal Box/Box/File with Lock 22"D Oper	п Тор	<del>\$711.00</del>
PL1440H	71"W Open Hutch	72"W x 15"D x 36"H	<del>\$873.00</del>
PL44LD	Laminate Door Kit for PL144OH 2 Doors Pe	er Kit	\$79.00
PL207	Combo Storage Unit	24"W x 23.5"D x 65"H	\$2,585.00
PL118DGY	Tackboard for PL144OH Dark Grey		<del>\$291.00</del>

### Bowfront "U" Unit with Hutch▶

List \$8,058 Excludes seating and accessories

Overall Dimensions for Wall Unit 119"W x 106.5"D

MODEL #	QTY	DESCRIPTION	DIMENSIONS	LIST
PL189	1	Bow Front Desk Shell Full Modesty Panel	71"W x 36/41"D	<del>\$973.00</del>
PL197	1	Bridge Shell	42"W x 24"D x 29"H	\$380.00
PL182R	1	Credenza Shell w Corner Extension	71"W x 24/36"D	<del>\$829.00</del>
PL166	1	Pedestal Box/Box/File with Lock 22"D	Open Top	<del>\$711.00</del>
PL1440H	1	71"W Open Hutch	71"W x 15"D x 36"H	<del>\$873.00</del>
PL112	1	Laminate Lateral File	35.5"W	<del>\$1,299.0</del> 0
PL152SGD	2	Silver Framed Glass Doors for PL152		<del>\$833.00</del>
PL44SGD	1	Silver Frame Glass Door Kit for PL1440	OH 2 Doors Per Kit	\$369.00
PL118DGY	1	Tackboard for PL144OH Dark Grey		<del>\$291.00</del>
PL152	1	Storage Cabinet	35.5"W	<del>\$1,125.00</del>



1,125.00



### **Dual Adjustable WorkStation** List \$10,680

Excludes seating and accessories

### Overall Dimensions for Wall Unit 142"W x 96"D

MODEL #	QTY	DESCRIPTION	DIMENSIONS	LIST
PL143	2	Credenza Shell	71"W x 24"D	<del>\$609.00 ea.</del>
PL114	2	Combo Lateral File	31"W x 22"D	<del>\$1,383.00 ea.</del>
PLT2472	2	Worksurface Table Top	72"W x 24"D x 1"H	<del>\$399.00 ca.</del>
PL1440H	2	71"W Open Hutch	71"W x 15"D x 36"H	<del>\$873.00 ea.</del>
PL44LD	2	Laminate Door Kit for PL1440H	H (2 Doors Per Kit)	<del>\$79.00 ea.</del>
WS323IB	2	3 Stage Electrical Height Adj.	Base for 48"-78"W Tops	<del>\$1,499.00 ea.</del>
GBM1769	2	Magnetic Glass White Board	69"W x 17"H	<del>\$463.00 ea.</del>





### **Reception Stations**

Now more versatile, these reception stations can have optional overlay, glass, rectangular or bow transaction tops.



Dark Gray



# Reversible Reception Overlay PL169DELTT List \$872

Three storage compartments; Finishes come in White and Dark Gray

**Overall Dimensions** 59"W x 12"D x 27.5" H

Note: Reception Desk Shell does not require Transaction Top. Additionally, when purchasing an Optional Transaction top, Metal Counter Risers are not required.



### Reception Desk Shell with Reversible Reception Overlay List \$3,082

**Overall Dimensions** 73.5"W x 72.5"D x 42.5"H



MODEL #	DESCRIPTION	DIMENSIONS	LIST
PL169DELTT	Reversable Reception Overlay	59"W x 12"D x 27.5" H	<del>\$872.00</del>
PL169NTT	Reception Desk Shell without Transaction Top	71"W x 30/36"D x 42"H	<del>\$980.00</del>
PL180	Reception Return Shell Fits L or R 1 Grommet	42"W x 24"D x 42"H	<del>\$519.00</del>
PL166	Pedestal Box/Box/File with Lock 22	"D Open Top	<del>\$711.00</del>



### Quad Workstations List \$9,924

Excludes seating and accessories

**Overall Dimensions** 142"W x 142"D x 41"H

MODEL #	QTY	DESCRIPTION	DIMENSIONS	LIST
PL169NTT	4	Reception Desk Shell without Transaction Top	71"W x 30/36"D x 42"H	<del>\$980.00 ea.</del>
PL180	4	Reception Return Shell Fits L or R 1 Grommet	42"W x 24"D x 42"H	<del>\$519.00 ea.</del>
PL107	8	Pedestal Box/File 3 with Lock 22"D	/4 Hanging	<del>\$491.00 ea.</del>



Desk Shell PL169NTT List \$980

**Overall Dimensions** 

71"W x 30/36"D x 42"H



Reception Desk Shell with Optional Transaction Top List \$2,303

Excludes seating and accessories

**Overall Dimensions** 71"W x 36"D x 43"H



PL169RISERBRU List <del>\$119 per set</del>

Brushed Aluminum Counter Risers (7 per set)



**Reversible Reception** 

Excludes Seating and Accessories

### PBTR71

MODEL #	QTY	DESCRIPTION	DIMENSIONS	LIST
PL169NTT	1	Reception Desk Shell without Transaction Top	71"W x 30/36"D x 42"H	<del>\$980.00 ea.</del>
PL169TT	1	Transaction Top for PL169NT	-	<del>\$212.00 ea.</del>
PL169RISER	1	Optional Brushed Metal Risers PL169TT	for Transaction Top	<del>\$129.00 ea.</del>
PL107	2	Pedestal Box/File 3/4 Hanging	with Lock 22"D	<del>\$491.00 ea.</del>

### WorkSimpli

### Desks:

Desk Shell	s		Bridges	LIST
PL104 PL121 PL103 PL102 PL101 PL105	48"W x 24"D 48"W x 30"D 60"W x 30"D 66"W x 30"D 71"W x 36"D 71"W x 36"D 71"W x 30"D	-\$509.00 -\$551.00 -\$557.00 -\$603.00 -\$759.00 -\$748.00	PL188 30"\ PL193 35"\ PL197 42"\	N x 24"D     \$229.00       N x 24"D     \$279.00       N x 24"D     \$289.00       N x 24"D     \$380.00       N x 24"D     \$380.00       N x 24"D     \$399.00
Rowfront F	Desk Shells		Returns – Revers	ible LIST
PL187 PL189 Bowfront E	66"W x 30/36"D 71"W x 36/41"D	LIST \$869.00 \$973.00	PL179 No Grommet 30"V PL192 35"V PL196 42"V PL145 48"V	N x 24"D         -\$319.00           N x 24"D x 29"H         -\$339.00           N x 24"D         -\$349.00           N x 24"D         -\$349.00           N x 24"D         -\$469.00           N x 24"D         -\$515.00           N x 20"D         -\$349.00
Corner Ext		LIST	PL146** 42"V	W X 20"D \$499.00
PL177L/R (Right Shown)	71"W x 30/36/42/48	3"D- <del>\$1,212.00-</del>	**Uses PL108 Pedestal	
			Bullet Desks and C	
Desk Shell Extension	with Corner	LIST	PL131 Bullet Top PL31FMP** Full modesty p PL147 Bullet Top	66"W x 30"D
PL178L/R <i>(Left Shown)</i>	71"W x 30/42"D	\$1,212.00	PL106 Q-Top PL4706FMP Full modesty p for PL106 & PL	72"W x 30/36"D \$582.00 panel \$276.00
Credenza S	Shells	LIST	**Must use PL133LEG who Legs are sold separately	en using Full Modesty Panel
PL129 PL111 PL143 PL142	60"W x 24"D 66"W x 24"D 71"W x 24"D 1/2 Leg/12"D	\$561.00 \$578.00 \$609.00 \$99.00	Bullet Desks with Corner Extension	LIST
(PL142 attache on larger applic	s to Credenza Shell for ex	tra support	PL133L/R 71"W x 30/42"D (Left Shown)	<del>\$1,133.00</del>
Credenzas	with		Legs for Bullet Des	sks list
Corner Ext PL181L/R PL182L/B	66"W x 24/36"D 71"W x 24/36"D	LIST	PL131/147LEGBLK Black PL131/147LEGSIL Silve	k <del>\$255.00</del>
(Left Shown)		<b>\$010.00</b>	Legs for PL133L/R with Corner Extens	
Corner Des	sk Shells		PL133LEGBLK Blac	
PL134 PL163** **Hutch not ava	42"W x 24"D 36"W x 24"D ailable for PL163	<del>-\$800.00</del> - <del>\$941.00</del>	*For use with Full Modesty PL131, PL106, and PL133	y Panels on a
			Handle Options	LIST
			PLPULLHLBLK* Black s on Che	standard \$39.00 erry, Mahogany, , and Aspen



**Keyboards** See Accessories page 160 for all keyboard options and pricing.



rianale epin	0110	LIGI
PLPULLHLBLK*	Black standard on Cherry, Mahogany,	\$39.00
PLPULLHLNI*	Maple, and Aspen Nickel standard on on Espresso, Modern Walnut, Newport Gray, and White	<del>\$39.00</del>
LPULLA	Angle drawer pulls available in Black and S	<del>\$39.00</del>
PLPULLCYL	Cylinder drawer pulls available in Black and S	<del>\$39.00</del> -
NSPULLRECTBL NSPULLRECTSI	Black Rectangular Pull Silver Rectangular Pull	<del>\$39.00</del> <del>\$39.00</del>
to the set of all a	the and fine in the an	

\*Optional on all other finishes.









Casegoods /	
<b>Classic Laminate Series</b>	

Storage:		Door Kits:	
Hutch with 2 Doors	LIST	Door Kits for PL208OH	
'L125 48"W x 15"D x 36"H	\$898.00	PL44LD2 Laminate Doors\$79.00PL44SGD2 Silver Framed\$369.00Glass Doors\$369.00	
Open Hutches	LIST	Cilver France Class Door Kito for	
PL141OH 60"W x 15"D x 36"H PL140OH 66"W x 15"D x 36"H	<del>\$858.00</del> <del>\$827.00</del>	Silver Frame Glass Door Kits for Open Hutches (set of 2 doors) LIST	
2L144OH 71"W x 15"D x 36"H	-\$873.00-	PL41SGD         for PL141OH         -\$359.00           PL40SGD         for PL140OH         -\$359.00           PL44SGD         for PL144OH         -\$369.00	N
Vall Mount Open Hutches	S LIST		
2L2044OH* 71"W x 15"D x 17"H 2L208OH* 35.5"W x 15"D x 17"H	-\$849.00 -\$499.00	Laminate Door Kits for Open Hutches (set of 2 doors) LIST	1
		PL41LD for PL1410H - <del>\$79.00</del> PL40LD for PL1400H - <del>\$79.00</del>	
Open Hutch	LIST	PL44LD* for PL144OH	0
2L153* 35.5"W x 14"D x 36"H	-\$599.00-	PLCABLOCK Lock kit for -\$50.00 hutch doors	
Divider for Open Hutch	LIST	Sliding Door Kits	_
lakes 4 shelves in center section of		for PL208OH         LIST           PL08BAILSSI         Sliding Door Track         \$91,00	
°L44CHD* °or PL144OH, PL1044OH, PL2044OI	- <del>\$141.00-</del> H	PL08RAILSSI Sliding Door Track <del>\$91.00</del> PL44SLIDESGD 2 Sliding Doors <del>\$269.00</del>	-
Open Hutch Organizer	LIST	Sliding Doors Kits for Open Hutches:	Contra I
2L122BLK 12"W x 12"D x 18.5"	'Н <del>\$307.00</del> 🚍	PL144OH, PL2044OH	-
		PL44RAILSSI Sliding Door Track <del>\$166.00</del> PL44SLIDESGD 2 sliding doors <del>\$280.00</del>	
Fackboards and d	ry erase	▼ I ED Task	
Fackboards and d marker boards:	ry erase	▼ LED Task See Accessories page 163 for full	
marker boards: <sup>T</sup> ackboard	-	·	
marker boards: Fackboard Specify Gray or Visconti (	VIS) LIST	See Accessories page 163 for full details and pricing.	
marker boards: <sup>T</sup> ackboard	-	See Accessories page 163 for full	
Tackboard Gpecify Gray or Visconti ( CL116DGY Fits PL125 CL115DGY Fits PL1410H CL117DGY Fits PL1400H	VIS) LIST - <del>\$249.00 -</del> - <del>\$249.00 -</del> - <del>\$266.00 -</del>	See Accessories page 163 for full details and pricing.	
Tackboard Gpecify Gray or Visconti ( L116DGY Fits PL125 L115DGY Fits PL1410H	VIS) LIST - <del>\$249.00 -</del> - <del>\$249.00 -</del>	See Accessories page 163 for full details and pricing.	
Tackboard         Fackboard         Specify Gray or Visconti (         PL116DGY       Fits PL125         PL115DGY       Fits PL1410H         PL117DGY       Fits PL1400H         PL118DGY       Fits PL1440H	VIS) LIST -\$249.00 -\$249.00 -\$266.00 -\$291.00 -\$297.00 -\$311.00	See Accessories page 163 for full details and pricing.	
Tackboard         Specify Gray or Visconti (         L116DGY       Fits PL125         L115DGY       Fits PL1410H         L117DGY       Fits PL1400H         L118DGY       Fits PL1440H         L116VIS       Fits PL125         L115VIS       Fits PL1400H         L117VIS       Fits PL1400H	VIS) LIST -\$249.00 -\$249.00 -\$266.00 -\$291.00 -\$297.00 -\$297.00 -\$311.00 -\$328.00 Dark Gray Fabric	See Accessories page 163 for full details and pricing.	
Tackboard         Specify Gray or Visconti (         L116DGY       Fits PL125         L115DGY       Fits PL1410H         L117DGY       Fits PL140H         L118DGY       Fits PL140H         L116VIS       Fits PL1420H         L116VIS       Fits PL140H         L116VIS       Fits PL140H         L115VIS       Fits PL140H         L115VIS       Fits PL140H         L115VIS       Fits PL140H         L115VIS       Fits PL140H         L118VIS       Fits PL440H         L118VIS       Fits PL440H	VIS) LIST -\$249.00 -\$249.00 -\$266.00 -\$291.00 -\$297.00 -\$311.00 -\$328.00 -\$353.00 S White -\$463.00	See Accessories page 163 for full details and pricing.	<i>15.</i>
Tackboard         Specify Gray or Visconti (         PL116DGY       Fits PL125         PL115DGY       Fits PL1410H         PL117DGY       Fits PL1400H         PL118DGY       Fits PL1400H         PL116VIS       Fits PL140H         PL116VIS       Fits PL140H         PL117VIS       Fits PL140H         PL118VIS       Fits PL140H         PL18VIS       PL18VIS         PL18VIS       PL18VIS         PL18VIS       PL18VIS         PL19VIS       PL19VIS </td <td>VIS) LIST - \$249.00 - \$249.00 - \$291.00 - \$291.00 - \$297.00 - \$311.00 - \$328.00 - \$328.00 - \$353.00 s White - \$463.00 er Boards s White - \$471.00</td> <td>See Accessories page 163 for full details and pricing. PLEDBUDTL24 / PLEDBUDTL48 PLEDDIMTL24MAGBLK / PLEDDIMTL36MAGBLK Available Classic Finishes: *Not available on all item</td> <td></td>	VIS) LIST - \$249.00 - \$249.00 - \$291.00 - \$291.00 - \$297.00 - \$311.00 - \$328.00 - \$328.00 - \$353.00 s White - \$463.00 er Boards s White - \$471.00	See Accessories page 163 for full details and pricing. PLEDBUDTL24 / PLEDBUDTL48 PLEDDIMTL24MAGBLK / PLEDDIMTL36MAGBLK Available Classic Finishes: *Not available on all item	
Tackboard         Fackboard         Specify Gray or Visconti (         L116DGY       Fits PL125         L115DGY       Fits PL1410H         L117DGY       Fits PL1400H         L118DGY       Fits PL140H         L118DGY       Fits PL1425         L118US       Fits PL140H         L116VIS       Fits PL1425         L115VIS       Fits PL140H         L117VIS       Fits PL140H         L118VIS       Fits PL140H         L118VIS       Fits PL140H         L118VIS       Fits PL140H         BM1769WHT       Magnetic Glass         Dry Erase Make       69'W x 17''H         GBM3648WHT       Magnetic Glass	VIS) LIST -\$249.00 -\$249.00 -\$291.00 -\$291.00 -\$297.00 -\$311.00 -\$328.00 -\$328.00 -\$353.00 s White -\$463.00 er Boards s White -\$471.00	See Accessories page 163 for full details and pricing. PLEDBUDTL24 / PLEDBUDTL48 PLEDDIMTL24MAGBLK / PLEDDIMTL36MAGBLK	
Tackboard         Specify Gray or Visconti (         PL116DGY       Fits PL125         PL115DGY       Fits PL1410H         PL117DGY       Fits PL1400H         PL118DGY       Fits PL1400H         PL116VIS       Fits PL140H         PL116VIS       Fits PL140H         PL117VIS       Fits PL140H         PL118VIS       Fits PL140H         PL18VIS       PL18VIS         PL18VIS       PL18VIS         PL18VIS       PL18VIS         PL19VIS       PL19VIS </td <td>VIS) LIST -\$249.00 -\$249.00 -\$266.00 -\$291.00 -\$297.00 -\$297.00 -\$311.00 -\$328.00 -\$353.00 S White -\$463.00 er Boards S White -\$471.00 er Boards</td> <td>See Accessories page 163 for full details and pricing. PLEDBUDTL24 / PLEDBUDTL48 PLEDDIMTL24MAGBLK / PLEDDIMTL36MAGBLK Available Classic Finishes: *Not available on all item Newport Gray Espresso Cherry Mahog</td> <td></td>	VIS) LIST -\$249.00 -\$249.00 -\$266.00 -\$291.00 -\$297.00 -\$297.00 -\$311.00 -\$328.00 -\$353.00 S White -\$463.00 er Boards S White -\$471.00 er Boards	See Accessories page 163 for full details and pricing. PLEDBUDTL24 / PLEDBUDTL48 PLEDDIMTL24MAGBLK / PLEDDIMTL36MAGBLK Available Classic Finishes: *Not available on all item Newport Gray Espresso Cherry Mahog	
Tackboard         Specify Gray or Visconti (         PL116DGY       Fits PL125         PL115DGY       Fits PL1410H         PL117DGY       Fits PL1400H         PL118DGY       Fits PL1400H         PL116VIS       Fits PL140H         PL116VIS       Fits PL140H         PL117VIS       Fits PL140H         PL118VIS       Fits PL140H         PL18VIS       PL18VIS         PL18VIS       PL18VIS         PL18VIS       PL18VIS         PL19VIS       PL19VIS </td <td>VIS) LIST -\$249.00 -\$249.00 -\$266.00 -\$291.00 -\$297.00 -\$297.00 -\$311.00 -\$328.00 -\$353.00 S White -\$463.00 er Boards S White -\$471.00 er Boards</td> <td>See Accessories page 163 for full details and pricing. PLEDBUDTL24 / PLEDBUDTL48 PLEDDIMTL24MAGBLK / PLEDDIMTL36MAGBLK Available Classic Finishes: *Not available on all item Newport</td> <td></td>	VIS) LIST -\$249.00 -\$249.00 -\$266.00 -\$291.00 -\$297.00 -\$297.00 -\$311.00 -\$328.00 -\$353.00 S White -\$463.00 er Boards S White -\$471.00 er Boards	See Accessories page 163 for full details and pricing. PLEDBUDTL24 / PLEDBUDTL48 PLEDDIMTL24MAGBLK / PLEDDIMTL36MAGBLK Available Classic Finishes: *Not available on all item Newport	



Pedestals:	0	Due
BBF Pedestal with Lock		Dra th R
PL166* 16"W x 22"D x 28.5"H	\$711.00- PL1	12*
File/File Dedectale	PL1	10*
File/File Pedestals with Lock	LIST	
PL175* 16"W x 22"D x 28.5"H	\$700.00-	
		Drav
	LIST PL18	83
PL66T* 16"W x 22"D x 1"H{ Top Panel for PL166 & PL175 for Freestanding Use	\$99.00	Dra
	$\overline{}$	
Storage for PL166 and PL175	LIST	04
PL1066* 16"W x 22"D x 11.5"H - Open Front Bookcase with (1) Adjustable Shelf		mbo mov
Hanging Dedestale 2/4	PL1	14*
8 8	LIST \$491.00	
	\$4 <del>91.00</del>	
** For 20"D Returns Only		obile ckin
Mobile Pedestals with Locks	LIST PL20	04
PL148 Box/Box/File 16"W x 22"D x 28.5"H		
	-	rsor
* Casters do not lock		
Bookcases:	_	sonal
Bookcases	LIST	
	\$385.00 Sto	orag
	\$508.00 PL1	
PL156SHELF* Extra Shelf	\$93.00 PL18	52*
	PL1	
Optional Door Kit for		
PL154, PL155, and PL156	LIST	
PLBCDK* Set of 2 doors 32"W x 28"H - with lock	Gla	umir ass
Corner Bookcases	PL1	13SG 52SG 50/15
PL160 32"W x 23.5"D x 30"H = 5		der (2
PL161 15"W x 15"D x 36"H - <i>PL161 can stack on top of the PL160</i>	\$558.00 F	
		own ri
Wardrobe Storage Unit	LICT	nbine 66 co
	Distance in the second s	000

	ver Lateral File emovable Top	LIST	_
12*	35.5"W x 22"D x 29"H Letter or Legal Filing	<del>\$1,299.00</del>	
10*	71" Top that creates a single surface for the top of two 35.5"W Storage cabinets or Lateral Files	<del>\$332.00 —</del>	
Drav	ver Lateral File	LIST	
83	36"W x 22"D x 42"H	<del>\$2,893.00</del>	
Drav	ver Lateral File	LIST	B INCOME.
84	36"W x 22"D x 54"H	<del>\$3,544.00</del>	
	Lateral File with able Top	LIST	
14*	31"W x 22"D x 29"H Box/Box/File/Lateral	<del>\$1,383.00</del>	
obile ckin	Storage Cabinet,	LIST	
204	24'W x 24"D x 29"H 1 Adjustable Shelf	<del>\$588.00</del>	
rson	al Unit	LIST	
50	23.75"W x 17.75"D x 65.5"H	<del>1,423.00</del>	
sonal (	Unit with reversible door		
orag	e Cabinets	LIST	
13* 52* 51 72	35.5"W x 22"D x 29"H 35.5"W x 22"D x 37.25"H 35.5"W x 22"D x 65.5"H 35.5"W x 22"D x 65.5"H	\$748.00 \$1,125.00 \$1,856.00 \$1,849.00	0
	_		

# SGD 2 Doors for PL113 \$474.00 SGD 2 Doors for PL152 \$839.00 151SGD 1 Door for PL150 \$494.00 ea.

\*Order (2) Doors for PL151

(Shown right) Combined Units: PL166 combined with PL1066 storage unit. See pedestals and storage for more information.



\*Items available in white

Newport Gray, Aspen and White.

24"D x 24"W x 66"H

\*Only stocked in Espresso, Modern Walnut,

<del>\$2,585.00</del>

22

PL207\*





Step Front S				Miscella		
Bowfront Top wit Laminate Modes		LICT		Buffet Cred		LIST
	1"W x 36"/41"D	LIST \$746.00		PL172* PL110**	35.5"W X 22"l 71"W x 22"D	D 38"H <del>\$1,849.00</del> <del>\$332.00</del>
	W X 30 741 D	\$740.00		**Creates a singl	e surface for the to	ops of two 35.5"W cab
Desk Tops with Laminate Modes	tv Panel	LIST		Core Kit-L	ock Kit	LIST
	"W x 36"D	\$613.00		PLCOREKIT	Lock Core & ł (no housing) (use if unit is k	
Step Front Series	5:			PLLOCKKIT*	for a pedestal	
False Pedestals		LIST	Contract of the local division of the local		(use if unit is u	,
PL46836 15.75"W x 36 (use with PL4)	.5"D x 28.5"H )1 and PL489)	\$463.00	100	PLMASTERKEY	Opens All Loc (use if unit is lo	
(000 mart 2 )				*Available in Blac	ck or Silver.	
Acrylic Modesty	Panel	LIST		Optional Pu	Ills	LIST
PL71SGM 40	)"W X 28"H	<del>\$790.00</del>		PLPULLHLBLK	Large Black P	
Fits on PL489, and PL40	1. Replaces supplie	d		PLPULLHLNI PLPULLABLK	Large Silver P Black Angled	
laminate panel.				PLPULLASIL	Silver Angled	
				PLPULLCYLBLK	Black Cylinder	
*Step Front Series availab	ole in Espresso, New	port Gray,		PLPULLCYLSIL WSPULLRECTIBL	Silver Cylinder	<sup>r</sup> Pull <del>\$39.00 ea.</del> gular Pull <del>\$39.00 ea.</del>
Aspen, and Modern Wal *All Step Front desks requ		forsupport		WSPULLRECTISI		gular Pull <del>\$39.00 ea.</del>
						~ ~
Decontion				Contraction of		
Reception:				The own		20
Reception Desk						
PL169NTT*	71"W x 30"D x 41"H	<del>-\$980.00</del>		Black – standard on Aspen, Cherry,	Nickel – standard on Espresso,	Rectangular Drawer Pull available in
Transaction Tops		LIST		Mahogany, and Maple. Optional on	Modern Walnut, Newport Gray and	Black and Silver
	71"W x 19"D	\$212.00	and the second s	all other finishes.	White. Optional on	WSPULLRECTBL WSPULLRECTSI
PBTR71* Rectangular		\$329.00		PLPULLHLBLK		List \$39
Use with or without rise	ſS	-		-List \$39-	PLPULLHLNI List \$39	
Transaction Top I	Risers	LIST		10	10	
PL169RISERBRU 1'	Н	<del>\$129.00</del>	100			
Brushed aluminum cour	ter riser (7 per set)		June	all.	1	
Glass Transaction	n Top			Sec. of	Sec. 12	
with Risers Inclue		LIST		Angle Drawer Pull	Cylinder Drawer Pull	
PL169TTGLASS/WHT 7		\$779.00	/	available in Black and Silver	available in Black and Silver	
Reception Return	Shell—	-		PLPULLABLK		
Reversible		LIST	ALL AND	PLPULLASIL	PLPULLCYLSIL	
	2"W x 24"D x 41"H	\$519.00				
				Square Meta	al Grommets	LIST

Casegoods / Classic Laminate Series

### Optional

PLSQGMBLK Black PLSQGMSIL Brushed Metal LIST <del>\$39.00 ea.</del> \$39.00 ea.

### **Plastic Round Grommets**

PLGROMMETBLK Black PLGROMMETSIL Silver



### LIST \$19.00 ea.

\$19.00 ea.

\*Items available in white

PL169DELTT\*

Reversible Reception Overlay LIST

Contains three storage compartments. Available in Dark Gray and White only.

59"W x 12"D x 27.5"H **\$872.00** 





### The Contemporary Collection by Rudnick is high quality furniture perfect

for any office setting. Rudnick is a Brazilian based manufacturer that offers beautiful high quality office furniture. All our products are beautifully created and provide maximum durability. The catalyzed varnish with UV cure provides the ultimate finish that assures color retention, clarity and chemical resistance.

### Veneer Filing and Pedestals

Our filing and pedestal options have cored locks, are randomly keyed, and gang lock all the drawers in the pedestal.

	MODEL #	DESCRIPTION	DIMENSIONS	LIST
L.	SOALP82	File/File	15"W x 22"D x 27.75" H	<del>\$1,039.00</del>
M.	SOALP83	Box/Box/File	15"W x 22"D x 27.75" H	<del>\$1,089.00</del>
N.	SOALP76	Box/File	15"W x 18"D x 20"H	<del>\$749.00</del>
О.	SOALP31	Credenza Lateral	36"W x 19"D x 27.75"H	\$2,049.00
P.	<b>SO</b> POLEPULL	9" Pole Pull		\$47.00
Q.	<b>SO</b> PULLBLK	Black Pull		\$42.00
R.	<b>SO</b> PULLNKL	Nickle Pull		\$42.00



### Veneer Desks, Returns & Bridges

A variety of desk models allows

Diamond Reeded Edge Profile.

you to express your own personal style.

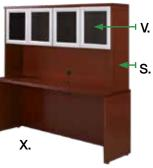
Available in Royal Mahogany with a

В.

	MODEL #	DESCRIPTION	DIMENSIONS	LIST
Α.	SOALP49	Bullet Desk with Wooden Leg and Full Modesty	72"W x 36"D x 29"H	<del>\$1,749.00</del>
В.	SOALP89	Bow Front Desk	72"W x 36/42"D x 29"H	1- <b>\$1,749.00</b> -
C.	SOALP01	Rectangular Desk	72"W x 36"D x 29"H	<del>\$1,589.00</del>
D.	SOALP104	Rectangular Desk	66"W x 30"D x 29"H	<del>\$1,329.00</del>
E.	SOALP105	Rectangular Desk	60"W x 30"D x 29"H	<del>\$1,249.00</del>
F.	SOALP45	Reversible Returns	48"W x 24"D x 29"H	<del>\$829.00</del>
G.	SOALP40	Reversible Returns	42"W x 24"D x 29"H	<del>\$759.00</del>
Н.	SOALP37	Bridges with Grommet	48"W x 24"D x 29"H	\$659.00
Ι.	SOALP38	Bridges with Grommet	42"W x 20"D x 29"H	<del>\$569.00</del>
J.	SOALP14	Keyboard Tray	27.5"W x 12"D	<del>\$299.00</del>
K.	SOALP15	Center Drawer	18.5"D x 24"W x 2"H	<del>\$299.00</del>

### Veneer Hutches & Credenzas

We have two hutch options to fit your needs: wooden doors and Frames painted with aluminum finish.



				-
	MODEL #	DESCRIPTION	DIMENSIONS	LIST
S.	SOALP44	4 Door Open Hutch	70"W x 14"D x 39"H	<del>\$1,369.00</del>
T.	SOALP66	66" Hutch with Wood Doors Only	66"W x 14"D x 39"H	<del>\$1,579.00</del>
U.	SOUNI04W	Wood Door for ALP44	(Set of 2)	<del>\$199.00</del>
V.	SOUNI04AG	Smoked Glass Door with Aluminum Frames for ALP44 (Set of 2)		<del>\$469.00</del>
W.	SOALP98	68"W Tack Board for A	LP44 Hutch	<del>\$399.00</del>
Х.	SOALP609	Credenza Shell	72"W x 24"D x 29"H	<del>\$1,249.00</del>
Υ.	SOALP36	Credenza Shell	66"W x 24"D x 29"H	<del>\$999.00</del>

SO) Additional special order items available, call for more information.

24





### Rudnick

### Veneer Reception Desk Shell with Transaction Top

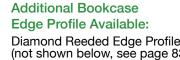
The Rudnick Reception Desks surfaces are full filled to insure beauty and maximum durability. Catalyzed varnish with UV cure provides the ultimate finish that assures color retention, clarity and chemical resistance.

	MODEL #	DESCRIPTION	DIMENSIONS	LIST
Α.	SOALP17	Reception Unit Desk	72"W x 30"D x 43"H	<del>\$2,249.00</del>
В.	SOALP17R	Reception Return Non-Handed	46"W x 20"D	<del>\$1,039.00</del>
C.	SOALP16WT	Wood Transaction Top	70"W x 20"D	<del>\$349.00</del>
D.	SOALP16GT	Glass Transaction Top	70"W x 20"D	<del>\$1,599.00</del>
E.	SOALP77R	Return Pedestal	18" File/File	<del>\$824.00</del>

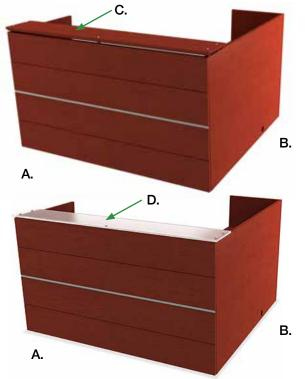
Additional special order items available, call for more information.



H.



H.



**Diamond Reeded Edge Profile** (not shown below, see page 83)



Royal Maho	ogany.	-	
		F.	
MODEL #	DESCRIPTION	DIMENSIONS	LIST
<b>SO</b> SQ3048	Bookcase (2 Adjustable Shelves)	36"W x 48"H	<del>\$778.00</del>
<b>SO</b> SQ3072	Bookcase (4 Adjustable Shelves)	36"W x 72"H	<del>\$1,076.00</del>
<b>SO</b> SQ3084	Bookcase (5 Adjustable Shelves)	36"W x 84"H	\$1,260.00
SOSQ36DK	Door Kit	30"H	\$369.00

SOSQ36DK Door Kit 30"H 36"W Trim Kit (for SOSQ3072 and **SO**TRIMKIT SOSQ3084 ONLY)

Veneer Square Edge

All bookcases have adjustable pin

trim kits. Available in Cherry and

Bookcases

F.

G.

Η.

1.

J.

<del>\$199.00</del>



### WAVEWORKS

With the design flexibility to accommodate private offices, open plan workstations, reception areas, conference spaces, and other work zones. WaveWorks offers components that support everyday work styles.



All items on this page is available by special order, please call for details.



(so)

### NATIONAL

ETC. BY NATIONAL

Need inspo? You've come to the

home wonderland is cozy nook, command center, or an outdoor

oasis, Etc. is there for you. Dream


big. We've got you covered.

right place. Whether your work from

### NAVIYD

Etc.

The Naviyd collection of adjustable height desks allows you to tailor your space to your specific needs. With a variety of leg styles and worksurface options, it's easy to create a workstation that matches your personal style and ergonomic needs. By simply maneuvering between sitting and standing, you'll benefit from increased concentration and reduced stress.







### KARID

Extreme comfort and luxury. This executive seating line provides a luxurious option for conference or private office applications. Available in mid or high back models, Karid features an ultra-plush seat foam that exceeds expectations and provides supreme comfort. The curved back profile and horizontal channel stitch not only create a lovely aesthetic, but this combination of shape and billows delivers an uncompromising level of support.



### Modular Desking System

The Hirsh modular desk line offers a professional solution for the changing needs of business, government and education offices. Arriving as fully assembled modular sections, full desks can be configured in various ways to match office space or to accommodate particular job needs. The desks combine heavy-duty steel construction and 1.125" laminate tops with the added comfort of radiused profile edgebanding, full height end panels and 3/4-length modesty panels for greater sense of privacy.



28





### **Double Pedestal Desk**



SO24992 Black/Walnut SO24993 Charcoal/Mahogany List \$2,159

**Right Hand Single Pedestal Desk** 

**Overall Dimensions** 60"W x 30" D



List \$2,449 Overall Dimensions 72"W x 36"D

SO24998Black/WalnutSO24999Charcoal/MahoganyList \$1,769

**Overall Dimensions** 48"W x 30" D

### **Double Pedestal Credenza**



SO25010 Black/Walnut SO25011 Charcoal/Mahogany List \$2,079

**Overall Dimensions** 60"W x 24"D

### Left Hand Single Pedestal Return



SO25006 Black/Walnut SO25007 Charcoal/Mahogany List \$1,509

**Overall Dimensions** 48"W x 24" D

	$\triangleleft$

SO24996 Black/Walnut SO24997 Charcoal/Mahogany List \$1,979

**Overall Dimensions** 66"W x 30"D



SO25008 Black/Walnut SO25009 Charcoal/Mahogany List \$2,089 Overall Dimensions

72"W x 24"D

### Right Hand Single Pedestal Return



SO25004 Black/Walnut SO25005 Charcoal/Mahogany List \$1,509

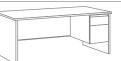
**Overall Dimensions** 48"W x 24"D

Left Hand Single Pedestal Desk



SO25003 Charcoal/Mahogany List \$1,979

**Overall Dimensions** 66"W x 30" D



SO24994 Black/Walnut SO24995 Charcoal/Mahogany List \$2,159

**Overall Dimensions** 72"W x 36"D

SO25014 Black/Walnut

**Overall Dimensions** 

**SO**25015

List \$1.859

72"W x 24" D

Black/Walnut

Charcoal/Mahogany

Bridge

**SO**20557

**SO**20558

48"W x 24"D

**Overall Dimensions** 

List \$719

### Left Hand or Right Hand Single Pedestal Credenzas



**Door Kits** 

**SO**20569

**SO**20570

List \$409

**SO**20567

**SO**20568

List \$699 SO20565

**SO**20566

List \$719

Charcoal/Mahogany

SO25000 Black/Walnut SO25001 Charcoal/Mahogany

**Overall Dimensions** 

List \$2,169

72"W x 36"D

SO25012 Black/Walnut SO25013 Charcoal/Mahogany List \$1,859

**Overall Dimensions** 72"W x 24"D

Stack-On-Hutch

5020563 48" Black/Walnut 5020564 48" Charcoal/Mahogany List \$879-

29

**SO**20561 60" Black/Walnut **SO**20562 60" Charcoal/Mahogany List \$1,019

**SO**20559 72" Black/Walnut **SO**20560 72" Charcoal/Mahogany List \$1,109

48" Black/Walnut

60" Black/Walnut

72" Black/Walnut

48" Charcoal/Mahogany

60" Charcoal/Mahogany

72" Charcoal/Mahogany



### HL10000 Pedestal Desks

The Hirsh pedestal desk line features a classic pedestal look ideal for business, government and education applications. Our pedestal desks are constructed of high-quality steel for long-lasting durability. Available in a variety of color combinations, they feature laminate wood surfaces that resist scratches, stains and water damage.



### A. 24 x 45 Single Pedestal Desk

MODEL #	DESCRIPTION	DIMENSIONS	LIST
<b>SO</b> 22199	Putty / Oak	45.5"W x 24"D x 29.5"H	<del>\$1,299.00</del>
<b>SO</b> 22200	Black / Walnut	45.5"W x 24"D x 29.5"H	<del>\$1,299.00</del>
<b>SO</b> 22201	Charcoal / Mahogany	45.5"W x 24"D x 29.5"H	<del>\$1,299.00</del>

### B. 30 x 48 Single Pedestal Desk

MODEL #	DESCRIPTION	DIMENSIONS	LIST
<b>SO</b> 19897	Putty / Oak	48" W x 30"D x 29.5" H	<del>\$1,349.00</del>
<b>SO</b> 19898	Black / Walnut	48" W x 30"D x 29.5" H	<del>\$1,349.00</del>
<b>SO</b> 19899	Charcoal / Mahogany	48" W x 30"D x 29.5" H	<del>\$1,349.00</del>

### C. Double Pedestal Desk

MODEL #	DESCRIPTION	DIMENSIONS	LIST
<b>SO</b> 19912	Putty / Oak	60" W x 30"D x 29.5" H	<del>\$1,619.00</del>
<b>SO</b> 19913	Black / Walnut	60" W x 30"D x 29.5" H	<del>\$1,619.00</del>
<b>SO</b> 19914	Charcoal / Mahogany	60" W x 30"D x 29.5" H	<del>\$1,619.00</del>
* <b>SO</b> 19915	Gray / Gray Nebula	60" W x 30"D x 29.5" H	<del>\$1,619.00</del>


### D. Right Hand Single Pedestal Desk (not shown)

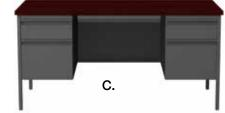
MODEL #	DESCRIPTION	DIMENSIONS	LIST
<b>SO</b> 19900	Putty / Oak	66" W x 30"D x 29.5" H	<del>\$1,569.00</del>
<b>SO</b> 19901	Black / Walnut	66" W x 30"D x 29.5" H	<del>\$1,569.00</del>
<b>SO</b> 19902	Charcoal / Mahogany	66" W x 30"D x 29.5" H	<del>\$1,569.00</del>

### F. Left Hand Single Pedestal Desk (not shown)

MODEL #	DESCRIPTION	DIMENSIONS	LIST	Μ
<b>SO</b> 19903	Putty / Oak	66" W x 30"D x 29.5" H	<del>\$1,856.00</del>	S
<b>SO</b> 19904	Black / Walnut	66" W x 30"D x 29.5" H	<del>\$1,856.00</del>	S
<b>SO</b> 19905	Charcoal / Mahogany	66" W x 30"D x 29.5" H	<del>\$1,856.00</del>	S







### E. Left Return (not shown)

MODEL #	DESCRIPTION	DIMENSIONS	LIST	
<b>SO</b> 19909	Putty / Oak	42" W x 24"D x 29.5" H	\$1,199,00	
	Black / Walnut	42" W x 24"D x 29.5" H		
			. ,	
SO19911	Charcoal /	42" W x 24"D x 29.5" H	<del>\$1,199.00</del>	
Mahogany				
To be used with 19900, 19901, and 19902				

To be used with 19900, 19901, and 19902.

### G. Right Return (not shown)

	MODEL #	DESCRIPTION	DIMENSIONS	LIST
56.00	<b>SO</b> 19906	Putty / Oak	42" W x 24"D x 29.5" H	<del>\$1,119.00</del>
<del>56.00</del>	<b>SO</b> 19907	Black / Walnut	42" W x 24"D x 29.5" H	<del>\$1,119.00</del>
<del>56.00</del>	<b>SO</b> 19908	Charcoal / Mahogany	42" W x 24"D x 29.5" H	<del>\$1,119.00</del>

### To be used with 19903, 19904, and 19905

\*Gray/Gray Nebula is only available for the SO19915 (60"W x 30"D) Double Pedestal Desk



FINISHES:

Hirsh ndustries



### HL 10000 Teacher's Desks

The Hirsh teacher's desk is designed for the modern classroom with both mobile and non-mobile options, and durable T-Mold laminate worksurfaces.



### A. 30 x 48 Single Pedestal Teacher's Desk (not shown)

MODEL #	DESCRIPTION	DIMENSIONS	LIST
<b>SO</b> 22652	Black / Walnut	48"W x 30"D x 29.5"H	<del>\$1,479.00</del>
<b>SO</b> 22653	Platinum / White	48"W x 30"D x 29.5"H	<del>\$1,479.00</del>

### B. 30 x 60 Double Pedestal Teacher's Desk

MODEL # DESCRIPTION **SO**22654 Black / Walnut SO22655 Platinum / White DIMENSIONS LIST 60"W x 30"D x 29.5"H \$1,799.00 60"W x 30"D x 29.5"H \$1,799.00



### C. 30 x 48 Single Pedestal Mobile Teacher's Desk

MODEL #	DESCRIPTION	DIMENSIONS
<b>SO</b> 22656	Black / Walnut	48"W x 30"D x 3
<b>SO</b> 22657	Platinum / White	48"W x 30"D x 3

48"W x 30"D x 29.5"H	<del>\$1,539.00</del>
48"W x 30"D x 29.5"H	<del>\$1,539.00</del>


LIST

### D. 30 x 60 Single Pedestal Mobile Teacher's Desk (not shown)

MODEL #	DESCRIPTION	DIMENSIONS	LIST
<b>SO</b> 22658	Black / Walnut	60"W x 30"D x 29.5"H	<del>\$1,819.00</del>
<b>SO</b> 22659	Platinum / White	60"W x 30"D x 29.5"H	<del>\$1,819.00</del>

### Modern Teacher's Desks

A modern and professional desk solution ideal for the education market. T-mold edge creates rounded corners to avoid sharp edges. T-leg creates a modern design and features locking casters.



### A. T-Mold Worksurface

MODEL #	DESCRIPTION	DIMENSIONS	LIST	MOE
<b>SO</b> 24072	Weathered Charcoal	62.5"W x 26.5"D	\$509.00	SO2
<b>SO</b> 24071	White	62.5"W x 26.5"D	<del>\$509.00</del>	

### C. Worksurface Supporting Pedestal

	MODEL #	DESCRIPTION	DIMENSIONS	LIST
.00-	<b>SO</b> 24070	Arctic Silver	18"W x 26"D x 30.25"H	<del>\$649.00</del>

### **B. T-Leg with Locking Casters**

**D. Modesty Panel with Holders** MODEL # DESCRIPTION DIMENSIONS LIST MODEL # DESCRIPTION DIMENSIONS LIST SO24073 Arctic Silver 25.25"W x 30"H SO23711 Frosted Acrylic 36"W x 17.5"H \$559.00 <del>\$279.00</del>

(so)

### **FEATURES:**

- 3 mil PVC Tough Edge on all exposed edges
- Choice of laminate finishes
- Top quality Steel Ball Bearing Drawer Slides
- Flared drawer pulls for an enhanced look
- Core removable locks and leveling glides included.

Available Elements Finishes: \*Not all finishes are available on each item, call for details.

-

100

#110

111 60

A Distance was

a Paulogenett, 7 will

0.4

.

100

II.

5

1

20 HI W

匾

늰

1.18

10

7 11 6



Newport Gray Espresso

Modern Walnut

White\*

# Elements

# Laminate Series

Simple, Contemporary, Affordable. Features include heavy duty steel Frame and your choice of laminate finishes. Greenguard Certified.



### Quad **Workstation** List \$7,904

Excludes seating and accessories **Overall Dimensions** 144"W x 144"D

MODEL #
PLT2472
PLT2448
PLTADJMDB4872
PLTCBBSINGLE
PLTRBB
PL1007

MODEL #

PLT2448

PLTRBB

PL208OH

PL44SGD

CPSBBF

PLTADJMDB4872

PLTLEGU30NB

PLTLEGU24NB

PLTCBBSINGLE

QTY	DESCRIPTION	DIMENSI	
4	Worksurface Table Top	24"D x 72"W	
4	Worksurface Table Top	24"D x 48"W	
8	Adjustable Desk Support Beam 48-72"		
12	Connector Beam Bracket for U-le	egs	
4	Return beam Bracket		
4	Mobile Box/File Laminate Pedestal	16"Wx22.	

SIONS	LIST
'W x 1"H	<del>\$399.00 ea</del>
W x 1"H	<del>\$319.00 ea</del>
	<del>\$149.00 ca</del>
	<del>49.00 ea.</del>
	<del>\$59.00 ea.</del>
2.5"D	<del>\$754.00 ea</del>

"U" Style Workstation List \$9.522

Excludes seating and accessories

**Overall Dimensions** 192"W x 78"D

MODEL #	QTY	DESCRIPTION	DIMENSIONS	LIST
PL207	2	Combo Storage Unit	24"W x 23.5"D x 65"H	<del>\$2,585.00 ea.</del>
PL1007	2	Mobile Box/File Laminate Pedestal	16"W x 22.5"D x 22.5"H	<del>\$754.00 ea.</del>
PLTADJMDB4872	4	Adjustable Desk Support Beam 48-72"	48-72"	<del>\$149.00 ea.</del>
PLTRBB	2	Return Beam Bracket		<del>\$59.00 ea.</del>
PLTCBBSINGLE	6	Connector Beam Bracket	for U-legs	<del>\$49.00 ea.</del>
PLT3072	2	Worksurface Table Top	30"D x 72"W x 1"H	<del>\$489.00 ea.</del>
PLT2448	2	Worksurface Table Top	24"D x 48"W x 1"H	<del>\$319.00 ea.</del>
CMS04	2	Wire Management Snake		<del>\$110.00 ea.</del>



### ▼ "L" Workstation PLT3072 with Overhead **Storage** List \$5,323 Excludes seating and

accessories **Overall Dimensions** 78"W x 72"D

QTY	DESCRIPTION	DIMENSIONS	
1	Worksurface Table Top	30"D x 72"W x 1"H	
1	Worksurface Table Top	24"Dx48"Wx1"H	-
2	Adjustable Desk Support Beam	48-72"	
1	Return beam Bracket		1
2	Leg Base 30"W; Priced/Sold Each	n Black or Silver	
1	Leg Base 24"W; Priced/Sold Eacl	n Black or Silver	

З Connector Beam Bracket for U-legs \$49.00 ea. 2 35.5"W Open Wallmount Hutch 35.5"W x 15"D x 17"H \$499.00 ea. Silver Frame Glass Door Kit for PL144OH 2 \$369.00 ea.

LIST

<del>\$489.00 ea.</del>

\$319.00 ea.

\$149.00 ea.

\$59.00 ea.

\$249.00 ea.

\$219.00 ea.

2 Box/Box/File Metal Pedestal with Glides Black or Silver \$779.00 ea.





Double "L" Workstation with Hutches

*List <del>\$11,690</del>* Excludes seating and accessories

**Overall Dimensions** 188"W x 72"D

MODEL #	QTY	DESCRIPTION	DIMENSIONS	LIST
PL1012	2	2 Drawer Personal File Box/File	35.5"W x 22"D x 21"H	<del>\$1,334.00 ea.</del>
PL1013	2	2 Shelf Open Storage Unit	35.5"W x 22"D	<del>\$613.00 ea.</del>
PL110	2	Surface Top	71"W x 24"D	<del>332.00 ea.</del>
PL10440H	2	Open Overhead Storage Unit	71"W	<del>\$977.00 ea.</del>
PL44LD	2	Laminate Door Kit for PL144OH (2 Doors Per Kit)		<del>\$79.00 ea.</del>
PLTLPHS27	2	Hutch Support Sold in Pairs Black or Silver	27"H	<del>\$422.00 ea.</del>
PLT3072	2	Worksurface Table Top	30"D x 72"W x 1"H	<del>\$489.00 ea.</del>
PLTLEGU30NB	2	Leg Base 30"W Priced/Sold Each Black or Silver		<del>\$249.00 ea.</del>
PLTDR2430	2	30"W Metal Worksurface Riser Silver for 30"D Top		<del>\$179.00 ea.</del>
PLTCBBSINGLE	2	Connector Beam Bracket for U-legs		<del>\$49.00 ea.</del>
PLTADJMDB4872	2	Adjustable Desk Support Beam	48"-72"W	<del>\$149.00 ea.</del>
PL1007	2	Mobile Box/File Laminate Pedestal 16"Wx22.5"D	16"W x 22.5"D	<del>\$754.00 ea.</del>
PLCUSH1623	2	Cushion for PL1007—Celestial Blue or Gray	16"W x 23"D"	<del>\$219.00 ea.</del>

### "L" Workstation with Hutch List \$5,376-

Excludes seating and accessories

94"W	x	72"	n
94 11	х	121	

MODEL #	DESCRIPTION	DIMENSIONS	LIST
PL1012	2 Drawer Personal File Box/File	35.5"W x 22"D x 21"H	<del>\$1,334.00</del>
PL1013	2 Shelf Open Storage Unit	35.5"W x 22"D	<del>\$613.00</del>
PL110	72"W Top Panel - Fits Over Two	35.5"W Cabinet	\$332.00
PL10440H	Open Overhead Storage Unit	71"W	<del>\$977.00</del>
PL44LD	Laminate Door Kit for PL144OH (	2 Doors Per Kit)	<del>\$79.00</del>
PLTLPHS27	Hutch Support Sold in Pairs	27"H	\$422.00
	Black or Silver		
PLT3072	Worksurface Table Top	30"D x 72"W x 1"H	\$489.00
PLTDR2430	Metal Worksurface Riser Silver	30"W	<del>\$179.00</del>
	for 30"D Top		
PLTLEGU30NB	30" U Leg—Priced/Sold Each Bla	ack or Silver	<del>\$249.00</del>
PLTCBBSINGLE	Connector Beam Bracket for U-le	egs	\$49.00
PLTADJMDB4872	Adjustable Desk Support	48-72"	<del>\$149.00</del>
	Beam		
GBM1769	Magnetic Glass White Board	69"W x 17"H	\$463.00
PLTBH	Accessory Hook		\$41.00







### Quad Workstation

List \$11,563 Excludes seating and accessories

Overall Dimensions of worktable 144"W x 41"H

MODEL #	QTY	DESCRIPTION	DIMENSIONS	LIST
PL112	2	2 Drawer Lateral File with Lock	35.5"W x 22"D x 29"H	<del>-1,299.00 ea.</del>
PL113	1	Storage Cabinet with Locking Doors	35.5"Wx22"Dx29"H	<del>\$748.00 ea.</del>
PL109	3	File Top	35.5"W x 22"D	<del>\$245.00 ea.</del>
PL166	4	Pedestal Box/Box/File with Lock 22"D Open Top		<del>\$711.00 ea.</del>
PL1066	4	Storage Shelves	16"w x 22"d	<del>\$338.00 ea.</del>
PLT3072	4	Worksurface Table Top	30"Dx72"Wx1"H	<del>\$489.00 ea.</del>
PLTLEGU48NB41	2	Leg Base Priced/Sold Each	48"W x 41"H	<del>\$449.00 ea.</del>
PLTRETSUPPORT	4	Return Support Beam		<del>\$59.00 ea.</del>
PLTCBBSINGLE	4	Connector Beam Bracket for U-legs		<del>\$49.00 ea.</del>



### "L" Unit **Workstation** with Covered Leg List \$3,423

Excluding accessories **Overall Dimensions** 72"W x 72"D

MODEL #	DESCRIPTION	DIMENSIONS	LIST
PL1012	2 Drawer Personal File Box/File	35.5"W x 22"D x 21"H	<del>\$1,334.00</del>
PL1013	2 Shelf Open Storage Unit	35.5"W x 22"D	<del>\$613.00</del>
PL110	72"W Top Panel - Fits Over	Two 35.5"W Cabinet	<del>\$332.00</del>
PLT2472	Worksurface Table Top 2	4"D x 72"W x 1"H	<del>\$399.00</del>
PLTULEGFMEPP24	Cover up for U-Leg	24"	<del>\$149.00</del>
PLTDR2430	Metal Worksurface Riser Silver for 30"D Top	24"W	<del>\$179.00</del>
PLTLEGU24NB	Leg Base 24"W Priced/ Sold Each Black or Silver	24"W	<del>\$219.00</del>
PLTADJMDB4872	Adjustable Desk Support Beam	48-72"	<del>\$149.00</del>
PLTCBBSINGLE	Connector Beam Bracket for	or U-legs	<del>\$49.00</del>

### Adjustable Multi-Workstation List \$24.670

Excluding accessories

0					and the second se		Accession	
MODEL #	QT	Y DESCRIPTION	DIMENSIONS	LIST	ALL PASSA		and a start of the	
PL1012	5	2 Drawer Personal File Box/File	35.5"W x 22"D x 21"H	<del>\$1,334.00 ea.</del>				
PL1013	5	2 Shelf Open Storage Unit	35.5"W x 22"D	<del>\$613.00 ea.</del>			STATISTICS.	and the second division of the second divisio
PL110	5	72"W Top Panel - Fits Ove	r Two 35.5"W Cabinet	<del>\$332.00 ea.</del>				
PLCUSH2136	5	Cushion for 35.5"W Cabin PL1013	et PL112, PL1012,	<del>\$399.00 ea.</del>		- 3		
PLT2472	5	Worksurface Table Top	24"Dx72"Wx1"H	<del>\$399.00 ea.</del>	Sec. Sugar	A State of the second		
WS323IB	5	3 Stage Electrical height A for 48"-72"W Tops	dj. Base	<del>\$1,499.00 ea.</del>				
PLTAP1566S	5	Acrylic Privacy Divider	66"W x 15"H	<del>\$279.00 ea.</del>	The second			
PLTSBUDMSGL	5	Edge mount screen bracke	ets (sold in pairs)	<del>\$79.00 ea.</del>	And in case of the local division of the loc			
j		lev	Np	0	rt	G	ra	y





**Multiple Workstations** List \$18,414

Excludes seating and accessories

**Overall Dimensions** 216"W x 120"D

MODEL #	QTY	DESCRIPTION
PL1012	6	2 Drawer Personal File Box/File
PL109	6	File Top
PLCUSH2136	6	Cushion for 35.5"W Cabinet PL112, PL1012, PL1013
PLTLEGU4860ILCMB	2	Benching Inset Legs
PLTLEGV4860	2	V-Legs for two 24"D shared tops
PLT2472	6	Worksurface Table Top
PLTADJMDB4872	6	Adjustable Desk Support Beam
PLTSBUDMDUAL	3	Dual Desk Mount Screen Brackets (sold in pairs)
PLTAP1566S	3	Acrylic Privacy Divider

QTY DESCRIPTION

Workourfood Table Top

LIST 35.5"W x 22"D x 21"H <del>\$1,334.00 ea.</del> \$245.00 ea. \$399.00 ea. \$699.00 ea. \$363.00 ea. 24"D x 72"W x 1"H \$399.00 ea. \$149.00 ea. <del>\$99.00 ea.</del> \$279.00 ea.

DIMENSIONS

36"W

48-72"

66"W x 15"H

Elements Laminate Series

37

### "" Workstation with Wall **Mounted** Storage List \$5,353 Excludes seating an accessories

**Overall Dimension** 72"W x 72"D

	PLT3072
	PLT2442
h	PLTLEGU30NB
<u>ار ا</u>	PLTADJMDB4872
	PLTLEGU24NB
	PLTRBB
	PLTCBBSINGLE
	PLTFB
nd	CPSBBF
	PL208OH
ıs	PL08RAIL
	PL44SLIDE

MODEL #

1	Worksurface lable lop	30°D x 72°W x 1°H	<del>\$489.00 ea</del> .
1	Worksurface Table Top	24"D x 42"W x 1"H	\$299.00 ea.
2	Leg Base 30"W Priced/Solo	Each Black or Silver	<del>\$249.00 ea.</del>
2	Adjustable Desk Support Beam	48"-72"	<del>\$149.00 ea.</del>
1	Leg Base 24"W Priced/Solo	Each Black or Silver	<del>\$219.00 ea</del> .
1	Return Beam Bracket		<del>\$59.00 ea.</del>
3	Connector Beam Bracket for	or U-legs	<del>\$49.00 ea.</del>
2	Flat Bracket		<del>\$19.00 ea.</del>
2	Box/Box/File Metal Pedesta	l with Glides (2)	<del>\$779.00 ea.</del>
2	Open Wallmount Hutch	35.5"W x 15"D x 17"H	\$499.00 ea.
2	Sliding Door Track (2)		<del>\$95.00 ea.</del>
2	Sliding Silver Framed Glass PL144OH (2 Doors Per Kit)	Door Kit for	<del>-\$280.00 ea</del> .

DIMENSIONS

LIST

¢100 00 c





### **Quad Workstation with Bullet Tops** List \$9,290

Excludes seating and accessories

**Overall Dimensions** 

132"W x 142"D

MODEL #	QTY	DESCRIPTION	DIMENSIONS	LIST
PL147	2	Worksurface Table Top	30"D x 72"W x1"H	<del>\$598.00 ea.</del>
PL131/147LEG	2	Bullet Desk PL131/147 Post Leg Nick	kel Silver	<del>\$255.00 ea.</del>
PLT2448	4	Worksurface Table Top	48"W x 24"D x 1"H	<del>\$319.00 ea.</del>
PLTLEGU24NB	4	Leg Base 24"W Priced/Sold Each Bla	ick or Silver	<del>\$219.00 ea.</del>
PLTRETSUPPORT	4	Universal Return Support		\$59.00 ea.
PLTCBBSINGLE	4	Connector Beam Bracket for U-legs		\$49.00 ea.
PLTFB	8	Flat Bracket		<del>\$19.00 ea.</del>
PLT60MS	4	Stiffener Braces for 60" & 66" Tops		<del>\$59.00 ea.</del>
PLTDTPM2U2EG	4	Desk Top Power Modules		<del>\$399.00 ea.</del>
PL1007	4	Mobile Box/File Laminate Pedestal	16"W x 22.5"D	<del>\$754.00 ea.</del>



### Multi **Workstations** List \$19,790

Excludes seating and accessories

**Overall Dimensions** 188"W x 160"D



PL1012	4	2 Drawer Personal File Box/File	35.5"W x 22"D x 21"H	<del>\$1,334.00 ea.</del>
PL1013	4	2 Shelf Open Storage Unit	35.5"W x 22"D	\$613.00 ea.
PL110	4	Surface Top	71"W x 24"D	<del>\$332.00 ea.</del>
PL150	2	Personal Storage Unit	18"W x 24"D x 66"H	<del>\$1,423.00 ea.</del>
PL150/151SGD	2	Silver Frame Glass Door Kit		<del>\$494.00 ea.</del>
PLTRBPOST28	4	Polished Steel Post	29"H	<del>\$199.00 ea.</del>
PLTRBBASE23	4	Polished Steel Round Base	23" spread	<del>-\$551.00 ea.</del>
PLT3072	4	Worksurface Table Top	30"D x 72"W x 1"H	<del>\$489.00 ea.</del>
PLTRETSUPPORT	4	Return Support Beam		<del>\$59.00 ea.</del>
PLTDR2430	4	Metal Worksurface Riser Silver for 30"D Top		<del>\$179.00 ea.</del>
PLTSDTM	2	Desk mount screen brackets (sold in pairs)		<del>\$69.00 ea.</del>
PLTAP1566S	2	Fabric Privacy Divider	66"W x 15"H	<del>\$279.00 ea.</del>
PLT60MS	4	60" Stiffener Braces		<del>\$59.00 ea.</del>

### Double **Workstations** with Hutch

MODEL #

QTY

DESCRIPTION

List \$8,138 Excludes seating and accessories **Overall Dimensions** 

144"W x 72"D

MODEL #	QTY	DESCRIPTION	DIMENSIONS	LIST
PL10440H	2	Open Overhead Storage Un	hit	<del>\$977.00 ea.</del>
PL44LD	2	Laminate Door Kit for PL14	40H (2 Doors Per Kit)	\$79.00 ea.
PLTLPHS20	2	Hutch Support Sold in Pairs	20"H	<del>\$355.00 ea.</del>
PLT2472	2	Worksurface Table Top	72"W x 24"D x 1'H	<del>\$399.00 ea.</del>
PLT2448	2	Worksurface Table Top	48"W x 24"D x 1"H	<del>\$319.00 ea.</del>
CPSBBF	2	Box/Box/File Metal Pedesta	l with Glides	<del>\$779.00 ea.</del>
PLTLEGU24NB	6	Leg Base 24"W Priced/Solo or White	l Each Black, Silver	<del>\$219.00 ea.</del>
PLTCBBSINGLE	6	Connector Beam Bracket for	or U-legs	<del>\$49.00 ea.</del>
PLTADJMDB4872	4	Adjustable Desk Support Beam	48-72"	<del>\$149.00 ea.</del>
PLTRBB	2	Return Beam Brackets		<del>\$59.00 ea.</del>

DIMENSIONS

111 15 1

LIST

	MODEL #	QTY	DESCRIPTION	DIMENSIONS	LIST	
Double	PL207	2	Combo Storage Unit	24"W x 23.5"D x 65.5"H	<del>\$2,585.00</del>	
Workstation	PL10440H	2	Open Overhead Storage	71"W x 15"D x 17"H	<del>\$997.00</del>	
	PL44LD	4	Laminate Door (2 per set)		<del>\$79.00</del>	
with Storage	PLTLPHS27	2	Hutch Support (sold in pairs)	27"H	\$422.00	
List <del>\$15,072</del> Excludes seating and	PL1012	2	2 Drawer Personal Cabinet (without top)	35.5"W x 22"D x 21"H	<del>\$1,334.00</del>	
accessories Overall Dimensions	PL1013	2	Open Bookcase (without top)	35.5"W x 22"D x 21"H	<del>\$613.00</del>	
192"W x 72"D	PL110	2	Credenza Top	71"W x 22"D	\$332.00	
	PLTDR2430	2	Desk Riser	for 24"-30"D Tops	<del>\$179.00</del>	
	PLT3072	2	Worksurface Top	72"W x 30"D	<del>\$489.00</del>	
	PLTADJMDB4872	2	Adjustable Desk Beam	for 48"-72"W Tops	<del>\$149.00</del>	the second second
	PLTCBBSINGLE	2	Connector Beam Bracket for	U-legs	<del>\$49.00</del>	and the second second
	PLTLEGU30NB	2	U-Leg	30"W x 18.5"H	<del>\$249.00</del>	



### Multi Workstations

*List \$14,859* Excludes seating and accessories

### **Overall Dimensions** 216"W x 72"D

MODEL #	QTY	DESCRIPTION	DIMENSIONS	LIST
PL1012	3	2 Drawer Personal File Box/File	35.5"W x 22"D x 21"H	<del>\$1,334.00</del>
PL1013	3	2 Shelf Open Storage Unit	35.5"W x 22"D	\$613.00 ea
PL110	3	72"W Top Panel - Fits Over	Two 35.5"W Cabinet	<del>\$332.00 ea</del>
PLCUSH1623	3	Cushion for PL1007		\$219.00 ea
PLCUSH2136	3	Cushion for PL1012		<del>\$399.00 ea</del>
PLTDR2430	3	Metal Worksurface Riser Sil	ver for 24"D Top	<del>\$179.00 ea</del>
PLTLEGU24NB	3	Leg Base 24"W Priced/Sold	Each Black or Silver	<del>\$219.00 ea</del>
PLTCBBSINGLE	3	Connector Beam Bracket fo	r U-legs	<del>\$49.00 ea.</del>
PLT2472	3	Worksurface Table Top	24"D x 72"W x 1"H	<del>\$399.00 ea</del>
PLTADJMDB4872	3	Adjustable Desk Support Beam	48-72"	<del>\$149.00 ea</del>
PL1007	3	Mobile Box/File Laminate Pedestal	16"W x 22.5"D	<del>\$754.00 ea</del>
PL122	3	Hutch Organizer	12"W x 18.5"H x 12"D	<del>\$307.00 ea</del>



### Ultraction with Storage List \$4,550

Excludes seating and accessories

### **Overall Dimensions** 72"W x 72"D





WorkSimpli

### Double Workstation with V-Legs List \$10,284

Excludes seating and accessories

MODEL #	QTY	DESCRIPTION	DIMENSIONS	LIST
PL1012	2	2 Drawer Personal File Box/File	35.5"W x 22"D x 21"H	<del>\$1,334.00 ea.</del>
PL1013	2	2 Shelf Open Storage Unit	35.5"W x 22"D	<del>\$613.00 ea.</del>
PL110	2	72"W Top Panel - Fits Over	Two 35.5"W Cabinet	<del>\$332.00 ea.</del>
PLTLPHS27	2	Hutch Support Sold in Pairs Black or Silver	27"H	<del>\$422.00 per pa</del>
PL1044OH	2	Open Overhead Storage Unit	71"W	<del>\$977.00 ea.</del>
PL44SGD	2	Silver Frame Glass Door Kit	for PL144OH	<del>\$369.00 ea.</del>
PLTDR2430	2	Metal Worksurface Riser Silv	ver for 30"D Top	<del>\$179.00 ea.</del>
PLT3072	2	Worksurface Table Top	30"D x 72"W x 1"H	<del>\$489.00 ea.</del>
PLTLEGV2430	2	V-Leg for 24"D or Singular 3	30"D Desk Top	<del>\$229.00 ea.</del>
PLTADJMDB4872	2	Adjustable Desk Support Beam	48-72"	<del>\$149.00 ea.</del>
PLTCBBSINGLE	2	Connector Beam Bracket for	or U-legs	<del>\$49.00 ea.</del>





### Double Workstation

List \$7,792 Excluding Seating and accessories

Modern Walnut

Overall Dimensions 144"W x 72"D

MODEL #	QTY	DESCRIPTION	DIMENSIONS	LIST
PL1012	2	2 Drawer Personal File Box/File	35.5"W x 22"D x 21"H	<del>\$1,334.00 ea.</del>
PL1013	2	2 Shelf Open Storage Unit	35.5"W x 22"D	<del>\$613.00 ea.</del>
PL110	2	72"W Top Panel - Fits Over Two 3	35.5"W Cabinet	<del>\$332.00 ea.</del>
PLCUSH2136	2	Cushion for 35.5"W Cabinet PL11	12, PL1012, PL1013	<del>\$399.00 ea.</del>
PLTLEGU30NB	2	Leg Base 30"W Priced/Sold Each	1 Black or Silver	<del>\$249.00 ea.</del>
PLTDR2430	2	Metal Worksurface Riser Silver for	r 30"D Top	<del>\$179.00 ea.</del>
PLT3072	2	Worksurface Table Top	72"W x 30"D x 1"H	<del>\$489.00 ea.</del>
PLTADJMDB4872	2	Adjustable Desk Support Beam	48-72"	<del>\$149.00 ea.</del>
PLTCBBSINGLE	2	Connector Beam Bracket for U-le	∋gs	<del>\$49.00 ea.</del>
CMS05	2	Expandable Wire Manager Snake	;	<del>\$103.00 ea.</del>



### "U" Workstation with Adjustable Height Desk and Bridge List \$5,381

Excludes seating and accessories

96"W	х	72"D	
------	---	------	--

MODEL #	QTY	DESCRIPTION	DIMENSIONS	LIST
PL143	1	Credenza Shell	71"W x 24"D x 29"H	<del>\$609.00 ea.</del>
PL166	1	Pedestal Box/Box/File w	ith Lock 22"D Open Top	<del>\$711.00 ea.</del>
PL208OH	2	Open Wallmount Hutch	35.5"W x 15"D x 17"H	<del>\$499.00 ea.</del>
PL44SGD	2	Silver Frame Glass Door	Kit for PL1440H	<del>\$369.00 ea.</del>
WS323IB	1	3 Stage Electrical Height Adj. L Base for 60"-72"V		<del>\$1,499.00 ca.</del>
PLT3072	1	Worksurface Table Top	72"W x 30"D x 1"H	<del>\$489.00 ca.</del>
PLT2442	1	Worksurface Table Top	42"W x 24"D x 1"H	<del>\$299.00 ca.</del>
PLTFB	2	Flat Bracket		<del>\$19.00 ea.</del>









### Quad Workstation with Privacy Panels List \$13,774

Excludes seating and accessories

### **Overall Dimensions**

14	4'	'W	х	144"	D	

MODEL #	QTY	DESCRIPTION	DIMENSIONS	LIST
PL1012	4	2 Drawer Personal File Box/File	35.5"W x 22"D x 21"H	<del>\$1,334.00 ea.</del>
PL1013	4	2 Shelf Open Storage Unit	35.5"W x 22"D	<del>\$613.00 ea.</del>
PL110	4	72"W Top Panel - Fits Over T 35.5"W Cabinet	wo	<del>\$332.00 ea.</del>
PLTDR2430	4	Metal Worksurface Riser Silv	er for 24"D Top	<del>\$179.00 ea.</del>
PLTADJMDB4872	4	Adjustable Desk Support Beam	48-72"	<del>\$149.00 ca.</del>
PLT2472	4	Worksurface Table Top	24"D x 72"W x 1"H	<del>\$399.00 ea.</del>
PLTLEGU48	2	Leg Base 48"W		<del>\$399.00 ea.</del>
PLTCBBSINGLE	4	Connector Beam Bracket for	U-legs	<del>\$49.00 ea.</del>
PLTAP1566S	2	Acrylic Divider Panel	66"W x 15"H	<del>\$279.00 ea.</del>
PLTSBUDMDUAL	2	Dual Edge Mount Divider Par Dual Mount (Sold in Pairs)	nel Bracket Under Top	<del>\$99.00 ea.</del>

### Quad Workstation with ► 120° Angled Worksurface List \$10,170

Excludes seating and accessories

MODEL #	QTY	DESCRIPTION	DIMENSIONS	LIST
PL1007	4	Mobile Box/File Pedestal	16"W x 22.5"D x 22.5"H	<del>\$754.00 ea.</del>
PLCUSH1623	4	Cushion for PL1007		<del>\$219.00 ea.</del>
PLT120D2436	6	120° Angled Worksurface Top	24"D	<del>\$562.00 ea.</del>
PLTLEGU48	4	Leg Base 48"W for Co	mbined 24"D Tops	<del>\$399.00 ea.</del>
PLTSQPOSTLEG	4	Squared Post Leg		<del>\$99.00 ea.</del>
PLTRETSUPPORT	8	Return Support Beam Includes 3 Brackets	for 36" & 42"W Top,	<del>\$59.00 ea.</del>
PLTCBBSINGLE	8	Connector Beam Brac	ket for U-legs	<del>\$49.00 ea.</del>
PLTPETP1536	6	Fabric Privacy Divider	36"W x 15"H	<del>\$89.00 ea.</del>
PLTSBUDMDUAL	6	Dual Desk Mount Scree (sold in pairs)	en Brackets	<del>\$99.00 ea.</del>
PLTFB	8	Flat Bracket		<del>\$19.00 ea.</del>



### Double "L" Workstation with Storage List \$8,282

Excludes seating and accessories

144"W x 84"D				
MODEL #	QTY	DESCRIPTION	DIMENSIONS	LIST
PLT2460	2	Worksurface Table Top	30"D x 60"W	<del>\$449.00 ea.</del>
PLTLEGU30NB	4	Leg Base 24"W Priced/S Black or Silver	Sold Each	<del>\$249.00 ea.</del>
PLTCBBSINGLE	6	Connector Beam Bracke	et for U-legs	<del>\$49.00 ea.</del>
PLTRBB	2	Return Beam Bracket fo	r U Legs	<del>\$59.00 ea.</del>
PLTADJMDB4872	2	Adjustable Desk Support Beam	48-72"	<del>\$149.00 ea.</del>
PLTADJRB6072	2	Adjustable Return Beam	60-72"	<del>\$199.00 ea.</del>
PL208OH	4	Open Wall Mount Hutch	35.5"W x 15"D x 17"H	<del>\$499.00 ea.</del>
PL44SGD	4	Silver Frame Glass Door	Kit	<del>\$369.00 ea.</del>
PL1007	2	Mobile Box/File Laminate Pedestal	16"W x 22.5"D	<del>\$754.00 ea.</del>
PLT2472	2	Worksurface Table Tops	24"D x 72"W	<del>\$399.00 ea.</del>
PLTLEGU24NB	4	Leg Base 24"W Priced/S Black or Silver	Sold Each	<del>\$219.00 ea.</del>





### Double Workstation with V-Legs and Hutches

*List <del>\$11,372</del>* Excludes seating and accessories

Overall Dimensions

MODEL #

188"W x 72"D

MODEL #	QTY	DESCRIPTION	DIMENSIONS	LIST
PL1007	2	Mobile Box/File Laminate Pedestal	16"W x 22.5"D	<del>\$754.00 ea.</del>
PLCUSH1623	2	Cushion for PL1007		<del>\$219.00 ea.</del>
PLTLEGV2430	2	V-Leg for 24"D or Singular 30"D Desk Top		<del>\$229.00 ea.</del>
PLT2472	2	Worksurface Table Top	72"W x 24"D x 1"H	<del>\$399.00 ea.</del>
PLTDR2430	2	Metal Worksurface Riser Silver for 24"D Top	for 24"D Tops	<del>\$179.00 ea.</del>
PLTADJMDB4872	2	Adjustable Desk Support Beam	48-72"	<del>\$149.00 ea.</del>
PL1012	2	2 Drawer Personal File Box/File	35.5"W x 22"D x 21"H	<del>\$1,334.00 ea.</del>
PL1013	2	2 Shelf Open Storage Unit	35.5"W x 22"D	<del>\$613.00 ea.</del>
PL110	2	72"W Top Panel - Fits Over Two 35.5"W Cabinet		<del>\$332.00 ea.</del>
PLTLPHS27	2	Hutch Support Sold in Pairs Black or Silver	27"H	<del>\$422.00 per</del> <del>pair</del>
PL10440H	2	Open Overhead Storage Unit	71"W x 15"D x 17"H	<del>\$977.00 ea.</del>
PL44LD	2	Laminate Door Kit for PL144OH (2 Doors Per Kit	)	<del>\$79.00 ea.</del>

Quad Workstation with 120° Angled Worksurface List -\$8,288-

Excludes seating and accessories Consists of 44lb.

**Overall Dimensions** 150"W x 78"D x 45"H

PLT120D2436	(
PLTLEGU48	2
PLTSQPOSTLEG	2
PLTRETSUPPORT	8
PLTCBBSINGLE PLTAP1536S	8
PLTSBUDMDUAL	6
PLTFB	8

QTY	DESCRIPTION	DIMENSIONS	LIST
6	120° Angled Work- surface Tops	24"D	<del>\$562</del> .
4	Leg Base 48"W for Com	bined 24"D Tops	<del>\$399</del> .
4	Square Post Legs		<del>\$99.0</del>
8	Return Support Beam for Includes 3 Brackets	or 36" & 42"W Top,	<del>\$59.</del> 0
8	Connector Beam Bracke	et for U-legs	<del>\$49.0</del>
6	Acrylic Privacy Divider	36"W x 15"H	<del>\$219</del> .
6	Dual Desk Mount Screer (Sold in Pairs)	n Brackets	<del>\$99.0</del>
8	Flat Bracket		<del>\$19.0</del>





### "L" Workstation List \$3,394

Excluding accessories

**Overall Dimensions** 72"W x 72"D

MODEL #	DESCRIPTION	DIMENSIONS	LIST
PL1012	2 Drawer Personal File Box/File	35.5"W x 22"D x 21"H	<del>\$1,334.00</del>
PL1013	2 Shelf Open Storage Unit	35.5"W x 22"D x 21"H	<del>\$613.00</del>
PL110	72"W Top Panel - Fits Over Two 35	.5"W Cabinet	<del>\$332.00</del>
PLT3072	Worksurface Table Top	72"W x 30"D x1"H	<del>\$489.00</del>
PLTDR2430	30"W Metal Worksurface Riser Silve	er for 30"D Top	<del>\$179.00</del>
PLTLEGU30NB	Leg Base 30"W Priced/Sold Each E	Black or Silver	<del>\$249.00</del>
PLTCBBSINGLE	Connector Beam Bracket for U-legs	3	<del>\$49.00</del>
PLTMDB72	Main Desk Support Beam for 72"W	Тор	<del>\$99.00</del>
PLTADJMDB4872	Adjustable Desk Beam		<del>\$149.00</del>



### "U"Desk with Conference Workspace

List \$6,963 Excludes seating and accessories

**Overall Dimensions** 102"W x 72"D

MODEL #	QTY	DESCRIPTION	DIMENSIONS	LIST
PLT42R	1	42" Round Table Top		<del>\$299.00 ea.</del>
PLWXB36/42	1	Laminate X Base for 36"/42" round tops		<del>\$239.00 ea.</del>
PL1012	1	2 Drawer Personal File Box/File	35.5"W x 22"D x 21"H	<del>\$1,334.00 ca.</del>
PL1013	1	2 Shelf Open Storage Unit	35.5"W x 22"D x 21"H	<del>-\$613.00 ca.</del>
PL110	1	71 "W Top Panel - Fits Over Two 35.5"W Cabine	et	<del>\$332.00 ea.</del>
PLCUSH2136	1	Cushion for 35.5"W Cabinet PL112, PL1012, F	PL1013	<del>\$399.00 ea.</del>
PL208OH	2	35.5"W Open Wall mount Hutch	35.5"W x 15"D x 17"H	<del>\$499.00 ea.</del>
PL44SGD	2	Silver Frame Glass Door Kit for PL144OH		<del>\$369.00 ea.</del>
PLT3072	1	Worksurface Table Top	72"W x 30"D x1"H	<del>\$489.00 ea.</del>
PLT2472	1	Worksurface Table Top	72"W x 24"D x1"H	<del>\$399.00 ea.</del>
PLTDR2430	1	24"W Metal Worksurface Riser Silver for 24"D Top	for 24"D top	<del>\$179.00 ea.</del>
PLTLEGU30NB	2	Leg Base 30"W Priced/Sold Each Black or Silve	er	<del>\$249.00 ea.</del>
PLTADJMDB4872	1	Main Desk Support Beam for 72"W Top		<del>\$99.00 ea.</del>
PLTRB72	1	Return Support Beam for 72"W Tops		<del>\$207.00 ea.</del>
PLTCBBSINGLE	2	Connector Beam Bracket for U-legs		<del>\$49.00 ea.</del>



MODEL #	QTY	DESCRIPTION	DIMENSIONS	LIST
PLT3072	6	Worksurface Table Top	30"Dx72"Wx1"H	\$489.00 ca.
PLTLEGU60	2	Leg Base 60"W for Combin	ned 30"D Tops	\$439.00 ea.
PLTLEGU4860ILCMB	2	Inset T-Leg with Perforated and Brackets	l Panels	<del>\$699.00 ca.</del>
PLTADJMDB4872	6	Main Desk Support Beam	for 72"W Top (6)	<del>\$149.00 ea.</del>
PLTCBBSINGLE	4	Connector Beam Bracket f	or U-legs	<del>\$49.00 ea.</del>
PL1044OH	6	Open Overhead Storage Unit	71"W	<del>\$977.00 ea.</del>
PLTLPHS27	3	Hutch Support Sold in Pairs	27"H	<del>\$422.00 ea.</del>
PLTLPHSGLIDE	6	Pair of Glides for Using the Floor Support	PLTLP HS27 as a	<del>\$30.00 ea.</del>
PL1007	6	Mobile Box/File Laminate Pedestal	16"W x 22.5"D	<del>\$754.00 ea.</del>
PLCUSH1623	6	Cushion for PL1007	16"W x 23"D"	<del>\$219.00 ea.</del>
PLTSBUDMDUAL	З	Dual Edge Mount Divider F Under Top Dual Mount Silv		<del>\$99.00 ca.</del>
PLTAP1554S	3	Acrylic Panel Divider	15"H x 54"W	<del>\$259.00 ea.</del>



MODEL #	QTY	DESCRIPTION	DIMENSIONS	LIST
PL1012	4	2 Drawer Personal File Box/File	35.5"W x 22"D x 21"H	<del>\$1,334.00 ca</del> .
PL1013	4	2 Shelf Open Storage Unit	35.5"W x 22"D	<del>\$613.00 ea.</del>
PL110	4	71"W Top Panel - Fits Over Cabinet	Two 35.5"W	<del>\$332.00 ea.</del>
PLCUSH2136	4	Cushion for PL1012		<del>\$399.00 ea.</del>
CMS04	4	Wire Management Snake		<del>-110.00 ea</del>
PLTLEGU60	2	Leg Base 60"W		<del>\$439.00 ea.</del>
PLT3072	4	Worksurface Table Top	30"D x 72"W x 1"H	<del>\$489.00 ea.</del>
PLTCBBSINGLE	4	Connector Beam Bracket for	r U-legs	<del>\$49.00 ea.</del>
WSPULLRECT	8	Cyl Drawer Pulls		<del>\$39.00 ea.</del>
PLTLDR2430	4	24"W Low Metal Worksurfac 24"D Top	e Riser Silver for	<del>\$149.00 ea.</del>
PLTSMRLEG	4	Short Legs for PL1012 or PL	_1013	<del>\$129.00 ea.</del>
PLTADJMDB4872	4	Main Desk Support Beam fo	r 72"W Top	<del>\$149.00 ea.</del>
PLTAP1554S	2	Acrylic Divider Panel 54"w x	15"h	<del>\$259.00 ea.</del>
PLTSBUDMDUAL	2	Dual Edge Mount Divider Pa Under Top Dual Mount	nel Bracket	<del>-\$99.00 per -</del> - <del>pair</del> -

### 🖰 WorkSimpli



### Main Desk Tops:

Rectangular	(No Grommets)	LIST
PLT2460	60"W x 24"D	<del>\$359.00    </del>
PLT2466	66"W x 24"D	<del>\$399.00    </del>
PLT2472	72"W x 24"D	<del>\$399.00</del>
PLT3048	48"W x 30"D	<del>\$349.00</del>
PLT3060	60"W x 30"D	<del>\$449.00    </del>
PLT3066	66"W x 30"D	<del>\$469.00</del>
PLT3072	72"W x 30"D	<del>\$489.00 -</del>
PLT3672	72"W x 36"D	<del>\$579.00</del>
Corner Exten	sions (No Grommets)	LIST
PLT723624L	72"W x 36"/24"D	\$699.00
PLT723624R	72"W x 36"/24"D	\$699.00
PLT120D2436	120° Angle	\$562.00

Return 1	Tops (No Grommets)	LIST	
PLT2436	36"W x 24"D	<del>\$259.00 -</del>	
PLT2442	42"W x 24"D	<del>\$299.00 -</del>	
PLT2448	48"W x 24"D	<del>\$319.00</del>	

### Storage:

Laminate Sto	orage	LIST	1154
PL1012	2 Drawer Personal Cabinet (without top) 35.5"W x 22"D x 21"H	<del>\$1,334.00</del>	
PL1013	Open Bookcase (without top) 35.5"W x 22"D x 21"H	<del>\$613.00</del>	
PLCUSH2136	Cushion for PL1012 or PL1013 (Available in Gray and Celestial Blue)	- <del>\$399.00</del> -	ALC: NO.
PL109	35.5" File Top (for PL1012 or 1013)	- <del>\$245.00</del>	
PL110	71"Credenza Top (for 2-pl1012 or 2-pl1013)	<del>\$332.00</del>	

### Hutch Support for

<b>Overhead Stor</b>	age (Silver or Black)	LIST	ý
PLTLPHS20	20"H Support (pair)	<del>\$335.00</del>	
PLTLPHS20SINGLE	20"H Support (single)	<del>\$168.00</del>	
PLTLPHS27	27"H Support (pair)	\$422.00	-L
PLTLPHS27SINGLE	27"H Support (single)	<del>\$212.00</del>	1

### Overhead & Wall Mount Storage LIST

PL10440H	71"W Open Overhead Storage Unit	<del>\$977.00</del>
PL1008OH	35.5"W Open Overhead Storage Unit	<del>\$567.00</del>
PL208OH	35.5"W Wall Mount Storage Unit	\$499.00
PL2044OH	71"W Wall Mount Storage Un	it <del>\$849.00</del>
PL1022VHO	Hutch Support Organizer	<del>\$494.00</del>
PL44LD	2 Laminate Doors for Hutch	<del>\$79.00</del>
PL44LDLOCK	2 Locking Laminate Doors For Hutch	<del>\$139.00</del>
PL44SGD	Aluminum Frame Glass Door for Hutch	s <del>\$369.00</del>
PLTLPHSGLIDE	Extension glide for 27" hutch support	<del>\$30.00</del>

### Pedestals:

### Metal Pedestals 15"W x 22"D LIST Box/Box/File 26.5"H with CPSBBF \$779.00 Glides CPSFF File/File 26.5"H with Glides \$779.00 CPSBF \$698.00 Box/File 22.5"H with Casters CPPCASTERS Set of 4 Casters for CPSBBF \$57.00 or CPSFF PLCUSH1522 Cushion for CPSBF (Available \$199.00 in Gray, and Celestial Blue) CMPBF Hanging Pedestals \$594.00 CMPHBUSB Box/File Hanger Bracket \$229.00 with USB Stocked in Black, and Silver LIST Laminate Pedestals 16" Mobile Box/File PL1007 \$754.00 16"W x 22.5"D x 22.5"H PLCUSH1623 Cushion for PL1007 \$219.00 (Available in Gray and Celestial Blue Fabric)

### Privacy Dividers:

Modesty F	Panels	LIST	
PLTLMP48	Laminate Modesty Panel 48"	\$209.00	A DESCRIPTION OF TAXABLE
PLTLMP54	Laminate Modesty Panel 54"	<del>\$219.00</del>	
PLTLMP60	Laminate Modesty Panel 60"	<del>\$229.00</del>	
PLTLMP66	Laminate Modesty Panel 66"	<del>\$239.00</del>	
Acrylic Pr	ivacy Dividers	LIST	
PLTAP1524S	24"W x 15"H	<del>\$199.00</del>	
PLTAP1530S	30"W x 15"H	<del>\$209.00</del>	
PLTAP1536S	36"W x 15"H	<del>\$219.00</del>	Acrylic
PLTAP1542S	42"W x 15"H	<del>\$229.00</del>	
PLTAP1548S	48"W x 15"H	<del>\$249.00</del>	
PLTAP1554S	54"W x 15"H	<del>\$259.00</del>	
PLTAP1566S	66"W x 15"H	<del>\$279.00</del>	
PET Pane	l Dividers	LIST	
PLTPETP1524	15" x 24"	\$69.00	
PLTPETP1530	15" x 30"	<del>\$79.00</del>	
PLTPETP1536	15" x 36"	<del>\$89.00</del>	
PLTPETP1542	15" x 42"	<del>\$99.00</del>	
PLTPETP1548	15" x 48"	<del>\$109.00</del>	
PLTPETP1554	15" x 54"	<del>\$119.00</del>	
PLTPETP1566		<del>\$149.00</del>	
PLTPETP2424		<del>\$99.00</del>	
PLTPETP2430	24" x 30"	<del>\$129.00</del>	
PLTPETP2436	24" x 36"	<del>\$149.00</del>	100 C 100
PLTPETP2442	24" x 42"	<del>\$159.00</del>	
PLTPETP2448	24" x 48"	<del>\$169.00</del>	
PLTPETP2454	24" x 54"	<del>\$179.00</del>	
PLTPETP2466		<del>\$239.00</del>	
See page 52 for a	details.		
Divider/So	creen Brackets 🥼 🛛		LIST

A. PLTSDTM B. PLTSBUDMSGL C. PLTSBUDMDUAL

Universal Desk Mount Screen Bracket (pair) Edge Mount Screen Bracket (pair) Dual Desk Mount Screen Bracket (pair) <del>\$69.00</del> <del>\$79.00</del> <del>\$99.00</del>

Stocked in Black and Silver.

**TREENGUARD**®



Beams:

### **WorkSimpli**

Elements / Laminate Series

Adjustable B	eams		U Legs (Silver or B	Black)	LIST	
(Silver or Black)		LIST	PLTLEGU24NB	24"W x 28.5"H	<del>\$219.00</del>	17-18 L
PLTADJMDB4872	For desks 48"- 72" Wide	-\$149.00-	PLTLEGU30NB	30"W x 28.5"H	<del>\$249.00</del>	
PLTADJRB6072	Extends to allow for 60"-72" Returns and 48" Bridges	-\$199.00-	PLTLEGU36	36"W x 28.5"H (comes with PLTCBBSINGLE)	<del>\$389.00</del>	11
			PLTLEGUHALF	Half Support Leg	<del>\$199.00</del>	
Return Suppo	orte		PLTLEGU48	48"W x 28.5"H	<del>\$399.00</del>	
(Silver and Black		LIST	PLTLEGU60	60"W x 28.5"H	<del>\$439.00</del>	and the second s
PLTRETSUPPORT	For use with 36" &	-\$59.00	PLTLEGFMEPP24	Cover for U-leg	<del>\$143.00</del>	
	42" Return Top	¢00100	PLTLEGFMEPP30	Cover for U-leg	<del>\$154.00</del>	10.00
PLTRBB	Adjustable Return Beam	-\$59.00	PLTLEGU4860ILCMB	Benching Inset Leg	<del>\$699.00</del>	-
			Tall U-Leg (41"H	)	LIST	
Flat Bracket		LIST	PLTLEGU24NB41	24"W x 41"H	<del>\$269.00 ea.</del>	a state of the second s
PLTFB	Flat Bracket	<del>\$19.00 ea.</del>	PLTLEGU30NB41	30"W x 41"H	<del>\$299.00 ea.</del>	
		17	PLTLEGU48NB41	48"W x 41"H	<del>\$449.00 ca.</del>	
			PLTLEGUHALF41H	Half Support Leg	<del>\$279.00 ca.</del>	
Connector Be	eam Bracket		PLTLEGU4860ILCMB41	Benching Inset Leg 41"H	<del>\$799.00 ca</del>	J
(Silver or Black)		LIST	PLTSQPOSTLEG	SQ Post Leg	<del>\$99.00 ea.</del>	PLTLEGU24NB4
PLTCBBSINGLE	Required for all U-Legs except	<del>\$49.00 ea.</del>				

Legs:

V-Legs	& Support	Beams
(0:1	Disale	

(Silver or Black)		LIST
PLTLEGV2430	V-Leg for 24"D or Singular 30"D Desk Top	\$229.00
PLTLEGV3642	36"W x 42"D for 36"D desk tops	\$297.00
PLTLEGV4860	48"W x 60"D V-Leg for 48"D or 60"D Desk Top	<del>\$363.00    </del>

Desk Riser	(Silver, or Black)	LIST
PLTDR2430	Worksurface riser for 24" or 30"D Top	\$149.00
PLTLDR2430	Lower Riser for use w/ PLTSMRLEGS	- <del>\$179.00</del>
PLTSMRLEG	Mini legs for use with PL1012/PL1013	- <del>\$171.00 set</del> - of 4-

PLTSMRLEG

### Accessories:

Wire Manager	ment	LIST	
CMS04	Wire Manager Snake; Available in Black and Silver	<del>\$110.00</del>	TT
CMS05	Expandable Wire Manager Snake	<del>\$103.00</del>	
PLTWTS18BLK	18" Single Cord Management Tray	<del>\$69.00</del>	
PLTWTD18BLK	18" Double Cord Management Tray	<del>\$89.00</del>	
PLTPC18	Electrical Trough 19"W Black	<del>\$97.00</del>	
PLTWTS24BLK	24" Single Cord Management Tray	<del>\$99.00</del>	15
PLTLEGU486041H	24" Double Cord Management Tray	<del>\$139.00</del>	CAW See
Cas same 101 for some	ata dataila and mars antiona		

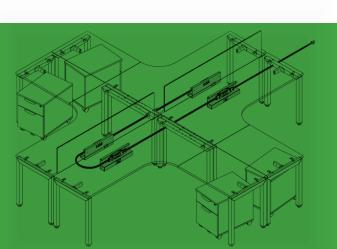
See page 161 for complete details and more options



### Elements Series Power

WorkSimpli Furnishings has partnered with Dekko to offer full power integration to all WorkSimpli desk series.





### 🖰 WorkSimpli

### Elements Options

The following configurations help provide a list of components required to ensure proper structure to your workstation. Choice of leg options are available with each workstation example. Please contact your sales representative for assistance in adjusting any of these examples to fit your individual needs.

 24" x 72" U-Leg Workstation:

 PITADJMDB4872

 Understand

 Understand</td



72" x 72" U-Leg Workstation with Return: PLT3072, PLTLEGU30NB(2), PLTCBBSINGLE(3), PLTFB(2), PLTADJMDB4872, PLT2442, PLTLEGU24NB, PLTADJRB6072, PLTRBB



72" x 102" U-Group Workstation: PLT3072, PLTLEGU30NB(2), PLTADJMDB4872 (2), PLTADJRB6072, PLT2472, PLTLEGU24NB(2), PLT2448,

PLTRBB(2), PLTCBBSINGLE(4)

V-Leg Description: PLT3072(2), PLTADJMB4872(2), PLTLEGV4860(2)



V-Leg Description: PL1012, PL1013, PL110, PLT3072, PLTDR2430, PLTADJMDB4872, PLTLEGV2430



Available Elements Finishes: 'Not all finishes are available on each item, call for details.



U-Leq





V-Leq

★ ASH

### RECEPTIONS

Give a welcoming impression to your visitors and colleagues, by adding this stylish and sophisticated reception desk design



### IN STOCK



LIST PRICE \$1,959.00

Top Counter: 13"D

Interior Desk: 20"D

POLYCARBONATE **RECEPTION STATION** - SINGLE PANEL UNIT 72"W x 32"D x 46"H

Top Counter: 13"D Interior Desk: 20"D


LIST PRICE \$1,959.00



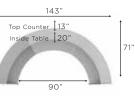


107


**2 UNIT RECEPTION** 




### **3 UNIT RECEPTION**



### **4 UNIT RECEPTION**



### **5 UNIT RECEPTION**











### **GRAIN LAMINATE** EUCALYPTUS





### MODULAR DESIGN, EASY ASSEMBLY & TOOL FREE

New laminate colors:

Eucalyptus IN STOCK







ZU776 48"W x 24"D x 30"H

LIST PRICE \$299.00



GL104

\$489.00 LIST PRICE \$549.00 LIST PRICE LIST PRICE

\$659.00





16"W x 22"D x 28.5"H

F2825

IGL101 72"W x 36"D x 30"H \$699.00 LIST PRICE



IGL202 68.8"W x 27.5"D x 29.9"H -\$799.00-LIST PRICE









# **3orders**

### **Desk Mounted Panels**

**EFFECTIVE TIME MANAGEMENT often requires a delicate** balance between privacy and interaction with colleagues.

Borders can be retrofitted to most WorkSimpli laminate workstations in a manner that allows you to define your workspace the way you want. Whether you choose 24" or 36" high panels for complete privacy, 12" panels for moderate privacy or transaction tops for reception areas Borders has a solution that will work for you and your colleagues. Contact a sales representative for further information.

### **BORDERS+ FEATURES:**

- Modular panel system that can be retrofitted to most WorkSimpli laminate workstations
- Ideal for creating partitions between colleagues and reception station
- Available in frosted acrylic or fabric panels • Economical, versatile and stylish









### Double Workstation List <del>\$14,592</del>

Excluding seating and

accessories

**Overall Dimensions** 142"W x 96"D



Plate

### PBPPLATE List <del>\$28</del>

Available in Silver Only. Components allow you to edge mount Borders panels to eliminate the need to drill into worksurface.



### Borders Post Offset Clamp Mount L/R

PBPOFFCLAMPPR List <del>\$65</del>

Available in Silver Only. Components allow you to edge mount Borders panels to eliminate the need to drill into worksurface.

MODEL #	QTY	DESCRIPTION	DIMENSIONS	LIST
PL143	2	Credenza Shell	71"W x 24"D	<del>\$609.00 ea.</del>
PL114	2	Combo lateral file	31"W x 22"D	<del>\$1,383.00 ea.</del>
PL144OH	2	Open Hutch	71"W x 15"D x 36"H	<del>\$873.00 ea.</del>
PL44SGD	2	Silver Glazed Door (set of 2)		<del>\$369.00 ea.</del>
PLT2472	2	Main Desk Top	24"D x 72"W	<del>\$399.00 ea.</del>
WS323IB	2	Electric Height Adjustable Table Base		<del>\$1,499.00 ca.</del>
PBP24	6	24"H Post		<del>\$179.00 ea.</del>
PB21224ACR	2	24" Desk Mount Panel Acrylic	24"W x 12"H	<del>\$129.00 ea.</del>
PB21224VISC311	2	24" Desk Mount Panel Visconti	24"W x 12"H	<del>\$129.00 ea.</del>
PB21271ACR	2	71" Desk Mount Panel Acrylic	71"W x 12"H	<del>\$389.00 ea.</del>
PB21271VISC311	2	71" Desk Mount Panel Visconti	71"W x 12"H	<del>\$359.00 ea.</del>
PBPOFFCLAM	2	Post Offset Clamp Mount		<del>\$68.00 ea.</del>
PBPPL	6	Post Plate		<del>\$30.00 ea.</del>
GBM1769	2	Glass Tack Board	17"H x 69"W	<del>\$463.00 ea.</del>

### Training Room

PLT2466 (4), PLTPOSTLEG (8), PBP24 (16), PB21224ACR (16), PB21266ACR (8), PLT60MS (4), PBPOFFCLAMPPR (4), PBPPLATE (16) *List \$11,960* 

Excluding seating and accessories



### "L" Workstation

PLT3072 (1), PLT2460 (1), PBP24 (3), PLTLEGU30NB (2), PLTLEGU24NB (1), PLTCBBSINGLE (3), PLTRBB (1), PLTADJMDB4872 (1), PLTADJRB6072 (1), PB21230ACR (1), PB21271ACR (1), PB21230VISC311 (1), PB21271VISC311 (1), PBPOFFCLAMPPR (1), PBPPLATE (3), PL1007 (1) *List \$4,634* 

Excluding seating and accessories

50 Pricing subject to change

**Desk Mounted Panels:** 

### Acrylic Panels with Black or Silver Frame

PB21224ACR	24"W x 12"H w/Filler Panel
PB21230ACR	30"W x 12"H w/Filler Panel
PB21236ACR	36"W x 12"H w/Filler Panel
PB21242ACR	42"W x 12"H w/Filler Panel
PB21248ACR	48"W x 12"H w/Filler Panel
PB21260ACR	60"W x 12"H w/Filler Panel
PB21266ACR	66"W x 12"H w/Filler Panel
PB21271ACR	71"W x 12"H w/Filler Panel

### **Visconti Fabric Panels**

**Dark Gray Panels** 

PB21224GRY

PB21230GRY

PB21236GRY

PB21242GRY

PB21248GRY

PB21260GRY

PB21266GBY

PB21271GRY

with Black or Silver Frame

### with Black or Silver Frame

PB21224VISC311	24"W x 12"H w/Filler Panel
PB21230VISC311	30"W x 12"H w/Filler Panel
PB21236VISC311	36"W x 12"H w/Filler Panel
PB21242VISC311	42"W x 12"H w/Filler Panel
PB21248VISC311	48"W x 12"H w/Filler Panel
PB21260VISC311	60"W x 12"H w/Filler Panel
PB21266VISC311	66"W x 12"H w/Filler Panel
PB21271VISC311	71"W x 12"H w/Filler Panel

Visconti

LIST

\$129.00 \$169.00

\$189.00 \$229.00

\$269.00

\$329.00

\$349.00 \$389.00

LIST

\$129.00 \$149.00

\$189.00

LIST

<del>\$219.00</del> \$249.00 PL166(2), PBP12(6), PBP24(5) \$309.00 List \$6,968 \$329.00

\$359.00 Excluding accessories

### "U" Workstation

PL163(2), PL145(2), PL195, PL166, PL112, PB21236ACRSIL(4), PB21224ACRSIL, PB21248ACRSIL(2), PBTR36, PBTR48, PBP12(12) List \$7,682

Excluding seating and accessories

Divide	r Posts Stocke	ed in Black and Silver	LIST
PBP12	Support Post	12"H	<del>\$99.00</del>
PBP24	Support Post	24"H	<del>\$179.00</del>
PBP36	Support Post	36"H	\$299.00
Straig	ht Transaction	Tops	LIST
PBTR30		12" x 30"	<del>\$159.00</del>
PBTR36		12" x 36"	<del>\$199.00</del>
PBTR48		12" x 48"	<del>\$259.00</del>
PBTR60		12" x 60"	<del>\$289.00</del>
PBTR66		12" x 66"	<del>\$309.00</del>
PBTR71		12" x 71"	<del>\$329.00</del>
Corne	r Transaction 1	ops (Specify L or R)	LIST
*PBTC30	)L/R	12" x 30"	<del>\$199.00</del>
*PBTC36	SL/R	12" x 36"	<del>\$239.00</del>
*PBTC66	SL/R	12" x 66	<del>\$319.00</del>
*PBTC71	IL/R	12" x 71"	<del>\$349.00</del>

\*Sold individually - 2 tops needed to complete corner







WorkSimpli



### Polyethylene Terephthalate (PET) Panels

These tackable fabric panels are just for you. They come in two very great, distinctive colors guaranteed to match virtually any office setting. They are great to use in single or multi-user workstations. Our PET panels features an eco-friendly, UV-resistant, scratch resistant, flatness and abrasion resistant, color stable technology, and light weight material. These (PET) panels are acoustic and also offer a partial sound barrier. When privacy and functionality are your concerns they come in Ash Gray and Dark Gray and are easily desk mounted for your convenience.

PET Panel	Dividers	LIST
	Dividers	LIST
PLTPETP1524	15" x 24"	<del>-\$69.00</del>
PLTPETP1530	15" x 30"	<del>\$79.00</del>
PLTPETP1536	15" x 36"	<del>-\$89.00</del>
PLTPETP1542	15" x 42"	<del>-\$99.00 -</del>
PLTPETP1548	15" x 48"	<del>\$109.00</del>
PLTPETP1554	15" x 54"	<del>\$119.00</del>
PLTPETP1566	15" x 66"	<del>\$149.00</del>
PLTPETP2424	24" x 24"	<del>-\$99.00 -</del>
PLTPETP2430	24" x 30"	<del>-\$129.00-</del>
PLTPETP2436	24" x 36"	<del>\$149.00</del>
PLTPETP2442	24" x 42"	<del>\$159.00</del>
PLTPETP2448	24" x 48"	<del>\$169.00</del>
PLTPETP2454	24" x 54"	<del>\$179.00</del>
PLTPETP2466	24" x 66"	<del>\$239.00</del>

SHL

Available in Dark Gray (GP04) and Ash Gray (GP03).

Dark Grav

GP04

### Features:

- Desk Top Mountable (1/2")
- 1/4" Thick
- Tackable

Partial Sound Barrier


LIST

\$69.00

<del>\$79.00</del>

\$99.00

Lightweight





- A. PLTSDTMB. PLTSBUDMSGLC. PLTSBUDMDUAL
- Universal Desk Mount Screen Bracket (pair) Edge Mount Screen Bracket (pair) Dual Desk Mount Screen Bracket (pair)
- B. Dark Gray GP04 B. Ash Gray GP03

**Color Options:** 

Ash Gray GP03

Stocked in Black and Silver. Sold and Priced in Pairs.



Our Privacy Screens/Modesty Panels can be mounted above or below most worksurfaces with our designer mounting brackets. Acrylic and fabric options to suit the modern environment.

See pages 20-23 for the complete list of PL components and page 44-46 for the complete list of Elements components.


Acrylic Priva	cy Dividers	LIST
PLTAP1524S	24W" x 15"H	<del>\$199.00</del>
PLTAP1530S	30W" x 15"H	<del>\$209.00</del>
PLTAP1536S	36W" x 15"H	<del>\$219.00</del>
PLTAP1542S	42W" x 15"H	<del>\$229.00</del>
PLTAP1548S	48W" x 15"H	<del>\$249.00</del>
PLTAP1554S	54W" x 15"H	<del>\$259.00</del>
PLTAP1566S	66W" x 15"H	<del>\$279.00</del>

Can be mounted above or below worksurfaces.









### Panel Mounting Brackets

A. PLTSDTM	ι
B. PLTSBUDMSGL	E
C. PLTSBUDMDUAL	0

 Universal Desk Mount Screen Bracket (pair)
 \$69.00

 Edge Mount Screen Bracket (pair)
 \$79.00

 Dual Desk Mount Screen Bracket (pair)
 \$99.00

Stocked in Black and Silver. Sold and Priced in Pairs. LIST

### WorkSimpli

### PL Workstations

PL183(7), PL109(7), PL166(4), PLTLEGU24NB(4), PLTCBBSINGLE(4), PLT2472(4), PLTRETSUPPORT(4), SP4224(4), SP4236(5), SP3-42(2), SPCAP42(4) List \$32,319

### Create Your Spaces with this high quality and affordable Panel System. Improve privacy and

productivity while creating the flexible, professional and open space you're after. The PL laminate and Elements components can be used in conjunction with these panels to create functional, private workstations.

See pages 20-23 for the complete list of PL components and page 44-46 for the complete list of Elements components.



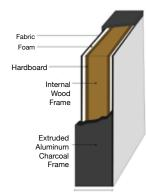
### **Double Workstation**

PL182L, PL182R, PL166(2), PL192(2), SPG6636(6) SP4236(4), SP2-66, SPCAP42(3), SPCAP24(3), SP3-66 *List<del>\$10.192</del>* 

Overall Dimensions 106"W x 71"D x 66"H



### Single Panel + Support Feet



2 1/4"



SPACEMAX IS AN AFFORDABLE heavy duty commercial grade panel system to be used as room dividers or in a desk wrap applications. Easy to install, easy to reconfigure and a stylish contemporary design make SpaceMax a welcome addition to any office environment.

### Features

- 2 1/4" thick Aluminum frame construction provides outstanding strength and durability
- Installation and reconfigurations are quick and easy with SpaceMax's EZLOCK connection system
- Stylish contemporary design
- Stocked in upgraded designer fabric



SpaceMax's 2 1/4" Aluminum frame provides outstanding strength and durability.



Installation and reconfigurations are easy with SpaceMax's EZLOCK connection system.



Featuring a stylish contemporary trim, SpaceMax is a welcome addition to any office environment.



U	pl	hol	ste	erec	ΊP	an	e	S

MODEL #	DESCRIPTION	LIST
SP6624	24"W x 66"H	<del>\$512.00</del>
SP6630	30"W x 66"H	<del>\$571.00</del>
SP6636	36"W x 66"H	<del>\$617.00</del>
SP6642	42"W x 66"H	<del>\$687.00</del>
SP6648	48"W x 66"H	<del>\$754.00</del>
SP6660	60"W x 66"H	<del>\$878.00</del>
SP6666	66"W x 66"H	<del>\$935.00</del>
SP6672	72"W x 66"H	<del>\$1,039.00</del>
SP4224	24"W x 42"H	<del>\$409.00</del>
SP4230	30"W x 42"H	<del>\$454.00</del>
SP4236	36"W x 42"H	<del>\$511.00</del>

### Glazed VIEW-through Panels

MODEL #	DESCRIPTION	LIST
SPG6624	24"W x 66"H	<del>\$608.00</del>
SPG6630	30"W x 66"H	<del>\$666.00</del>
SPG6636	36"W x 66"H	\$754.00

### Accessories

MODEL #	DESCRIPTION	LIST
SP2-42	2 Way Corner Connector 42	" <del>\$99.00</del>
SP2-66	2 Way Corner Connector 66	" <del>\$139.00</del>
SP3-42	3 Way T Connector 42"	<del>\$129.00</del>
SP3-66	3 Way T Connector 66"	<del>\$198.00</del>
SP4-42	4 Way + Connector 42"	<del>\$119.00</del>
SP4-66	4 Way + Connector 66"	<del>\$199.00</del>
SPCAP-24	End Cap for Panel	<del>\$29.00</del>
SPCAP-42	End Cap for Panel	<del>\$39.00</del>
SPCAP-66	End Cap for Panel	<del>\$49.00</del>
SPBASE	Support Foot (Sold Indiv.)	<del>\$83.00</del>
SPWM-42	Wall Mount Kit	<del>\$106.00</del>
SPWM-66	Wall Mount Kit	<del>\$142.00</del>
STB	Panel Top Tie Bracket	<del>\$15.00</del>
SPPG24	24" Pole Cover for	<del>\$29.00</del>
	66" Pole Connected to	
	42" Panel	

### **Finishes**

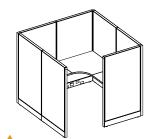


Fabric: Fabric: Pewter Pewter/ Glazed

Frame: Charcoal

### 🖰 WorkSimpli





### 6'x6' Single Starter

### List <del>\$10,259</del>

- 67"H Fabric Panel (6)
- 67"H Powered Fabric
   Panel (1)
- Electrical with Duplexes (1) Circuit 1 & (1) Circuit 4
- Corner Worksurface (1)
- Straight Worksurface (2)
- Straight Connector (3)
- 2 Way Connector (3)
- 144" Power infeed
- Panel Finish End (2)

### Features:

- 2" Monolithic Panel
- High Pressure Laminate
   Worksurfaces
- Silver Metal Storage Units
- 11/8" Worksurface

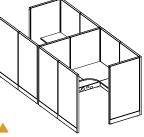


### 6'x6' Single Addon WSSIADSGB List \$8,069

- 67"H Fabric Panel (4)
- 67"H Powered Fabric
- Panel (1)
  Electrical with Duplexes (1) Circuit 1 & (1) Circuit 4
- Power Pass through Jumper 66" (1)
- Corner Worksurface (1)
- Straight Worksurface (2)
- Straight Connector (2)
- 2 Way Connector (1)
- 3 Way Connector (1)
- Panel Finish End (1)

### Electrical

- 8 Wire / 4 Circuit UL listed system
- Ceiling infeed (included in Starter Kits)
- Jumper (included in Addon Kits)



### 6' x 6' Double Starter

WSDBSTSGB List <del>\$16,999</del>

- 67"H Fabric Panel (11)
- 67"H Powered Fabric Panel (1)
- Electrical with Duplexes (2) Circuit 1 & (2) Circuit 4
- Corner Worksurface (2)
- Straight Worksurface (4)
- Straight Connector (5)
- 2 Way Connector (2)
- 3 Way Connector (2)
  - 144" Power infeed
- Panel Finish End (4)



### 6'x6' Double Addon

WSDBADSGB

- 67"H Fabric Panel (7)
  67"H Powered Fabric Panel (1)
- Panel (1) Electrical with Duplexes (2) Circuit 1 & (2) Circuit 4
- Power Pass through Jumper 66" (1)
- Corner Worksurface (2)
- Straight Worksurface (4)
- Straight Connector (3)
- 2 Way Connector (2)
- 4 Way Connector (1)
- 3 Way Connector (1)
- Panel Finish End (2)

### Finish Stock:

### Fabric: Frame: Surface

Silver

Fabric: Gray

Surface: Boardwalk



### **Double Station**

Includes: 6' x 6' Single starter (1) and 6' x 6' Single addon (1)









**Quad Station** Includes: 12' x 6' Double Starter (1) and 12' x 6' Double add-on (1)

### **ADDITIONAL ITEMS**



### Supported **BBF** Pedestal

**WSBBFSIL** List \$1,035

Support Pedestal BBF Metal Square Front



Painted Metal Flipper Door **WSFPDSIL** 

List \$612 Metal Flipper Door

Unit - 36"

### **CEILING FEED OPTIONS**

\*\*E. WSTEIZ0000

Power Pole, 1 way 67"

List <del>\$299</del>

List <del>\$529</del>

List <del>\$79</del>

List <del>\$79</del>

G. WSOR2000

Receptacle line 2

H. WSOR3000

Receptacle line 3

- 118"H

\*A. WSTEPP3500 Power Pass Through Jumper 35" List \$169

B. WSTT2C6700 Connector, 2 way 90 67" List \$319

C. WSTT3C6700 Connector, 3 way 90 67" List \$369

D. WSTT4C6700 Connector, 4 way 90 67" List \$319

\*Extends power to end of panel when adding power ceiling feed to add-on unit.

\*\*Connects power ceiling feed to power pass through.



57





### Axis

Axis is designed with dynamic and functional focus which the main characteristic is easy access to power and data thanks to the power beam virtually eliminating clutter in the workspace.



### **Kios**

Kios offers a design with great flexibility to adapt highly functional and independent workstations. With a tray system below the worksurface to hide and distribute power and data wiring, Kios will always look great.







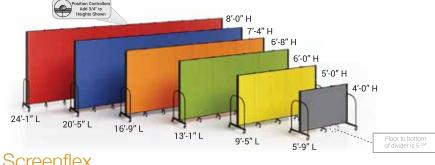




Modern and innovating monolithic panel system. Among its outstanding features, you can find the integration of a metal frame, floor to ceiling design up to 110 inches, sliding door, power at surface height and a renewed storage system to complement its contemporary design.



Pricing subject to change.



Height

6'-8"

SOCFSL683

90 lbs.

\$1,799

SOCFSL685

111 lbs.

\$2,269

SOCFSL687

132 lbs.

\$2,753

SOCFSL689

153 lbs.

\$3,223

SOCFSL6811

174 lbs.

\$3 705

SOCFSL6813

195 lbs.

4 177

7'-4'

SOCFSL743

90 lbs.

\$2.007

SOCFSL745

121 lbs.

\$2.504

SOCFSL747

143 lbs.

\$3,015

SOCFSL749

165 lbs.

\$3.513

SOCFSL7411

187 lbs

\$4 023

SOCFSL7413

209 lbs.

4 522

6'

SOCFSL603

86 lbs.

\$1,619

SOCFSL605

107 lbs.

\$2,076

SOCFSL607

128 lbs.

\$2,518

SOCFSL609

149 lbs.

\$2.960

SOCFSL6011

170 lbs.

\$3 415

SOCFSL6013

191 lbs.

<u>\$3 850</u>

### **Screenflex Room Dividers**

⊿'

SOCFSL403

72 lbs.

\$1.37

SOCFSL405

87 lbs.

\$1.759

SOCFSL407

102 lbs.

\$2,145

SOCFSL409

117 lbs.

\$2.531

SOCFSL4011

132 lbs.

\$2.916

SOCFSL4013

147 lbs.

<u> 202 22</u>

Ships fully assembled.

Length 5'-9"

(3 panel divider)

9'-5"

(5 panel

divider)

13'-1" (7 panel

divider

16'-9"

(9 panel

divider)

20'-5"

(11 panel divider)

24'-1"

(13 panel divider)

60



Screenflex Room Dividers are sound absorbing panels with full length hinges. The dividers are tack-able panels and include self leveling casters and a stable wide steel frame. Designer fabrics are treated with Scotchgard<sup>™</sup>. Ships fully assembled.

5'

SOCFSL503

79 lbs.

\$1,481

SOCFSL505

97 lbs.

\$1,896

SOCFSL507

115 lbs.

\$2,310

SOCFSL509

133 lbs.

\$2 726

SOCFSL5011

151 lbs.

\$3 167

SOCFSL5013

169 lbs.

\$3 567

Position Controllers Secure Panels in Place	Panels are Tackable and Sound Absorbing
22	29 1/4" WIDE STEEL SUPPORT FRAME
Innovative Self-	Low Center-of-Gravity

8'

SOCFSL803 104 lbs.

\$2.226

128 lbs.

\$2,768

SOCFSL807

152 lbs.

\$3,306

176 lbs.

\$3.830

SOCFSL8011

200 lbs

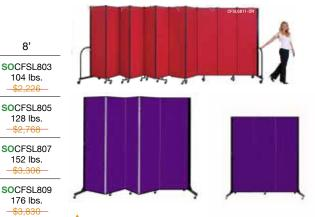
\$4 369

SOCFSL8013

224 lbs.

1 20/





### **Light Duty Room Dividers**

Screenflex quality in an economical divider. Recommended for light usage scenarios. 1 height, 2 lengths.

MODEL #	DESCRIPTION	DIMENSION	LIST
*SOBFSL683	3 Panel -60lbs.	5'-9"L x 6'-5"H	\$902.00
*SOBFSL685	5 Panel - 75lbs.	9'-5"L x 6'-5"H-	\$1.193.00

\*Ships flat and requires minimal assembly.



### **Display Towers**

Display art or any project with three or six winged display towers. Two heights, 30 colors to choose from.

MODEL #	DESCRIPTION	DIMENSION	LIST
SOCDS603	3 Panel - 35lbs.	5'-9"H	<del>\$967.00</del>
SOCDS683	3 Panel -40lbs.	6'-5"H	<del>\$1,093.00</del>
SOCDS606	6 Panel -60lbs	5'-9"H	<del>\$1,668.00</del>
SOCDS686	6 Panel -65lbs.	6'-5"H	<del>\$1,881.00</del>

Ships fully assembled.

### **Clear Dividers**

The perfect choice where "Division with Vision" is desired! Made with 3/16" acrylic panels.

MODEL #	DESCRIPTION	DIMENSION	LIST	
*SOCRD1	1 Panel -55lbs.	3'-4"L x 6'-2"H	<del>-\$1,061.00</del>	
SOCRD3	3 Panel - 120lbs.	10'-0"L x 6'-2"H	<del>\$2,970.00</del>	
*Ships flat and requires minimal assembly.				






## Height Adjustable Tables

V

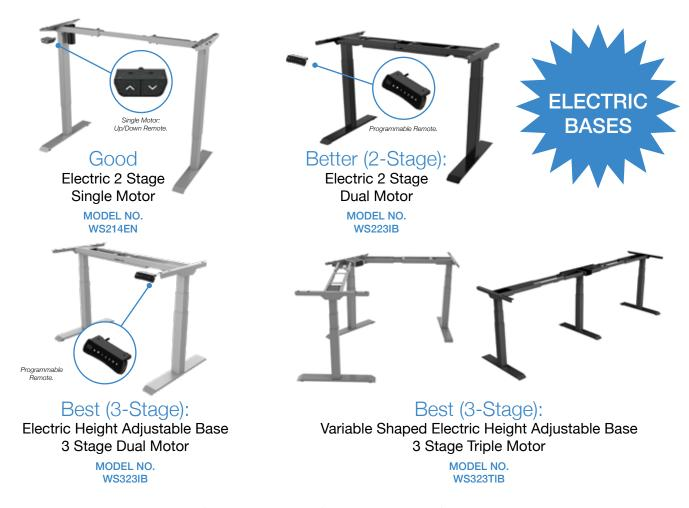
The human body is designed for standing, not sitting. That's why sitting for prolonged periods of time can cause many problems. Muscle strain, neck and back stiffness, and lack of circulation can result in loss of productivity. Electrical Height Adjustable Tables can help promote a healthier and more efficient workplace.



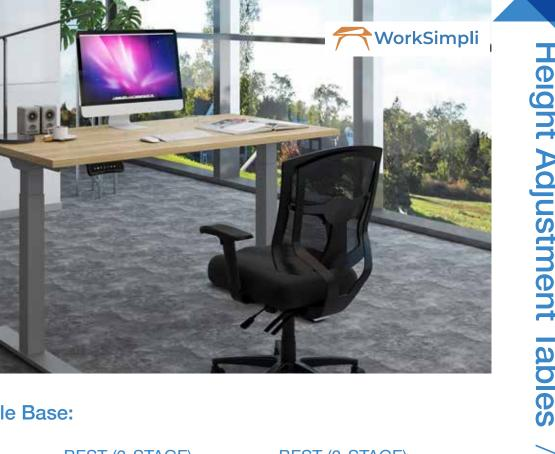
WorkSimpli

REENGUARD\*

Best | 3-Stage Adjustable L Shape



Tables	Height Range	Weight Range	Additional Features
GOOD: Electric 2 Stage Single Motor	28" to 47.6"	154 lbs.	Two button remote; Single Motor.
<b>BETTER (2-Stage):</b> Electric 2 Stage Dual Motor	27.2" to 46.5"	220 lbs.	2 Stage; Dual Motor; AntiCollision; Programmable remote.
<b>BEST (3-Stage):</b> Electric Height Adjustable Base 3 Stage Dual Motor	22.8" to 48.4"	275 lbs.	3 Stage; Dual Motor; AntiCollision; Programmable remote.
BEST (3-Stage): Variable Shaped Electric Height Adjustable Base 3 Stage Triple Motor Can adjust 90, 120, and 180 Degree Configurations	22.8" to 48.4"	330 lbs.	3 Stage; Triple Motor; AntiCollision; Programmable remote
Available Base Finishes: Black Sliver			Holeless Column Design Now Available! Good/Better   2-Stage Best   3-Stage



### Choose Your Table Base:

LIST

LIST

\$129

All stocked in Black and Silver.

### GOOD

**GREENGUARD**®

### **Electric 2 Stage**

Single Motor	
WS214EN	

\$849 Accommodates 39.4" to 63" wide tops; Stocked in Black and Silver; Feet Included; Two Button Remote

### **BETTER (2-STAGE)**

### **Electric 2 Stage Dual Motor**

**WS223IB** 

\$1,349 Accommodates 47.2" to 78.7" wide tops; Programmable Remote included; Feet included; Stocked in Black, and Silver.

### Optional 24" Feet (shown right)

### WSHATFEET

For use with 24"Depth worksurfaces; For use with bridges; tight configurations; or certain benching applications. Stocked in Black and Silver.

For use with WS223IB, WS323IB, WS323TIB

### **Available Base Finishes:**



### **BEST (3-STAGE)**

### **Electric Height Adjustable Table Base 3 Stage Dual Motor** LIST

### WS323IB

\$1,499 Accommodates 47.2" to 78.7" wide tops; Programmable Remote included; Feet included; Stocked in Black and Silver.

### Optional 24" Feet (shown below)

### WSHATFEET24

For use with 24"Depth worksurfaces; For use with bridges; tight configurations; or certain benching applications. Stocked in Black and Silver.

\$129

For use with WS223IB, WS323IB, WS323TIB

### **BEST (3-STAGE)**

### Variable Shaped Electric Height **Adjustable Base**

### **3 Stage Triple Motor** LIST

### WS323TIB

\$2,299 Accommodates 48" to 78" wide tops; Programmable Remote included; Feet included. Stocked in Black and Silver.

90 Degree: 51.2" to 74.8" (2 sides)

120 Degree: 43.3" to 70.9"

180 Degree: 66.9" to 114.2"



### WorkSimpli

REENGUARD



### Choose Your Table Top:

_aminate Tops	LIST
24" x 48"	<del>\$310.00</del>
24" x 60"	<del>\$359.00</del>
24" x 66"	<del>\$359.00</del>
24" x 72"	<del>\$399.00</del>
30" x 48"	<del>\$349.00</del>
30" x 60"	\$449.00
30" × 66"	<del>\$469.00</del>
30" x 72"	<del>\$489.00</del>
36" x 72"	<del>\$579.00</del>
	24" × 60" 24" × 66" 24" × 72" 30" × 48" 30" × 60" 30" × 66" 30" × 72"



### Freestanding Pedestal CPSBF *List* <del>\$698</del>

Available in Black and Silver.

Available Cushion Fabrics: PLCUSH1522

List \$199 Fabric options for CPSBF: *Gray and Celestial Blue.* 





Mini Hanging Pedestal CMPBF List \$594 Box/File Pedestal with top holes for mounting with bracket below.

CMPHBUSB List \$229 Box/File Hanger Braket w/USB port.

### Available Standard Top Finishes:






Under Table Wire Racks PLTPWM18 *List <del>\$49</del>* 



Expandable Wire Management Snake CMS05 *List<del>\$103</del>* 







### Introducing the Executive Laminate Height Adjustable Desk.

Get the executive desk look with today's ergonomic benefits. WorkSimpli Electrical Height Adjustable Tables can help promote a healthier and more efficient workplace.

### Features:

- 3 mil PVC Tough Edge on all exposed edges
- Coordinating or contrasting top and desk base finishes
- Cord management



### A. 30" x 72" Worksurface Top

### PLT3072 List <del>\$489</del>

Available in Espresso, Modern Walnut, Newport Gray, and Aspen.

### B. Deluxe Electric Height Adjustable Desk Base

### PLTHATEP30MOD72 List \$<del>3,099</del>

Includes End Panels, Modesty Panel and 3 Stage 2 Motor adjustable Height Base, no feet.

Features 3 stage legs, dual motors. Height range with top 48" to 78". Weight rating 330 lbs. Basic remote. Adjustable glides. Laminate base available in Espresso, Modern Walnut, Newport Gray, and Aspen. Height adjustable legs available in Black and Silver.



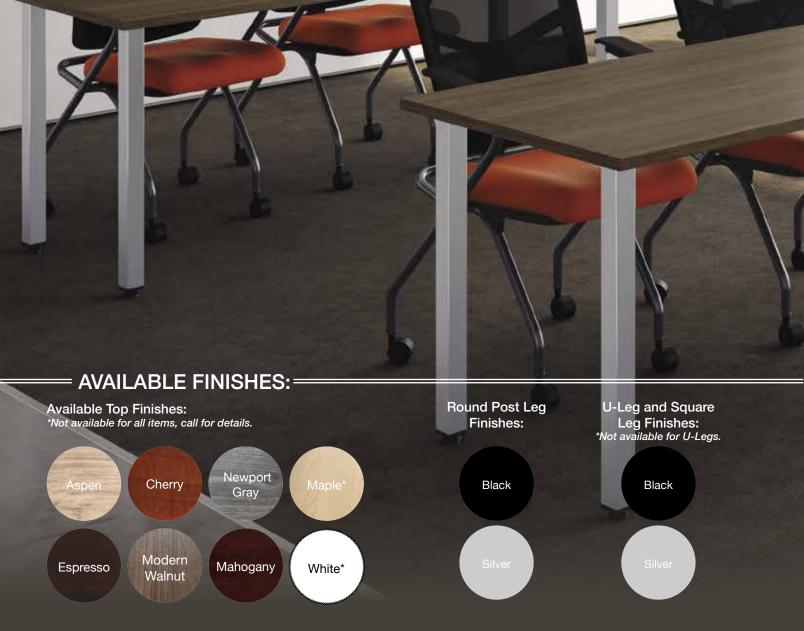
Available Desk + Top Finishes:



### Available Base Finishes:



Coordinates with all Classic & Elements Laminate casegoods see pages 44-46. Many other configurations are available. Contact your sales representative for details.



# Tables + Presentation

1 100 100

### **Training Room Tables**

Looking for an economical solution to address your boardroom, training and seminar needs?

Our training room tables are stocked in contemporary color laminates with 3mil Dura-Edge detailing. These tables not only provide flexibility and durability but will bring style and warmth to the workplace.

### WorkSimpli

Budget Flip Top Tables are an affordable, highly modular system of freestanding tables which can be configured together to address all your meeting and training room needs. Stocked in contemporary color laminates with 3-mil Dura-Edge detailing. The Flip Top nesting feature allows storage in much less space than normal tables. These tables provide flexibility and durability while bringing style and warmth to the workplace.





Training Table Workstation PLT2472(6), PBF72(6) List <del>\$6,528-</del>

Excludes seating and accessories



**TREENGUARD** 







Ideal for classroom, meeting and institutional applications, these heavy duty flip top tables provide flexibility and convenience at an outstanding price. Featuring a quick response lever and locking casters these tables are designed so they may be nested together for easy storage. Tops are available in a variety of finishes; bases available in black and titanium.

Flip Top Nesting Tables PLT2472(6), PTLF72(6) List \$8,358

Excludes Seating and Accessories







 Flip Top Nesting Table PLT2472, PTLF72, PTLFMOD72 List \$1,462



▼ Flip Top Nesting Table PLT2460, PTLF60, PTLFMOD60 List \$1,342

# TABLES + PRESENTATION / Flip Top Nesting Tables

### Flip Top Nesting Tables:

PLT2448       48"W × 24"D       \$319.00         PLT2460       60"W × 24"D       \$359.00         PLT2472       72"W × 24"D       \$399.00         PLT3048       48"W × 30"D       \$349.00         PLT3060       60"W × 30"D       \$349.00         PLT3066       66"W × 30"D       \$449.00         PLT3072       72"W × 30"D       \$449.00         PLT3072       72"W × 30"D       \$449.00         PLT3066       66"W × 30"D       \$449.00         PLT3072       72"W × 30"D       \$449.00         PLT3072       72"W × 30"D       \$469.00         PTLF48       for use with 48" top for use with 60" top for use with 72" top       \$759.00         PTLF72       for use with 72" top       \$904.00         Modesty Panels       LIST
PLT2466       66"W x 24"D       \$399.00         PLT2472       72"W x 24"D       \$399.00         PLT3048       48"W x 30"D       \$349.00         PLT3060       60"W x 30"D       \$449.00         PLT3066       66"W x 30"D       \$449.00         PLT3072       72"W x 30"D       \$449.00         PLT3072       72"W x 30"D       \$449.00         PLT3072       72"W x 30"D       \$469.00         PTLF48       for use with 48" top       \$759.00         PTLF60       for use with 70" top       \$639.00         PTLF72       for use with 72" top       \$904.00
PLT2472       72"W x 24"D       \$399.00         PLT3048       48"W x 30"D       \$349.00         PLT3060       60"W x 30"D       \$449.00         PLT3066       66"W x 30"D       \$449.00         PLT3072       72"W x 30"D       \$449.00         PLT3072       72"W x 30"D       \$469.00         PTI3072       72"W x 30"D       \$469.00         PTLF30       for use with 48" top for use with 60" top       \$759.00         PTLF60       for use with 72" top       \$904.00
PLT3048       48"W x 30"D       \$349.00         PLT3060       60"W x 30"D       \$449.00         PLT3066       66"W x 30"D       \$469.00         PLT3072       72"W x 30"D       \$469.00         Bases       LIST         PTLF48       for use with 48" top for use with 60" top       \$759.00         PTLF72       for use with 72" top       \$904.00
PLT3060         60"W x 30"D         \$449.00           PLT3066         66"W x 30"D         \$469.00           PLT3072         72"W x 30"D         \$489.00           Bases         LIST           PTLF48         for use with 48" top for use with 60" top PTLF72         \$759.00           PTLF72         for use with 72" top         \$904.00
PLT3066 PLT3072         66"W x 30"D 72"W x 30"D         \$469.00 \$489.00         Laminate Tops           Bases         LIST           PTLF48 PTLF60 PTLF72         for use with 48" top for use with 60" top for use with 72" top         \$759.00 \$639.00
PLT3072     72"W x 30"D     \$489.00     Laminate Tops       Bases     LIST       PTLF48     for use with 48" top     \$759.00       PTLF60     for use with 60" top     \$639.00       PTLF72     for use with 72" top     \$904.00
Bases     LIST       PTLF48     for use with 48" top for use with 60" top PTLF72     \$759.00 \$639.00 for use with 72" top
Bases     LIST       PTLF48     for use with 48" top       PTLF60     for use with 60" top       PTLF72     for use with 72" top
BasesLISTModesty PanelPTLF48for use with 48" top\$759.00PTLF60for use with 60" top\$639.00PTLF72for use with 72" top\$904.00
PTLF60     for use with 60" top     \$639.00       PTLF72     for use with 72" top     \$904.00
PTLF60     for use with 60" top     \$639.00       PTLF72     for use with 72" top     \$904.00
Modesty Panels
Lion Lion
PTLFMOD48 for 48" base \$109.00
PTLFMOD60 for 60" base \$129.00
PTLFMOD72 for 72" base \$159.00
For use with 24"D and 30" D Tops.
Flip Top Nesting Table with Modesty Panel

### Budget Flip Top Nesting Tables:

Bases		LIST
PBF48	for use with 48" top	<del>\$565.00</del>
PBF60	for use with 60" top	<del>\$539.00</del>
PBF72	for use with 72" top	<del>\$689.00</del>

For use with 24"D Tops only



### **FINISHES:**

Available Top Finishes: \*Not available for all items, call for details.



### Hardware:

Ganging Hardware		LIST
PLTGC	Ganging Hardware Includes 1 bar and 2 thumb screws	<del>\$49.00 ea.</del>
PLTTS	Thumb Screws (Pack of 4)	<del>\$15.00 per</del> <del>pack</del>



### **Base Finishes:**

\*For deluxe base only \*\* For budget base only



70



#### **Double Sided Training Tables**

PLT2460(4), PLTLEGU48(4), PLTADJMDB4872(4), PLTCBBSINGLE(8) List \$4,020

**Modesty Panels** 

Excluding Seating and Accessories

#### **Training Tables**

PLT2472(3), PLTPOSTLEGBLK(6), PLT72MS(3), **PLTLMP66 (3)** List \$3,374



PLTLMP54 Laminate Modesty Panel 54" PLTLMP60 Laminate Modesty Panel 60" PLTLMP66 Laminate Modesty Panel 66"

\$209.00
φ <u>2</u> 09.00
\$219.00
\$229.00
\$229.00
<del>\$229.00</del> <del>\$239.00</del>

Includes brackets for installation.

A listing of Legs and Support Beams can be found on page 76.





#### Training Table Workstation

PLT2460(6), PLTTLEG24BLK(12), **PLTCS(12)**, List \$6,270

PLTCS-Set of two casters



#### **Deskmount Power Module** PLTDTPM2U2EGWHT, PLTDTPM2U2EGBLK List \$399

A clean modern look to provide easy power access. Available in black and white. Mounts in 3 positions. Surface/grommet/or clamp. Daisychain compatable. See page 162.

71

#### WorkSimpli

#### **Conference Tables**

Half Boat Shaped Table Tops (1.5" Thick)		LIST
PL237THALF	60"W x 33-48"D	\$762.00
PL238THALF	72"W x 33-48"D	\$1,043.00

#### **Polished Steel Bases** LIST PLTRBBASE23BRU \$551.00 PLTRBPOST41 \$232.00

Two bases needed for each Half Boat Shaped Table Top, as shown.

#### Square Laminate Table with

Tall Cube Base		LIST
PL139T	48"W x 48"D	\$699.00
PLCUBED2040	41"H	\$599.00

#### **Multipurpose Tables**

Laminate Tops (1" Thick)		LIST
PLT3048	30" x 48"	<del>\$349.00</del>
PLT3060	30" × 60"	\$449.00
PLT3066	30" × 66"	<del>\$469.00</del>
PLT3072	30" x 72"	\$489.00
PLT3672	36" x 72"	<del>\$579.00</del>

#### More tops shown on page 75.

U legs Bases	LIST
PLTLEGU24NB41	<del>\$269.00</del>
PLTLEGU48NB41	\$449.00
PLTLEGU4860ILCMB41H	\$799.00
PLTLEGUHALF41H	<del>\$279.00</del>

Beams & brackets needed for proper assembly see page 45

Desk Beam Supports		LIST
PLTADJMDB4872	Adjustable main desk beam, Adjusts 48"-72"	<del>\$149.00</del>
PLTMDB72COVER	Main desk beam cover	<del>\$99.00</del>

#### **Connector Beam Brackets** LIST



desk beam support and "U" Leg

\$49.00









Laminate Counter Height Tables boasts an attractive and durable laminate surface with PVC DuraEdge detailing that makes these team tables perfect for any application.

Mix and match the table finish with matching or contrasting table top and modesty panel to customize the look that is right for you! Greenguard Certified.



Laminate Counter Height Table PLT3066, PLTMOD4166, PLTEP4130 *List \$1,147* 

White/Newport Gray Combination

#### WORKSTATION SHOWN: PLT3072 (4), PLTMOD4172 (4), PLTEP4130 (4) List <del>\$4,708</del>

White / Aspen Combination Excludes seating and accessories

Tops		
MODEL #	DIMENSIONS	LIST
PLT3060	60"W x 30"D	<del>\$449.00</del>
PLT3066	66"W x 30"D	<del>\$469.00</del>
PLT3072	72"W x 30"D	<del>\$489.00</del>
PLT3672	72"W x 36"D	<del>\$579.00</del>

Tops available in all colors, see page 75 for complete list. Must be ordered to build desk

#### Modesty Panels

MODEL #	DESCRIPTION	LIST
PLTMOD4160	60" Modesty Panel for 41"H Modesty Panel	\$259.00
PLTMOD4166	66" Modesty Panel for 41"H Modesty Panel	<del>\$279.00</del>
PLTMOD4172	72" Modesty Panel for 41"H Modesty Panel	\$289.00
Must be ordered to build desk		

#### End Panels (Sold in Pairs)

MODEL #	DESCRIPTION	LIST
PLTEP4130	41" H End Panel for 30"D Tops (2 Pc/Set)	-\$399.00
PLTEP4136	41" H End Panel for 36"D Tops (2 Pc/Set)	<del>\$469.00</del>
Must be ordered to build desk		

Available Laminate Finishes for Modesty Panels & End Panels:





Table Tops are constructed using the highest quality thermally fused Melamine Laminates and edged with 3 mil PVC Tough Edge providing unparalleled durability and beauty.



#### Cafe Height Table PLT36R, PLTXBM3341BLK List \$668

**Overall Dimensions** 36"R x 42"H Excludes seating

## Conference Table with "X" Base

PLT36R, PLWXB36/42 List <del>\$508</del>

Shown with laminate X-Base.

**Overall Dimensions** 36"R x 29.5"H

#### **FEATURES:**

- Designer look with value pricing
- Wide assortment of top finishes, and base styles

Cafe Height Table

PLT36R, PLTRBPOST41BRU, PLTRBBASE23BRU *List <del>\$1,052</del>* 

**Overall Dimensions** 36"R x 42"H

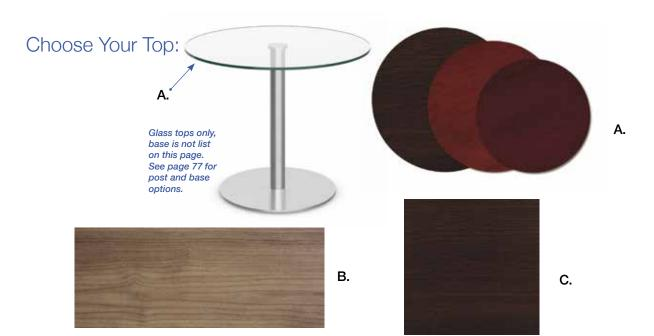
Excludes seating



74







#### Multipurpose Tables

#### A. Round Table Tops—1" Thick (shown above)

MODEL #V	DESCRIPTION	LIST
PLT24R	24" Round Top	<del>\$179.00</del>
PLT30R	30" Round Top	<del>\$199.00</del>
PLT36R	36" Round Top	<del>\$269.00</del>
PLT42R	42" Round Top	<del>\$299.00 -</del>
PLT48R	48" Round Top	<del>\$359.00</del>
PGT24RCLEAR*	24" Glass Round Top	<del>\$565.00</del>
PGT36RCLEAR*	36" Glass Round Top	<del>\$737.00</del>
*Only work with C&I		

\*Only work with C&D on page 77

#### B. Rectangular Table Tops—1" Thick (shown above)

MODEL #	DESCRIPTION	LIST
PLT2460	24" x 60"	\$359.00
PLT2466	24" x 66"	\$399.00
PLT2472	24" x 72"	\$399.00
PLT3060	30" x 60"	\$449.00
PLT3066	30" x 66"	\$469.00
PLT3072	30" x 72"	\$489.00
PLT3672	36" x 72"	<del>\$579.00</del>

#### C. Square Tops—1" Thick (shown above)

MODEL #	DESCRIPTION	LIST
PLT24S	24" Square Top	<del>\$179.00</del>
PLT30S	30" Square Top	<del>\$199.00</del>
PLT36S	36"W x 36"D	\$269.00
PLT42S	42"W x 42"D	<del>\$299.00</del>

#### **Conference Tables**

#### D. Boat Shape Conference Tops—1.5" Thick (not shown)

MODEL #	DESCRIPTION	DIMENSION	LIST
PL235T	6' Boat Shape Top	71"W x 35"D	\$599.00
PL236T	8' Boat Shape Top	95"W x 44"D	<del>-\$790.00-</del>
PL237THALF*	5' Boat Shape Top	60"W x 48"D	<del>-\$762.00</del> -
PL238THALF*	6' Boat Shape Top	71"W x 48"D	<del>-\$999.00-</del>

\*Two PL237THALF and PL238THALF needed to make a 10' or 12' Table

#### E. Racetrack Conference Tops—1.5" Thick (not shown)

MODEL #	DESCRIPTION	DIMENSION	LIST
PL135T	6' Racetrack Top	71"W x 35"D	<del>\$599.00</del>
PL136T	8' Racetrack Top	95"W x 44"D	<del>\$790.00</del>
PL137THALF*	5' Racetrack Top	60"W x 48"D	<del>\$762.00</del>
PL138THALF*	6' Racetrack Top	71"W x 48"D	<del>\$999.00</del>

\*Two PL137THALF and PL138THALF needed to make a 10' or 12' Table

#### F. Square top & extended table adder—1.5" Thick (not shown)

MODEL #	DESCRIPTION	DIMENSION	LIST
PL139T	4 Square Top Section	47.25"W x 47.25"D	\$699.00

Available Finishes: \*Not available for all items, call for details.





#### Metal Legs & Supports:





Square Post Leg

LIST

\$299.00

\$349.00

\$29.00

LIST

LIST

Round Post Leg (sold and boxed in pairs)

#### **U-Legs & Support Beams**

PLTLEGU24NB	U-Leg for 24"D Table Tops	<del>\$219.00</del>
PLTLEGU30NB	U-Leg for 30"D Table Tops	\$249.00
PLTLEGU36	U-Leg for 36"D Table tops	\$389.00
PLTLEGU48	U-Leg for 48"D Table tops	\$399.00
PLTLEGU60	U-Leg for 60"D Table tops	\$439.00
PLTLEGU4860ILCMB	Benching Inset Leg	<del>\$699.00</del>
	Half U Leg	\$199.00
PLTLEGUHALF	Hall U Ley	φ133.00
PLTLEGUHALF	Hall O Leg	φ133.00
PLTLEGUHALF Tall U Leg – Silve		LIST
		• • • • • •
Tall U Leg – Silve	er Only	LIST
Tall U Leg – Silve PLTLEGU24NB41	er Only 24"W X 41"H	LIST \$269.00
Tall U Leg – Silve PLTLEGU24NB41 PLTLEGU30NB41	er Only 24"W X 41"H 30"W X 41"H	LIST \$269.00 \$299.00
Tall U Leg – Silve PLTLEGU24NB41 PLTLEGU30NB41 PLTLEGU48NB41	er Only 24"W X 41"H 30"W X 41"H 48"W X 41"H	LIST \$269.00 \$299.00 \$449.00

Support Beams	LIST	
PLTCBBSINGLE	Connecting Beam Bracket	<del>\$49.00 ea.</del>
PLTADJMDB4872	Adjustable Main desk beam- adjusts 48"-72"	<del>\$149.00</del>
PLTADJRB6072SIL	Adjustable Return Beam— adjusts 60"-72", must use with PLTRBBSIL	<del>\$199.00</del>
PLTRETSUPPORT	Return Support Bracket	<del>\$59.00 ea.</del>

for 36"W and 42"W return tops

**Available Base Finishes:** Not available on all items

Black

PLTTLEG24BLK T Style Leg Base 24" Black PLTTLEG30BLK T Style Leg Base 30" Black \*PLTCS24 Optional Casters (2)

\*Locking and non-locking casters

#### Post Legs & Support Beams

*PLTPOSTLEGBLK	Round Post Leg (Pair), Black	\$207.00
*PLTPOSTLEGSIL	Round Post Leg (Pair), Silver	\$207.00
PLTSQPOSTLEGBLK	Square Post Leg (Single), Black	\$99.00
PLTSQPOSTLEGSIL	Square Post Leg (Single), Silver	\$99.00
PLTSQPOSTLEGWHT	Square Post Leg (Single), White	\$99.00
PLT60MS	Support beam for 60" & 66" tops	<del>\$59.00</del>
PLT72MS	Support beam for 72" tops	<del>\$73.00</del>

\*Sold and boxed in pairs

**T-Leg** 

#### V-Legs & Support Beams

<b>U</b>		-
PLTLEGV2430	V-Leg for 24"D or 30"D Desk tops	\$229.00
PLTLEGV3642	36"W or 42"D	\$297.00
	V-Leg for 36"D desk tops	
PLTLEGV4860	48"W or 60"D	\$363.00
	V-Leg for two 24"D or	
	30"D shared tops	
PLTLEGV417	V-Leg for Round Tops 17"H	\$229.00
PLTLEGVR	Tri-Leg set for Round Tops 36"-48"	<del>\$311.00</del>

76





LIST





#### **Choose Your Base:**







\*Must order post and Round Base Plate



#### A. Laminate X-Bases

MODEL #	DESCRIPTION	LIST
PLWXB36/42	For 36" and 42" Tops	<del>\$239.00</del>
PLWXB48	For 48" Tops	\$299.00

#### B. Cross Bases + Posts Available in Black Only

MODEL #	DESCRIPTION	LIST
PLTXBM24BLK	24" Spread / 29"H	<del>\$329.00</del>
PLTXBM33BLK	33" Spread / 29"H	\$372.00
PLTXBM3341BLK	33" Spread / 41"H	<del>\$399.00    </del>

#### C. Polished Steel Bases\*

MODEL #	DESCRIPTION	LIST
PLTRBPOST19	19"H Post Fits 24", 30" and 36" Tops	<del>\$162.00</del>
PLTRBPOST28	29"H Post Fits 30", 36" and 42" Tops	\$199.00
PLTRBPOST41	41"H Post Fits 30", 36" and 42" Tops	\$232.00
*PLTRBBASE23BRU	23" Spread/Base Round Base	<del>\$551.00</del>

\*(1) required for each post for the Polished Steel Bases.

#### D. X- Bases + Posts in Brushed Steel\*

MODEL #	DESCRIPTION	LIST
PLTXBPOST19BRU	19"H Post Fits 24", 30" and 36" Round Tops	<del>\$197.00</del>
PLTXBPOST28BRU	29"H Post Fits 30", 36", and 42" Round Tops	<del>\$230.00</del>
PLTXBPOST41BRU	41"H Post Fits 30", 36" and 42" Tops	\$344.00
*PLTXBBASE23BRU	23" Spread Fits 24" and 30" Tops	<del>\$572.00</del>
*PLTXBBASE30RU	30" Spread Fits 36" and 42" Tops	<del>\$766.00</del>
t(d) Demoined for a set		

\*(1) Required for each post for the X-Bases in Brushed Steel.

#### E. Cubed Base with Door + Top

MODEL #	DESCRIPTION	LIST
PLCUBED20	25"D x 28"H Cube Base with Door	<del>\$549.00</del>
PLCUBED2040	31"W x 25"D x 41"H Square Base with Door	<del>\$599.00</del>
PL139T	48"W x 48"D Top	\$699.00

F. Palmer House Base

MODEL #	DESCRIPTION	LIST
PLTBTB32BRU	29"H Brushed Steel Base	<del>\$1,099.00 ea.</del>
PLTBTB32BLK	29"H Black Steel Base	<del>\$1,099.00 ea.</del>



78



ck Laminate Conference Tables with Slab Bas

71"W x 35"D

95"W x 44"D

120"W x 48"D

144"W x 48"D

168"W x 48"D

192"W x 48"D

216"W x 48"D

240"W x 48"D

95"W x 44"D

120"W x 48"D

144"W x 48"D

168"W x 48"D

192"W x 48"D

216"W x 48"D

240"W x 48"D

Square Laminate Conference Table with Cube Base

LIST

\$2,172.00

\$3,003.00

\$3,505.00

\$4,087.00

\$4.589.00

\$5,171.00

\$2.338.00

\$3,072.00

\$4,245.00

\$5,358.00

\$5,852.00

\$6,965.00

\$7,459.00

LIST

Laminate Conference Tables **Oval Racetrack Laminate Conference Tables** 

**Oval Racetrack Laminate Conference Tables** 

with Laminate panel base

with Elliptical Style Bases

Elliptical Metal accents: MAH/CHY in Black,

ESP/MWN/WHT/NPG in Silver

PL6OV

PL8OV

PL100V

PL12OV

PL140V

PL16OV

PL180V

PL200V

PL80VE

PL100VE

PL120VE

PL140VE

PL160VE

PI 180VF

PL200VE



**Boat Shaped Laminate Conference Tables** with Elliptical Style Bases

LIST
4"D \$ <del>2,338.00</del> -
48"D \$3,072.00
48"D <b>\$4,245.00</b>
48"D \$5,358.00
48"D \$5,852.00
48"D <b>\$6,965.00</b>
48"D <del>\$7,459.00</del>

Elliptical Metal accents: MAH/CHY/APN in Black

#### **Boat Shaped Laminate Conference Tables with Cube Bases** LIST

PLCBS8CUBED	95"W x 35-44"D	\$ <del>1,888.00</del>
PLCBS10CUBED	120"W x 33-48"D	<del>\$2,622.00</del>
PLCBS12CUBED	144"W x 33-48"D	<del>\$3,184.00</del>
PLCBS14CUBED	168"W x 33-48"D	<del>\$3,870.00</del>
PLCBS16CUBED	192"W x 33-48"D	<del>\$4,432.00</del>
PLCBS18CUBED	216"W x 33-48"D	<del>\$5,118.00</del>
PLCBS20CUBED	240"W x 33-48"D	<del>\$5,680.00</del>

Available with Oval Shaped Tops

#### Square Laminate Conference

Table with Cube	e Base	LIST
PL139T/PLCUBED20	48"W x 48"D	<del>\$1,248.00</del>
Cube Bases wit	th Door	LIST
PLCUBED20 PLCUBED2040	25"W x 25"W x 28"H 25"W x 25"D x 40"H	\$549.00 \$599.00
Storage Cabine	et	LIST

PL113 35.5"W x 22"D x 29"H \$748.00

Buffet Credenza	a	LIST
PL172**	35.5"W x 22"D 38"H	<del>\$1,849.00</del>
PL110*	71"W x 22"D	<del>\$332.00</del>


\*71"W top that creates a single surface for the tops of two 35.5" cabinets



See page 80 for all available base finishes.

\$943.00 \$1,348.00





Attractive and durable laminate surfaces with PVC DuraEdge detail make these conference tables perfect for any application.

All table tops come standard with a grommet cut out and grommet cover.

#### Palmer House Conference Tables

**Boat Shaped Laminate Conference Tables** with Palmer House Brush Steel Bases

PLCBS8PH	95"W x 33-44"D
PLCBS10PH	120"W x 33-48"D
PLCBS12PH	144"W x 33-48"D
PLCBS14PH	168"W x 33-48"D
PLCBS16PH	192"W x 33-48"D
PLCBS18PH	216"W x 33-48"D
PLCBS20PH	240"W x 33-48"D

\*\*Available with Oval Shaped Tops

#### Palmer House Brush Metal and Black Steel Base

PLTBTB32BRU PLTBTB32BLK

29"H Brushed Steel Base 29"H Brushed Steel Base



#### TABLE FEATURES:

**Available Finishes:** \*Not all top sizes are available in each color finish. Call for details.

LIST

1,099.00 ea.

1,099.00 ea.



LIST







Attractive and durable laminate surfaces with PVC DuraEdge detail make these conference tables perfect for any application.



Cube Base **Conference Table** PL139T, PLCUBED20 List \$1,248

Overall Dimensions 48"W x 48"D



#### **Power Module PLTBPOWER** List \$699

Features: 2 UL Power, 1 CAT, 6 DATA, 1 Telephone, 1 HDMI (2.0), 1 USB (3.0), 1 Dual USB Charger (max 2.5A). Professional installation required. Available in Silver and Black.

Standard 29.5"H

 Boat Shaped Laminate **Conference Table with Cube Bases** PLCBS10CUBED List \$2,622

**Overall Dimensions** 120"W x 33-48"D

#### **— TABLE FEATURES:** =

- Wood construction with laminate finish
- Basic concept at fantastic value
- Enduring quality and beauty

Available Finishes: \*Not all top sizes are available in each color finish. Call for details.





#### WorkSimpli

 Boat Shape Conference Table

PL14B *List <del>\$3,505</del>* 

**Overall Dimensions** 168"W x 33-48"D

#### ▼ Oval Shape Conference Table PL100V List \$2,172

**Overall Dimensions** 95"W x 35-44"D













#### **Power Wall Standard Features:**

- Built-in wire management
- Supports up to 50" TV
- Accommodates both 29" & 41" table heights
- PL214 and PL215 has a completed back structure to allow for stand alone application (when mounted to a table top)

#### Power Wall Unit with Cabinet and Lectern

MODEL #	DESCRIPTION	DIMENSIONS	LIST
PL214	Power Panel	47.25"W x 2.75"D x 71.25"H	<del>\$1,368.00</del>
PL213	Power Cabinet	29.5"W x 8"D x 28.5"H	\$488.00
PL215	Power Riser	29.5"W x 8"D x 11.5"H	<del>\$228.00</del>

Power Wall/Cabinet/Riser - Finishes In Stock: Dark Gray with Black Pulls, White with Silver Pulls

Cabinet Pulls and Grommet Covers: Silver on White and Black on Gray


# Mobile Lectern PL216 List \$899 3 adjustable shelves, 1 gro shelf, and tare (2 legiting) T

3 adjustable shelves, 1 grommet per shelf, casters (2 locking). Top shelf can be flat for laptop/projector or angled for easy reading of papers.

Available in Aspen, Cherry, Dark Grey, Espresso, Mahogany and Walnut.

Overall Dimensions 23" W x 23"D x 46"H





**The Contemporary Collection – Conference Rooms** Whether you need a large conference table, a small meeting table or storage, Rudnick has just what you need. They have created beautiful high quality conference tables that provides maximum durability.

A.

#### **Veneer Conference Tables**

Pricing subject to change.

	MODEL #	DESCRIPTION	DIMENSIONS	LIST
A.	SORT72	6' Race Track Conference Table with Panel Base	6' x 36"W x 29"H	<del>\$1,649.00</del> -
В.	SORT96D	8' Race Track Conference Table with D Base; two piece top	8' x 42"W x 29"H	<del>\$2,399.00</del>
C.	SORT120D	10' Race Track Conference Table with D Base; two piece top	10' x 46"W x 29"H	<del>\$2,899.00</del>
D.	SORT144D	12' Race Track Conference Table with D Base; two piece top	12' x 46"W x 29"H	<del>\$3,249.00-</del>
E.	<b>SO</b> BS72	6' Boat Shaped Conference Table with Panel Base	6' x 36"W x 29"H	<del>\$1,649.00</del>
F.	SOBS96	8' Boat Shaped Conference Table with Panel Base; two piece top	8' x 42"W x 29"H	<del>\$2,199.00</del>
G.	<b>SO</b> BS120	10' Boat Shaped Conference Table with Panel Base; two piece top	10' x 46"W x 29"H	<del>\$2,899.00-</del>
Н.	<b>SO</b> BS144	12' Boat Shaped Conference Table with Panel Base; two piece top	12' x 46"W x 29"H	<del>\$2,999.00</del> -
I.	SORD36	Round Table with X Base	36"D x 29"H	<del>\$1,099.00</del>
J.	SORD42D	Round Table with Drum Base	42"D x 29"H	<del>\$1,506.00</del>

#### Veneer Storage

	MODEL #	DESCRIPTION	DIMENSIONS	LIST
K.	SOALP24	4 Drawer Lateral File	36"W x 20"D x 53"H	\$3,805.00
L.	SOALP12	2 Drawer Lateral File	36"W x 20"D x 29"H	\$2,379.00
M.	*SOALP13	2 Door Cabinet	36"W x 20"D x 29"H	<del>\$1,289.00</del>
N.	* <b>SO</b> ALP35	Stack-On Lat. File Bookcase	36"W x 13"D x 39"H	<del>\$829.00</del>
О.	* <b>SO</b> ALP50	4 Door Storage Credenza	72"W x 20"D x 29"H	\$2,269.00
P.	* <b>SO</b> ALP10	2 Drawer Lateral File / Storage Cabinet	72"W x 20"D x 29"H	<del>\$3,495.00</del>
Q.	*SOALP30	Lateral File Credenza	72"W x 20"D x 29"H	\$4,499.00
R.	*SOALP55	Bookcase (3 shelves)	36"W x 13"D x 48"H	\$1,099.00
S.	*SOALP56	Bookcase (5 shelves)	36"W x 13"D x 68"H	<del>\$1,369.00</del>
Τ.	* <b>SO</b> ALP58	Door Kit (for SOALP56 ONLY)	36"W x 24"H	<del>\$389.00</del>
U.	SOALP19	Presentation Cabinet	48"W x 5"D x 50"H	\$2,049.00

Royal Mahogany

**Finishes Available:** 

Cherry





\*Assembly required

Additional special order items available, call for more information. (so)



#### **OFF-SET LEG FOLDING SEMINAR TABLES** Deluxe High-Pressure



#### **Standard Table Features**

- Deluxe high-pressure top on <sup>3</sup>/<sub>4</sub>" high density particle board core with backer sheet
- 11/8" Diameter off-set legs for maximum leg room
- Knife-lock folding mechanism which is attached to the back upright making underneath the table completely open, and leaving nothing to interfere with the user's leg room
- High-pressure laminate gives a smooth, flat, writing surface

Correll's Off-set leg folding seminar table is constructed with heavy use in mind. These tables feature knife-lock folding mechanisms attached to the back of the leg leaving the underside completely open for maximum legroom and comfort. Idea for heavy-duty use in schools, universities, offices and conference areas.

FIXED HEIGH	I <b>T</b> Standard	29"	BTO
MODEL #	SIZE	SEATS	LIST
<b>SO</b> ST1860PX*	18 x 60	2	<del>\$446.00</del>
<b>SO</b> ST1872PX*	18 x 72	3	<del>\$462.00</del>
<b>SO</b> ST1896PX	18 x 96	4	<del>\$519.00</del>
<b>SO</b> ST2460PX	18 x 60	2	<del>\$484.00</del>
<b>SO</b> ST2472PX*	18 x 72	3	<del>\$527.00</del>
<b>SO</b> ST2496PX*	18 x 96	4	<del>\$603.00</del>

**BTO** 12 units or less normally ship in 5 business days. Black Granite, Gray Granite, and Walnut only.



#### STANDARD COLOR COMBINATIONS

TOP	WALNUT	MEDIUM OAK	BLACK GRANITE	GRAY GRANITE	FUSION Maple	NEW ENGLAND DRIFTWOOD	COLONIAL HICKORY	SAVANNAH SAND	MONTANA GRANITE
T-MOLD	BLACK	BROWN	BLACK	GRAY	BROWN	BLACK	BLACK	BLACK	BLACK
FRAME	BROWN	BROWN	BLACK	GRAY	BROWN	BLACK	BLACK	BLACK	BLACK



#### FLIP TOP NESTING TABLES Deluxe High-Pressure



#### **Standard Table Features**

- 1¼" high-pressure top, with backer sheet and extra support on 60" and longer sizes
- · Modesty panel frame with wire management
- Adjustable height. Can be set at keyboard or desk height, or any of 9 heights, from 23" to 31" in 1" increments
- Comes with both large, easy to use height adjustment knobs for fast height changes, and set screws for maximum tamper resistance. Set screw wrench included
- 2 regular and 2 locking casters
- Tops fold to less than 4" for compact storage

ADJUSTABLE	HEIGHT (	BTC
23" to 31" in 1"	increments	
MODEL	SIZE	SEATS
<b>SO</b> FT2448	24 x 48	2
<b>SO</b> FT2448HR	24 x 48 Half Rnd	3
<b>SO</b> FT2460	24 x 60	2
<b>SO</b> FT2472	24 x 72	3

BTO 12 units or less normally ship in 5 business days. Black Granite and Gray Granite.





84137	Select <b>TOP</b>		Select <b>T-MOLD</b> If not specified, BLACK will ship.				
MIX &	WALNUT	MEDIUM OAK			BLACK	WALNUT	
MATCH	FUSION MAPLE	NEW ENGLAND DRIFTWOOD	COLONIAL HICKORY	SAVANNAH SAND	MEDIUM OAK	FUSION MAPLE	
	MONTANA GRANITE		CHERRY		NEW ENGLAND DRIFTWOOD	COLONIAL HICKORY	
	FRAME	BLACK	All have a BLACK FRAME.		MAHOGANY	CHERRY	

# NATIONAL.

× 11

Call for pricing



111

# Reception

F

With the Fringe Series, you create spaces where people actually want to be. Whether it is in a corporate setting, community area, or in an education or healthcare environment, Fringe delivers privacy, openness, comfort, style, and extreme flexibility from a single lounge collection. WorkSimpli

#### Hagen Reception Seating 9074, 9071(2), PLT30R, PLT24R, PLTRBBASE23BRU(2), PLTRBPOST19BRU(2) List \$7,579

#### Hagen Reception Seating

The perfect complement to the contemporary work space or home. Hagen features a wide open architecture, mid-century modern design and outstanding comfort. Heavy duty spring construction and deep cushioning.





#### Hagen Reception Seating

MODEL #	QTY	DESCRIPTION	DIMENSIONS	LIST
9074	1	Sofa	66.25"W x 30.75"D x 32.25"H	<del>\$2,793.00</del>
9071	2	Club Chair	30.75"W x 30.75"D x 32.25"H	<del>\$1,491.00</del>
PLT24R	1	Round Top	24"W	<del>\$179.00</del>
PLT30R	1	Round Top	30"W	<del>\$199.00</del>
PLTRBBASE23BRU	2	Round Base	23" D	<del>\$551.00</del>
PLTRBPOST19BRU	2	19" Post		<del>\$162.00</del>



88



#### Tribeca Reception Seating

Sleek European styling makes Tribeca Reception Seating the perfect choice for office or home. Featuring contemporary design, durable construction and outstanding comfort, Tribeca offers exceptional quality and value. Stocked in Black Bonded Leather.






#### Tribeca Reception Seating

MODEL #	DESCRIPTION	DIMENSIONS	LIST
9683	Sofa	70"W x 29"D x 32"H	<del>\$3,552.00</del>
9682	Loveseat	50"W x 29"D x 32"H	<del>\$2,699.00</del>
9681	Club Chair	30"W x 29"D x 32"H	<del>\$1,918.00</del>
PL219	Coffee Table	47.25"W x 23.5"D x 16.75"H	<del>\$599.00</del>
PL220	End Table	23.5"W x 19.75"H	<del>\$399.00</del>



#### WorkSimpli



#### **Fuse Reception Seating**

Contemporary styling and a modular design makes Fuse Seating the perfect fit for any office environment. Customize your layout by choosing from the components which best suit your needs. Brushed Metal Legs. Available in designer fabrics.

#### A. Single Seat, No Arms

A. Single Seat, NO Anns								
DESCRIPTION	LIST							
24"W x 29.5"D x 31.5"H	<del>\$1,112.00</del>							
24"W x 29.5"D x 31.5"H	<del>\$1,112.00</del>							
DESCRIPTION	LIST							
6"W Works left or right	<del>\$405.00</del>							
6"W Works left or right	<del>\$405.00</del> —							
vith USB Charging S	Station							
DESCRIPTION	LIST							
Features 2 USB ports	<del>\$613.00</del>							
Features 2 USB ports	<del>\$613.00</del>							
D. 45° Corner Seat								
eat								
eat DESCRIPTION	LIST							
	LIST <del>\$1,185.00</del>							
DESCRIPTION	-							
<b>DESCRIPTION</b> 31"W x 29.5"D x 31.5"H	<del>\$1,185.00</del> <del>\$1,185.00</del>							
DESCRIPTION           31"W × 29.5"D × 31.5"H           31"W × 29.5"D × 31.5"H	<del>\$1,185.00</del> <del>\$1,185.00</del>							
DESCRIPTION           31"W × 29.5"D × 31.5"H           31"W × 29.5"D × 31.5"H           ilable in Charcoal, Stone, and	\$1,185.00 \$1,185.00 ad Black Vinyl							
DESCRIPTION           31"W × 29.5"D × 31.5"H           31"W × 29.5"D × 31.5"H           ilable in Charcoal, Stone, and DESCRIPTION	\$1,185.00 \$1,185.00 ad Black Vinyl LIST							
DESCRIPTION           31"W × 29.5"D × 31.5"H           31"W × 29.5"D × 31.5"H           ilable in Charcoal, Stone, an           DESCRIPTION           30.25"W × 25"D × 19.75"H	\$1,185.00 \$1,185.00 ad Black Vinyl LIST \$915.00							
DESCRIPTION           31"W × 29.5"D × 31.5"H           31"W × 29.5"D × 31.5"H           ilable in Charcoal, Stone, ar           DESCRIPTION           30.25"W × 25"D × 19.75"H           30.25"W × 25"D × 19.75"H	\$1,185.00 \$1,185.00 ad Black Vinyl LIST \$915.00 \$915.00							
DESCRIPTION           31"W × 29.5"D × 31.5"H           31"W × 29.5"D × 31.5"H <i>ilable in Charcoal, Stone, an</i> DESCRIPTION           30.25"W × 25"D × 19.75"H           30.25"W × 25"D × 19.75"H           30.25"W × 25"D × 19.75"H	\$1,185.00 \$1,185.00 ad Black Vinyl LIST \$915.00 \$915.00							
DESCRIPTION           31"W × 29.5"D × 31.5"H           31"W × 29.5"D × 31.5"H           ilable in Charcoal, Stone, and DESCRIPTION           30.25"W × 25"D × 19.75"H           30.25"W × 25"D × 19.75"H           30.25"W × 25"D × 19.75"H           30.25"W × 25"D × 19.75"H	\$1,185.00 \$1,185.00 ad Black Vinyl LIST \$915.00 \$915.00 \$915.00							
	DESCRIPTION 24"W x 29.5"D x 31.5"H 24"W x 29.5"D x 31.5"H DESCRIPTION 6"W Works left or right 6"W Works left or right with USB Charging S DESCRIPTION Features 2 USB ports							



В.

C.

#### Pricing subject to change







#### **Compose Reception Seating**

Contemporary styling and a modular design makes Compose Seating the perfect fit for any office environment. Customize your layout by choosing from the components which best suit your needs. Available in designer black bonded leather.



MODEL #	DESCRIPTION	DIMENSIONS	LIST
9991	Club Chair	30.25"W x 29.5"D x 31"H	<del>\$1,622.00</del>
9994L	Left Arm Single Seat	30.25"W x 29.5"D x 31"H	<del>\$1,570.00</del>
9994R	Right Arm Single Seat	30.25"W x 29.5"D x 31"H	<del>\$1,570.00</del>
9990	Single Seat, no arms	30.25"W x 30"D x 31"H	<del>\$1,528.00</del>
9995	Corner	30.25"W x 30"D x 31"H	<del>\$1,653.00</del>
9996	Ottoman	29.5"W x 29.5"D x 19"H	<del>\$1,206.00</del>
PL9997	Table	29.5"W x 29.5"D x 19"H	<del>\$479.00</del>
PL9998	Table Base	29.5"W x 29.5"D x 19"H	<del>\$259.00</del>
PL9999	Laminate Base (4 color options)		<del>\$89.00</del>
PLPEDCASTER	Casters for laminate table (Optional)		<del>\$59.00</del>

Club Chair 9991 List \$1,622 Overall Dimensions

30.25"W x 29.5"D x 31"H





Available Seating Material: Black Bonded Leather

#### WorkSimpli

#### Laminate **Occasional Tables**

Beautifully finished with hardwood edges and surfaces of selected veneers.



#### Laminate End Table **PL120** List \$322

**Overall Dimensions** 24"W x 24"D x 20"H

**Reception End** 

PL9998

List \$259

Used with PL9997.

**Overall Dimensions** 

28.75"W x 28.75"D x 5.75"H

**Table Metal Base** 

Available in Mahogany, Aspen, Cherry, Espresso, Modern Walnut, and Newport Grey.



#### Laminate Top with Solid Wood **Base End Table** PI 220

#### List \$399

**Overall Dimensions** 23.5"W x 19.75"H

Available in Aspen, Mahogany, Cherry, Espresso, Modern Walnut, and Newport Grey.



#### **Reception End Table Laminate** Base

PL9999 List \$89

**Overall Dimensions** 25.2"W x 25.2"H x 2 7/8"H

Available in Aspen, Mahogany, Cherry, Espresso, Modern Walnut, and Newport Grey.



#### Laminate Top with Solid Wood Base Coffee Table PL219 List \$599

#### **Overall Dimensions**

47.25"W x 23.5"D x 16.75"H

Available in Aspen, Mahogany, Cherry, Espresso, Modern Walnut, and Newport Grey.



#### Angled and Rod Table Bases

A contemporary style to end and occasional tables, these bases can be paired with either round or square tops.

See page 75 for table top options and pricing.

#### 

Reception

**End Table** 

**Overall Dimensions** 

29.5 W x 29.5 D x 12.5"H

Available in Mahogany, Aspen,

Cherry, Espresso, Modern Walnut,

PL9997

List \$479

and Newport Grey.

#### Angled End Table Base PLTLEGV417 List \$229

#### **Overall Dimensions** 18"H base

Angled legs available in black, silver and white. This leg works well with a 24", 30" or 36" top to create an end table. It can also work well as coffee table by using a 24" x 48" table top.



\*All list prices shown is for bases only.

#### **Rod Table Base** PLTWMBASE2448BLK List \$299

**Overall Dimensions** 18.75"W x 37.64"D x 15"H" Fits a 24" x 48" top Available in Black

#### Rod Table Base PLTWMBASE2424BLK List \$189

**Overall Dimensions** 20.71"W x 20.71"D x 18.98"H Fits a 24" top

Available in Black

#### Rod Table Base PLTWMBASE3636BLK List \$229

**Overall Dimensions** 31.1"W x 31.1"D x 15"H Fits a 36" top

Available in Black

#### **Rod Table Base** PLTWMBASE3030BLK List \$199

**Overall Dimensions** 25.12"W x 25.12"D x 15"H Fits a 30" top Available in Black



92









- A. Soft Seating Loveseat No Arms Lounge seating creates a multitude of spaces for establishing privacy, collaboration or relaxation. Top stitched sewing details in upholstery. Textiles available through graded-in fabric program, or COM by approval. Includes aluminum legs. Two fabrics per piece available at an upcharge. Twelve year limited warranty on seating. Prop 65 and CAL 117-2013 compliant. 400 lb. capacity.
- B. Soft Seating Single Bench Table Top Top stitched sewing details in upholstery. Textiles available through graded-in fabric program, or COM by approval. Includes aluminum legs. Choose from a variety of laminate and edgeband color options. Two fabrics per piece available at an upcharge. Five year limited warranty on table top models. Prop 65 and CAL 117-2013 compliant. 400 lb. capacity.

#### A. Soft Seating Loveseat

A. Sort Seating Loveseat								
2000C	Loveseat - Armless	34.5"H x 45"W x 29.5"D	96 lbs	Call				
B. Soft Seating Single Bench								
1000T	Single Bench - Table Top	16"H x 22.5"W x 29.5"D	38 lbs	Call				

94

















ESSENTIALS SHAPES DESK LAMINATE TOP OPTIONS HIERARCHY 4-LEG CHAIR SHELL & HIERARCHY GROW STOOL® BASE OPTIONS

FUSION MAPLE (7909)	GRAY NEBULA (4622)	BLACK	COOL GRAY	NAVY	BLUE	GREEN	PURPLE	RED	ORANGE	YELLOW
A. Economy Shapes Desk										
<b>SO</b> 90580	Economy Shapes	Student Desk (F	usion Maple)		21" - 30" x	28.8″W x 27.8	8″D	25 lbs		\$298.38
<b>SO</b> 90581	Economy Shapes	Student Desk (G	ray Nebula)		21" - 30" × 28.8"W × 27.8"D			25 lbs		<del>\$298.38</del>
B. Essentials Economy	Rectangle Desk									
<b>SO</b> 91672	Essentials Econom	y Rectangle De	sk (Fusion Maple	e)	21″ - 30″H	x 26"W x 20	"D	22 lbs		\$291.29
\$091673 Essentials Economy Rectangle Desk (Gray Nebula)			)	21" - 30"H x 26"W x 20"D			22 lbs		\$291.29	
C. Hierarchy Grow Stool®										
<b>SO</b> 50960-XXXX	Hierarchy Grow St	ool®(short)			14" - 18"H	x 13″W x 13″E	)	11 lbs		<del>\$248.58</del>
SO50970-XXX Hierarchy Grow Stool®(tall)				17" - 24"H	x 13"W x 13"I	C	11 lbs		\$248.58	
D. Hierarchy 4-Leg Chair - No Arms										
<b>SO</b> 53312-1-XXXX-NA-PL	Hierarchy 4-Leg C	hair - No Arms -	- 12 in Platinum B	Base	24"H x 1	16"W x 17"D		7 lbs		<del>\$158.13</del>
<b>SO</b> 53314-1-XXXX-NA-PL	Hierarchy 4-Leg C	Hierarchy 4-Leg Chair - No Arms – 14 in Platinum Base			25.5"H x 17"W x 17.5"D			8 lbs		<del>\$168.76</del>
<b>SO</b> 53316-1-XXXX-NA-PL	3316-1-XXXX-NA-PL Hierarchy 4-Leg Chair - No Arms - 16 in Platinum Base			Base	31.8"H x 18.5"W x 20.3"D			11 lbs		<del>\$179.17</del>
<b>SO</b> 53318-1-XXXX-NA-PL	Hierarchy 4-Leg C	hair - No Arms -	- 18 in Platinum B	Base	33.5″H x	18.8"W x 22"E	)	12 lbs		<del>\$183.59</del>
E. Desk Accessories										
<b>SO</b> 66662	<b>SO</b> 66662 Wire Book Box - Chrome				4"H x 15	"W x 13.5"D		5 lbs		<del>-\$49.69</del>



TINKe InG \_ LAB

DREAM BIG



CREAT

#### ENVIRONMENTAL BRANDING SOLUTIONS



#### Call for pricing and availability.

Seating / AmTab

Pricing subject to change





#### Call for pricing and availability.

96

# Seating / Chairs

# Seating

Chairs Simple. Contemporary. Affordable.

98

#### Stormy / Executive High Back Chair with Adjustable Lumbar

#### 74011 *List <del>\$1,247</del>*

**Overall Dimensions** 26.75"W x 28.25"D x 37.75-40.5"H

Seat Dimensions 20.75" W x 19.5"D x 19.5-22.5"H Stocked in Black and Grey Bonded Leather.

A | B | C | D | E | O









#### SOXSL17743 *List \$909*

**Overall Dimensions** 27"W x 28"D x 48-51.5"H

Seat Dimensions 21.5" W x 21"D x 19-22.5"H Available in Black and Grey.

A | B | C | D | E

**GREENGUARD** 





### Denmark / Executive High Back Swivel Chair

XSL18943C *List <del>\$1,039</del>* 

**Overall Dimensions** 28"W x 33"D x 41.75-45"H

Seat Dimensions 19.5" W x 19.75"D x 19-22"H Stocked in Black, Grey, and Beige Leather

A | B | C | D | E

#### Denmark / Mid Back Swivel Chair

#### XSL18953C *List <del>\$997</del>*

**Overall Dimensions** 28"W x 33"D x 41.75-45"H

Seat Dimensions 19.5" W x 19.75"D x 19-22"H Stocked in Black, and Grey Leather

A | B | C | D | E



#### A | B | C | D | E

#### Nelson / Executive Syncro-Tilt Swivel

XSL17763 BRN *List <del>\$1,039</del>* 

**Overall Dimensions** 28"W x 27"D x 44-46.5"H

**Seat Dimensions** 20" W x 20.5"D x 18.5-22"H

Hinged arm with Synchro-Tilt allows seat and back to move at a 2 to 1 ratio. Can be locked in any upright position. Stocked in Bomber Brown with Charcoal Frame

A | B | C | D | E

#### Pricing subject to change 99



### Bell / Executive High Back

XSL3265

List <del>\$1,091</del>

**Overall Dimensions** 27"W x 31.5"D x 43.5-46.5"H

Seat Dimensions 20"D x 19.5-22.5"H Stocked in Black Vinyl on Chrome Frame.

A | B | C | D | E

#### Barrett / Executive High Back Swivel

68011 BLKSIL *List <del>\$831</del>* 

**Overall Dimensions** 28"W x 33"D x 41.75-45"H

Seat Dimensions 19.5" W x 19.75"D x 19-22"H Stocked in Black Bonded Leather

A | B | C | D | E

#### Hanson / Executive Tilt-back Swivel

XSL26022 BRN *List <del>\$799</del>* 

**Overall Dimensions** 27"W x 31"D x 45–48"H

**Seat Dimensions** 20.5" W x 19.5"D x 21-24"H

Stocked in Bomber Brown Bonded Leather with Charcoal Frame.

A | B | C | D | E





#### WorkSimpli

# Seating / Executive

#### Presta / Basic Task Chair

5021 List <del>\$669</del>

**Overall Dimensions** 20.5"W x 19.75"D x 17.75-40.5"H

Seat Dimensions 20.5"W x 19.75"D x 17-20.5"H Stocked in Black Leathertek.

A | B | C | D | E



#### Baron / Executive Swivel Chair XSL16213BLK List \$561

**Overall Dimensions** 27"W x 27"D x 40.5-44"H

Seat Dimensions 20"W x 19"D x 18-21.5"H Stocked in Black Care Soft Plus Leather.

A | B | C | D | E

#### Elond / High Back Executive with Arms XSL17103BLK

#### List <del>\$879</del>

**Overall Dimensions** 27.5"W x 31"D x 44.5-47.5"H

Seat Dimensions 21" W × 20.5"D × 18.5-21.5"H Stocked in Black Care Soft Plus Leather. Pneumatic Height Adjustment.

A | B | C | D | E



# Aspire / Executive Arm Chair 5111 List \$571 Overall Dimensions

24.75"W x 28.5"D x 37.5-41"H Seat Dimensions

20" W x 20"D x 17-20.5"H Stocked in Black Bonded Leather. Pneumatic Seat Height Adjustment.

A | B | C | D | E

#### 🖰 WorkSimpli



# Glance / High Back Swivel Chair XSL15803BLK List \$705-

**Overall Dimensions** 27"W x 32.5"D x 43.5-47"H

Seat Dimensions 20.5"W × 20"D × 20-23.5"H Stocked in Black Care Soft Plus Leather.

A | B | C | D | E

#### Tarragon / Executive High Back with Adjustable Arms XSL1461BK List \$1,039

**Overall Dimensions** 27"W x 29"D x 41-47"H

Seat Dimensions 20"W x 18.5"D x 19.5 – 22.5"H Stocked in Black Vinyl With Fabric Insert. Pneumatic Seat Height Adjustment.

A | B | C | D | E | R



XSL20203 List <del>\$769</del>

**Overall Dimensions** 27"W x 29"D x 41"-44"H

Seat Dimensions 20.5"W x 20"D x 19-22"H Available in Grey and Black

A | B | C | D | E



#### WorkSimpli



#### Presidio / Executive XSL15003 List \$799

**Overall Dimensions** 27"W x 28.5"D x 43.5-47" H

Seat Dimensions 21"W x 19"D x 20-23.5"H High back executive Leather Plus with extra lumbar support; padded armrests. Available in Grey and Black.

ABCDE

#### Vigo / Armed **Managers Ribbed Cushion Design**

XSL19067 List <del>\$599</del>

**Overall Dimensions** 23"W x 26"D x 35.5-38.5"H

Seat Dimensions 20"W x 18"D x 17-20"H Available in Black and Grey.

#### ABCDE



#### Presidio / Mid Back XSL15013 List \$717

**Overall Dimensions** 27"W x 28.5"D x 39.5-43"H

Seat Dimensions 21"W x 19"D x 20-23.5"H

Mid Back Manger Leather Plus with extra lumbar support; padded armrests. Available in Grey and Black.

A|B|C|D|E



Vigo / Armless **Managers Ribbed Cushion Design** SOXSL19069CBK List <del>\$539</del>

> 20"W x 18"D x 17-20"H Available in Black only.

 Vigo / Matching Side Chair (sold in pairs) SOXSL19073C

List <del>\$949 per pair</del>

**Overall Dimensions** 23"W x 24.5"D x 37.5"H

Seat Dimensions 20"W x 18"D x 19"H Available in Black and Grey. **Overall Dimensions** 20"W x 26"D x 35.5-38.5"H

Seat Dimensions

A|B|C|D|E



Pricing subject to change



#### Big + Tall Heavy Duty Seating

Comfortable seating designed for big and tall users featuring generous proportions and thick padding throughout and heavy duty under constructure.



#### Heavy Duty Executive Multifunction with Arms

6004 *List <del>\$1,143</del>* 

**Overall Dimensions** 27.25"W x 25.5"D x 37.5-42.5"H

Seat Dimensions 20.5" W x 18"D x 19-24"H Stocked in Black Fabric seat with Black Mesh back.

#### A | B | C | D | E | F | K | L | M | P | Q | S

400 lbs

Weight Capacity

350 lbs Weight

Capacity

Big + Tall Executive Task with Arms

44088 List <del>\$1,195</del>

**Overall Dimensions** 28.75"W x 27.25"D x 41.75-44.75"H

Seat Dimensions 22.5" W x 18.75"D x 17.75-20.75"H Stocked in Black Fabric seat with Black Mesh back.

A | B | C | D | E | R



**Overall Dimensions** 31"W x 32"D x 44-47"H

Seat Dimensions 23" W x 21.5"D x 19-22"H Stocked in Black Soft Leather Plus Vinyl.

A|B|C|D|E

104 Pricing subject to change





#### Lure XSL1993BK

List <del>\$1.03</del>9

400 lbs Weight Capacity

**Overall Dimensions** 29"W x 30"D x 40"-43"H

Seat Dimensions 22.5"W x 20.5"D x 18.5-21.5"H Stocked in Black Fabric Seat; 400 lbs. capacity





400 lbs Weight Capacity

**Overall Dimensions** 30"W x 27"D x 40.5-44"H

#### *Seat Dimensions* 21.5"W x 19.5"D x 21-24.5"H

Back is black mesh seat black Leather Plus, curved ergonomic back, adjustable lumbar support, 27 " black steel base, 400lbs. capacity

A | B | C | D | R | S

#### 400 lbs Weight Capacity

Hickory / Executive
 Big & Tall – Heavy duty

XSL1983BK, **SO**XSL1983DG *List <del>\$1,171</del>* 

**Overall Dimensions** 33.5"W x 31"D x 43-45.5"H

**Seat Dimensions** 22.5"W x 19"D x 19"-22"H

Stocked in Black Carosoft vinyl and padded arms. Grey, and Brown are available by special order. Pneumatic Seat Height Adjustment; 400lbs. capacity

A | B | C | D | E

Pricing subject to change

105

🖰 WorkSimpli





Denim Blue SODHS9701DWNV



Slate Grey SODHS9701DWSG

Oxblood Vinyl DHS9701MOX



Champagne SODHS9701DWCMP

Chambers / Executive Swivel
 DHS9701MOX, DHS9701MBK,
 SODHS9701DWNV,
 SODHS9701DWSG, SODHS9701DWCMP

**Overall Dimensions** 27"W x 28"D x 43-47"H

List \$1,056

Seat Dimensions 24" W × 21"D × 20-23"H Stocked in Black and Oxblood Vinyl with Mahogany Finish or Denim Blue, Champagne Velvet, Slate Grey

A | B | C | D | E

Fabric with Driftwood Frame.

Harrison / High Back Executive Swivel DHS278 List \$1,649

**Overall Dimensions** 28.5"W x 32.5"D x 43-46"H

Seat Dimensions 19.5" W x 18.5"D x 19.5-22.5"H Stocked in Black Caresoft Plus Vinyl with Mahogany Finish

A|B|C|D|E

#### (so) Some items on this page are available by special order, please call for details.

Pricing subject to change





### Montgomery / Guest Chair DHS271 List <del>\$579</del>

**Overall Dimensions** 24"W x 26"D x 31"H

**Seat Dimensions** 22" W x 21"D x 18.5"H

Stocked in Black and Oxblood Vinyl with Mahogany Finish.

### Montgomery / Guest Chair with Casters

DHS272 List <del>\$613</del>

**Overall Dimensions** 24"W x 26"D x 31"H

Seat Dimensions 22" W x 21"D x 18.5"H Stocked in Black and Oxblood Vinyl with Mahogany Finish.





### Montgomery / Guest Chair in Fabric

SODHS271DWSG List <del>\$538</del>

**Overall Dimensions** 24"W x 26"D x 31"H

**Seat Dimensions** 22"W x 21"D x 18.5"H

Montgomery / Guest Chair with Casters in Fabric

SODHS272DWSG List <del>\$570</del>

**Overall Dimensions** 24"W x 26"D x 31"H

**Seat Dimensions** 22"W x 21"D x 18.5"H



Caldwell / Guest Chair

DHS9709 List <del>\$727</del>

**Overall Dimensions** 24.5"W x 27"D x 35.5"H

**Seat Dimensions** 20" W x 19"D x 18"H Stocked in Black and Oxblood Vinyl with Mahogany Finish.

107

### **Garrison Series**

These two horizontal mesh back task chairs are designed with comfort and ease in mind. Both models feature Synchro-Tilt Mechanism. This allows the backrest and seat to tilt in unison. The back tilts more than the seat and is also tension adjustable. These chairs also feature adjustable arms and a pneumatic gas lift that allows for easy adjustable height and a weight limit of 275 lbs. It is the perfect chair for most everybody. Optional seat covers are available to change the seat color.



### Garrison / H Model XSL13133BLK *List \$675*-

**Overall Dimensions** 27"W x 28"D x 40-45.5"H

Seat Dimensions 21" W x 19.25"D x 19.75-23"H Stocked with mesh back and black fabric seat.

A | B | C | E | R



Biomesh XSL13779BLK List <del>\$467</del>

**Overall Dimensions** 24"W x 22"D x 42"H

Seat Dimensions 21" W x 19.25"D x 119.75-23"H Stocked with mesh back and black fabric seat.

### Garrison / T Model XSL13133GRYBLK List \$675-

**Overall Dimensions** 27"W x 28"D x 40-45.5"H

Seat Dimensions 21" W x 19.25" D x 19.75-23" H Stocked with mesh back and black fabric seat.

A | B | C | E | R







### ◀ Willow

### 28318BLKST6804BBK21M *List <del>\$103</del>*

**Overall Dimensions** 27"W x 25.5"D x 39-42"H

Seat Dimensions 21" W × 19.25"D × 19.75-23"H Stocked with black mesh and black fabric seat.

A | B | C | E | R

Optional Headrest 28318HRBLK21M -List \$99-

### 

### Willow

### 28318WHTST6802BBK20M5 List <del>\$103</del>

**Overall Dimensions** 27"W x 25.5"D x 39-42"H

**Seat Dimensions** 21" W x 19.25"D x 19.75-23"H

Fixed arms; stocked with white frame and white base with grey mesh and grey fabric seat.

A | B | C | E | R

Optional Headrest 28318HRWHT20M5 List \$103





### **Cool Mesh Series**

If your work has you adjusting to different tasks throughout the day then Cool Mesh is the seating series for you. Whether you choose task or executive seating, Cool Mesh's easy flow architecture, its multi function adjustment capability and outstanding support come together to address all your comfort needs. **TREENGUARD**®

Other features include mesh back to encourage full body contact and pneumatic height adjustment. Greenguard Certified. Limited Lifetime Warranty.

 Cool Mesh / Pro Multi-Function High Back with Adjustable Lumbar Support and Ratchet Back Height Adjustment

8114S with 7700F *List <del>\$1,247</del>* 

8114S with 7700MF, 7700MV, or 7700M List <del>\$1,299</del>

**Overall Dimensions** 26"W x 24"D x 40-46.5"H

**Seat Dimensions** 19" W x 19"D x 19-22.5"H

Stocked in Light Grey Mesh with White Frame and Ash, Colbalt, Orange, Green, Red, Blue, Black Fabric, Antimicrobial Gray, or Black. More seat pan options available.

### A | B | C | D | E | F | K | L | M | N | O | P | Q | S

110



### Additional Cool Mesh Seating Features

### Available for Cool Mesh chair models:

A | B | C | D | E | I | L | S

8114S, 8014S, 8054S, 7754S, 7704S, 7701, 7621ACM, and 7854S All fabric and vinyl seats come with molded foam for added comfort and longer lifespan.



Optional

Headrest

7000HR

List <del>\$110-</del> For use with

### **Cool Mesh Pro Series**

The Cool Mesh Pro's easy flow architecture, its multi function adjustment capability and outstanding support come together to address all your comfort needs.

Cool Mesh / Pro Multi-Function High Back with Adjustable Lumbar Support and Ratchet Back Height Adjustment

8014S with 7700F *List <del>\$1,066</del>* 

### 8014S with 7700MF, 7700MV, 7700M *List <del>\$1,118</del>*

**Overall Dimensions** 26"W × 24"D × 40-46.5"H

Seat Dimensions 20" W x 19"D x 19-22.5"H Stocked in Black Mesh and Ash, Colbalt, Orange, Green, Red, Blue, Black Fabric, and Antimicrobial Gray or Black.

A | B | C | D | E | F | K



### Cool Mesh / Pro

Multi-Function Task with Ratchet Back Height Adjustment 8054S with 7700F

List \$975

8054S with 7700MF, 7700MV, 7700M *List <del>\$1,02</del>7* 

**Overall Dimensions** 26"W x 24"D x 37-43.5"H

Height and width adjustable arms featuring 'Ever-Soft' padding

Seat slide

Back angle adjustments

Tilt lock mechanis

Pneumatic

adjustment

height

Forward tilt loc

**Seat Dimensions** 20" W x 19"D x 19-22.5"H

Stocked in Black Mesh and Ash, Colbalt, Orange, Green, Red, Blue, Black Fabric, and Antimicrobial Gray or Black.

Optional Chrome Base (with cylinder and casters) 8077CHBASE List \$214 **TREENGUARD** 





Seating / Cool Mesh

Cool Mesh / **Multi-Function High Back** 

7704S with 7700F List \$990

7704S with 7700MF, 7700MV, 7700M List <del>\$1,042</del>

**Overall Dimensions** 25"W x 24"D x 40-43"H

Seat Dimensions 20" W x 18"D x 18-22"H Stocked in Black Mesh and Ash, Colbalt, Orange, Green, Red, Blue, Black Fabric, and Antimicrobial Gray or Black.

A|B|C|D|E F|K|M|P|Q|S



**Optional Headrest** 7000HR List <del>\$110</del>

For use with 7701/7704/7721/ 8014/8114

### Cool Mesh / **Multi-Function** Task

7754S with 7700F List <del>\$919</del>

7754S with 7700MF, 7700MV, 7700M List <del>\$971</del>

**Overall Dimensions** 25"W x 24"D x 37-40"H

Seat Dimensions 20" W x 18"D x 18-22"H

Stocked in Black Mesh and Ash, Colbalt, Orange, Green, Red, Blue, Black Fabric, and Antimicrobial Gray or Black.

A | B | C | D | E | F





### **Optional Chrome** Base (with cylinder and casters) 8077CHBASE List \$214



### Cool Mesh / Synchro High Back

7701 with 7700F *List <del>\$901</del>* 

7701 with 7700MF, 7700MV, 7700M *List <del>\$953</del>* 

**Overall Dimensions** 25"W x 24"D x 40"-43"H

Seat Dimensions 20" W x 18"D x 18-22"H Stocked in Black Mesh and Ash, Colbalt, Orange, Green, Red, Blue, Black Fabric, and Antimicrobial Gray or Black.

A | B | C | D | E | I | N | S



Optional Headrest 7000HR List <del>\$110</del>

For use with 7701/7704/7721/ 8014/8114

Cool Mesh /
 High back basic

7721A with 7700F List <del>\$795</del>-

7721A with 7700MF, 7700MV, 7700M *List \$847*-

**Overall Dimensions** 25"W x 24"D x 36-41"H

Seat Dimensions 20" W x 18.5" D x 18-21.75" H Stocked in Black Mesh and Ash, Colbalt, Orange, Green, Red, Blue, Black Fabric, and Antimicrobial Gray or Black.

A | B | C | D | E | I | L | S



Soft Wheel Casters for Hard Floors 5 per Set For 7700 Series Cool Mesh Chairs PUCASTER List539-

Optional Chrome Base (with cylinder and casters) 8077CHBASE List \$214-







### Tally / Mesh High Back 28312BLKST6804BBK21M List \$904

**Overall Dimensions** 24"W x 28"D x 38-43"H

**Seat Dimensions** 19.5" W x 19"D x 18-23"H

Stocked in Black mesh back, Black Base. Optional grey mesh back with grey seat, blue mesh back and blue seat and white frame, and burgundy mesh back with burgany seat and white frame are available, see below for details.

A | B | C | D | E | R







Easy Reach Tension Adjustment with Knob

on Right Side

Hidden Lumbar

support

**Seat Slider Function** 

4 Angle Locking

Mechanism

4D adjustable armrest

28312WHTST6849BBK25M1

List \$1,039 White Frame, Blue Back/Seat 28312WHTST6827BBK22M3

List \$1,039 White frame, Burgundy Back/Seat



28312BLKST6802BBK20M5

List \$904 Black Frame, Grey Back/Seat





28285 List <del>\$831</del>

**Overall Dimensions** 24"W x 28"D x 38-43"H

**Seat Dimensions** 19.5" W x 19"D x 18-23"H

Available in black mesh black seat with black frame, grey mesh seat light gray frame.

A|B|C|D|J



28285BLKBLACK4780A11



10981BLKF104M216 List <del>\$582</del>

**Overall Dimensions** 25"W x 25"D x 38.5-42"H

Seat Dimensions 19"W x 19.5"D x 18.5-22"H Black Mesh on Black Frame with

flip arm feature.

A | B | C | D | E | O



Optional Headrest <u>10981HRM216</u> List \$72



11081BLKF104M216 List \$623-Black fabric seat and mesh back, with flip up arms **11081BLKU164** -<del>List \$717</del> Black vinyl back and seat, with up flip arms Evant / Mesh Back Flip Arm Task Chair **TREENGUARD** 

### XSL12447 List <del>\$561</del>

**Overall Dimensions** 24"W x 26.5"D x 36.5-39.5"H

Seat Dimensions 18"W × 19"D × 18-21"H Stocked in Black Mesh Back with Black Mesh Seat.

A | B | C | D | E | O

### Casey / Multi-Function Mesh Chair

### 11081

**Overall Dimensions** 27"W x 27"D x 39-44"H

Seat Dimensions 18"W × 20"D × 18-21"H Available in black fabric or vinyl back, with up flip arms.

A | B | C | D | E | I | Q



### **REENGUARD**\*





### Lambo Chair

52626 List <del>\$977</del>

**Overall Dimensions** 27.95"W x 27.95"D x 38.19"-40.9"H

Seat Dimensions 19.69" W x 19.29"D Available in Black, Brown, Grey, Blue, or Burgundy.

A | B | D | F | L | O | Q | R | S



### Hays / Mesh Back Task Chair

SOXSL12813 List <del>\$479</del>

**Overall Dimensions** 25"W x 25"D x 39-42"H

Seat Dimensions 19"W x 18.5"D x 18.5-22"H Black Mesh Back with Black Leather Plus Seat.

A | B | C | D | E



Wiser Chair

**Overall Dimensions** 25"W x 25"D x 38.5-42"H

Seat Dimensions 19"W x 18.5"D x 18.5-22"H

Black mesh back shown with optional

A | B | C | D | E | O

### Wiser Fabric Options:



Pricing subject to change

Value / Mesh Basic Task 8501 List \$467-

**Overall Dimensions** 24"W x 18.5"D x 33.5-38.5"H

Seat Dimensions 18.5"W x 18.5"D x 18-23"H Stocked in Black Mesh back with Black Fabric seat. Arms are optional.

A | B | C



Optional 311AK List \$164

Height/width Adjustable T-Arm





**TREENGUARD** 

### Cool Mesh / Basic Task Chair

7621ABLK *List <del>\$626</del>* 

**Overall Dimensions** 25"W x 24"D x 37-40"H

**Seat Dimensions** 20"W x 18"D x 18-22"H

Stocked in Black Fabric Seat with Black Mesh Back. Pneumatic Seat Height Adjustment.

A | B | C | D | I | L | R

### Wise / Mesh Back Task Chair XSL1149

### List \$432

**Overall Dimensions** 17.75"W x 18.75"D x 35.5-39.25"H

**Seat Dimensions** 19.5"W x 18.5"D x 17.75-21.25"H

Stocked in Black, Red, and Fluoresent Green Fabric Seat.

A | B | C | D | E

### REENGUARD\*



Seating / Mesh

### Bryant II / Swivel Mesh Task Chair with Arms

XSL12047 *List <del>\$873</del>* 

**Overall Dimensions** 27"W x 27"D x 39-42"H

Seat Dimensions 19" W × 19"D × 19"-22"H Back: Breathable Premium Mesh Seat: Serenesoft Fabric Seat

A | B | C | D | E | F | L | R

### Eazze / Swivel Mesh Task Chair with Arms

11051 *List <del>\$447</del>* 

**Overall Dimensions** 27"W x 27"D x 39-42"H

Mesh Back Managers Chair with Loop Arms. Back: Breathable Premium Mesh Seat: Serenesoft Fabric Seat.

A | B | C D | E

### Zerus

### SOXSL12089BLK List <del>\$899</del>

**Overall Dimensions** 27"W x 27"D x 40-43.5"H

Seat Dimensions 19.5" W x 18.5"D x 19"-22"H Back: Breathable Premium Mesh Seat: Mesh Fabric Seat

A | B | C | D | E | F | L | R

### Logan / Midback Executive Swivel Chair 25101BLK

**List \$551 Overall Dimensions** 24"W x 23.5"D x 17.5"-22.5"H

Seat Dimensions 19.5"W × 17"D × 17.5-22.5"H Stocked in Black Fabric Seat with Black Mesh Back.

A | B | C | D | E



TREENGUARD

### Baker / Basic Task

3421 *List <del>\$567</del>* 

**Overall Dimensions** 24"W x 23.5"D x 33.5-37.5"H

Seat Dimensions 19"W × 20"D × 17-21"H Stocked in Black, Blue or Red Mesh Back with Black Fabric Seat. Fixed T-Arm.

### A | B | C | D | E



Spice / Guest Chair <sup>7804G</sup> List <del>\$516</del>

**Overall Dimensions** 25"W x 24"D x 36"H

120

Stocked in Black Mesh Back with Black Fabric Seat and Black Frame.

Fabric Options:

### Proton SOXSL12071BKM List \$1,039

**Overall Dimensions** 27"W x 26.5"D x 44-49"H

Seat Dimensions 18"W x 19"D x 19-22.5"H Stocked in Black Mesh Back with Black Memory Foam Seat.

A | B | C | D | E | J | O | R

### Spice / Mid Back Synchro-Tilt

7854 List <del>\$720</del>

**Overall Dimensions** 26.5"W x 25.5"D x 36.5-40.25"H

Seat Dimensions 20.5"W x 19.25"D x 20-25"H Stocked in Black Mesh with Black Fabric Seat

A | B | C | D | E | I | R | S

### Proton Mesh SOXSL12067BLK List \$1,039

**Overall Dimensions** 27"W x 26.5"D x 44-49"H

**Seat Dimensions** 18"W x 19"D x 19-22.5"H

Stocked in Black Mesh.

A | B | C | D | E



Pricing subject to change



# Seating / Multi-Function + Task

NEW

### Entrigue 4421BLK

**List <del>\$697</del> Overall Dimensions** 27.25"W x 25.75"D x 41-45"H

Seat Dimensions 21"W x 19.75"D x 17.75-22"H Stocked in Black Fabric.



Optional 311AK List \$164 Height/width Adjustable T-Arm

Entice / Multi-Function High Back 8456ABLK

List <del>\$1,036</del> Overall Dimensions

**Overall Dimensions** 27.25"W x 25.75"D x 41-45"H

Seat Dimensions 21"W x 19.75"D x 17.75-22"H Stocked in Black Fabric.

A | B | C | D | E | F K | L | M | P | Q | R

Casey / Deluxe Task Chair in Bonded Leather

### XSL316BLK *List <del>\$374</del>*

**Overall Dimensions** 25"W x 25"D x 34.5-39.5"H

Seat Dimensions 20" W x 18"D x 19-24"H Stocked in Black Leather Plus.

A|B|C|D

Casey / Deluxe Task Chair in Fabric XSL217BLK

List <del>\$384</del>

**Overall Dimensions** 19.5"W x 25"D x 32-40"H

Seat Dimensions 20"W x 18"D x 17-22"H Stocked in Black Fabric.

A | B | C | D



Optional XSLJARM List \$176

Height Adjustable T-Arm



### Baker / Stool with Adjustable Footring

3451 *List <mark>\$790</mark>* 

**Overall Dimensions** 24"W x 23.5"D x 37.5-49.25"H

**Seat Dimensions** 19"W x 20"D x 17-21"H

Stocked in Black, Blue & Red Mesh back with Black Fabric seat.

A | B | C | D | E



### Spice / Drafting Chair 7851 *List <del>\$707</del>*

**Overall Dimensions** 25"W x 24"D x 42-51.25"H

Seat Dimensions 20"W x 18"D x 26-36"H Stocked in Black. Features metal foot ring and base.

A | B | C | D | E

Optional 311AK List \$157 Height/width Adjustable T-Arm

### Value / Mesh Stool with Adjustable Footring

8501ST *List <del>\$591</del>* 

**Overall Dimensions** 24"W x 18.5"D x 40.5-45.5"H

Seat Dimensions 18.5"W x 18.5"D x 25-30"H Stocked in Black Mesh back with Black Fabric seat.

A | B



 Casey / Stool with Adjustable
 Foot Ring
 XSL316ST

List <del>\$508</del>

**Overall Dimensions** 25"W x 25"D x 41.5-49.5"H

Seat Dimensions 20"W x 18"D x 26.5-31.5"H Stocked in Black Leather Plus.

A | B | D | I



List \$174 Height Adjustable T-Arm

Optional XSLJARM





### How to Use This Chair Functions Guide

Use this guide to help you find the perfect fit for your office seating needs. While browsing through pages 98 - 122 you will see each chair has a series of letters under the description that corresponds to this seating guide. You spend a lot of time in your office chair, so why not make it as comfortable as possible.



Pneumatic Seat Height Adjusts "up and down" seat height relative to the floor.



360-Degree Swivel Allows seat "rotation" in a full circle.





Mid-Point Control Allows user to recline at a more natural angle than the traditional tilt control. "Pivot point of chair is positioned slightly forward" toward

### Knee-Tilt Control

the front of the seat.

Allows user to fully recline while keeping feet comfortably on the floor. "Pivot point is placed near the front of the seat."

### Synchronous Control

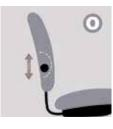
Automatically "adjusts seat and back angle while maintaining a 2:1 recline ratio", providing optimum back support and minimal seat rise.

Articulating Seat & Back "Adjusts seat & back angle independently" with a single lever.

Adjustable Seat & Back Allows user to "adjust and lock seat and back angle" of chair independently of each other.

Back Height Adjustment Allows user to "adjust back up and down" for proper positioning of lumbar.





0

### Forward Seat Tilt

comfort.

Lumbar

Allows user to

Adjustment

"custom fit chair by

adjusting lumbar" for

optimum support and

Allows user to "tilt seat forward" for optimum comfort while doing intensive forward oriented tasks.

High Control

Includes "swivel/tilt with tension control, independently adjustable seat and back angle with

Back Depth Adjustment

Allows user to "adjust

back in and out" for additional seat depth.

infinite lock (any position) and forward pitch control."



Allows seat to move "forward and back" or to be locked in a desired position.

### Height-Adjustable

Arms Allows user to "adjust arms up and down" within a set range to accommodate a variety of tasks.

### Height/Width Adj. Arms

Allows user to "adjust arms up and down, or in and out" within a set range to accommodate a variety of tasks.

Soft Wheel Casters for hard surfaced floors. Available for most chairs. PUCASTER List <del>\$39 per set</del>/5 per set



### Swivel/Tilt Control Places the "pivot point directly above

the base center" and allows the user to lean back in a seated position.

Tilt-Lock

and back" in an

upright position.

Tilt-Tension

adjust "resistance"

with which chair

reclines or tilts.

Allows user to

"Locks seat





Back Lock Allows user to select and "lock a particular back angle."









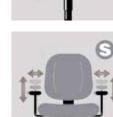


123











# Seating / Nesting

### **Designer Nesting Chairs**

Our Nesting chairs are a great space-saving solution for boardrooms and classrooms. In addition to their contemporary look, they are built with quality materials, and are made to last. Greenguard Certified. Limited Lifetime Warranty.



### Agenda Nesting Chair with Arms

3294T *List <del>\$545</del>* 

**Overall Dimensions** 24"W x 24"D x 34"H

**Seat Dimensions** 18"W x 19"D x 18"H

Orange, Gray, Green, Red, Blue or Black Fabric Seat on a Titanium Frame.

### Cool Mesh Pro Nesting Guest Chair

8094T *List <del>\$679</del>* 

**Overall Dimensions** 24"W x 23"D x 37"H

**Seat Dimensions** 18.5"W x 17"D x 19.25"H

Orange, Gray, Green, Red, Blue or Black Fabric Seat on a Titanium Frame.



### Agenda Nesting Chair without Arms

List <del>\$503</del>

**Overall Dimensions** 24"W x 24"D x 34"H

Seat Dimensions 18"W x 19"D x 18"H

Stocked in Black Back with Orange, Green, Red, Blue or Black Fabric Seat on a Titanium Frame.





### SEATING OPTIONS:

94SEAT: For models: 3294T, 3274T, 8094T All fabric and leather seats come with molded foam for added comfort and longer lifespan.



54SEAT: For models: 5464, 5484 \*See page 125.



### (

**TREENGUARD**®

124





# Seating / Nesting

### **Nesting Series**

Contemporary nesting seating with a modern flair is perfect for guest, boardrooms and educational environments. Coordinates with all WorkSimpli seating. Greenguard Certified. Limited Lifetime Warranty.

### Alan Nesting Chair with Arms

5484 List <del>\$593</del>-

**Overall Dimensions** 24.5"W x 23"D x 35.5"H

**Seat Dimensions** 17.75"W x 18"D x 19"H

Stocked in Black Back with Black, Grey, Red, Celestial Blue Fabric Seat or a Black PVC on a Black Frame. See page 124 for color swatches.

### Alan Nesting Chair without Arms

### 5464 List <del>\$551</del>

**Overall Dimensions** 23"W x 23"D x 35.5"H

*Seat Dimensions* 17.75"W x 18"D x 19"H

Stocked in Black Back with Black, Grey, Red, Celestial Blue Fabric Seat or a Black PVC on a Black Frame. See page 124 for color swatches.



### Ideal Stackable Guest Chair

### 7944G *List <del>\$593</del>*

**Overall Dimensions** 25.25"W x 25"D x 37.25"H

### **Seat Dimensions** 18.75"W x 18.75"D x 19"H

Stocked in Black Mesh Back with Orange, Green, Red, Celestial Blue, Grey, or Black Fabric; Seat Model No. 79SEAT Seat and Black Frame.







**TREENGUARD**®

# Seating / Guest

### Olson / **Guest Chair**

2924 List \$405

**Overall Dimensions** 24"W x 24"D x 35.5"H

Seat Dimensions 18"W x 18"D x 19.5"H Black Mesh Fabric seat with Black Frame Stacks up to 4 high.

### Avery / Side Arm Chair XSL15019BLK List \$519

**Overall Dimensions** 23.5"W x 24"D x 34.5"H

Seat Dimensions 20"W x 17"D x 19.5"H Black Soft Leather-Like Vinyl with Black Frame.



**Overall Dimensions** 24"W x 22"D x 42"H

Seat Dimensions 20"W x 17"D x 19.5"H

The mesh guest chair in black is at a fixed height with fixed arms and is designed with an upholstered seat and a breathable, airy mesh back. It has a steel tubular frame with plastic floor guides that allow smooth movement across many flooring surfaces. The black chair adds a modern, professional appearance to any space and has a weight limit of 275 lbs.





### William / Arm Chair

### **SO**XSL1239 List \$639

**Overall Dimensions** 26.5"W x 26.5"D x 35.5"H

Seat Dimensions 20"W x 20"D x 19"H Black Caressoft Leather with Mahogany Legs. Black Mesh Fabric seat with Black Frame Stacks up to 4 high.

XSL1029 BLK

**Overall Dimensions** 

List <del>\$296</del>





**Diamond / Accent** Chair SOXSL1059BK List \$849

**Overall Dimensions** 25.5"W x 29" D x 28" H

### Seat Dimensions 25.5"W x 21"D x 19"H

This accent chair features an elegant, contemporary design that can really elevate and provide your space with an upscale look. Accent Chair is beautifully upholstered in plush Black CaressoftPlus, with diamond patterned quilted detail on the back cushion, It sits on Black wood legs that are both sturdy and stylish.

Pricing subject to change

127



### Guest Seating with Arms XSL19183

### List <del>\$479</del>

**Overall Dimensions** 25"W x 22"D x 32.5"H

### Seat Dimensions 19"W x 19"D x 17"H

Antimicrobial Vinyl Black and Black Frame, with Arm, Wall Saver Leg Design; 300 lbs.

### Armless Guest Seating

List <del>\$389</del>

**Overall Dimensions** 22"W x 22"D x 32.5"H

**Seat Dimensions** 19"W x 19"D x 17"H

Antimicrobial Vinyl Black and Black Frame, with Armless, Wall Saver Leg Design; 300 lbs.

### Bariatric / Guest Seating with Arms

XSL19183W List <del>\$559</del>

**Overall Dimensions** 32"W x 22"D x 32.5"H

Seat Dimensions 26"W x 19"D x 18"H

Antimicrobial Vinyl Black and Black Frame, Arm, Wall Saver Leg Design; 400 lbs.

The Bariatric Guest Chair Models feature a Wall Saver Leg Design.



### Bariatric / Armless Guest Seating

SOXSL19191WBLK List <del>\$469</del>

**Overall Dimensions** 25"W x 22"D x 32.5"H

**Seat Dimensions** 22"W x 19"D x 18"H

Antimicrobial Vinyl Black and Black Frame, Armless, Wall Saver Leg Design; 400 lbs.

### Bariatric / Oversized Guest Seating with A

**Overall Dimensions** 32"W x 22"D x 32.5"H

Seat Dimensions 26"W x 19"D x 18"H Antimicrobial Vinyl Black and Black Frame, Armless, Wall Saver Leg Design; 500 lbs.

Bariatric / Oversized Guest Seating with Arms SOXSL19183EWBK List \$689 Overall Dimensions

8 (so) Some items on this page are available by special order, please call for details.

Pricing subject to change

### Ashton / Bonded Leather

2748 List \$499

**Overall Dimensions** 24"W x 25"D x 34.5"H

Seat Dimensions





### Ashton / Guest Chair Sled Base

2708 List <del>\$449</del>

**Overall Dimensions** 24"W x 25"D x 34.5"H

Seat Dimensions 20"W x 19"D x 18"H Stocked in Black Fabric.



### File / Friend Stool XSL421 List \$192

**Overall Dimensions** 25"W x 25"D x 18-23"H

Seat Dimensions 16"W x 16"D x 18-23"H Stocked in Black vinyl

A | B

Capri / Side Chair

XSL21102 List <del>\$339</del>

**Overall Dimensions** 23"W x 24.5"D x 34.5"H

Seat Dimensions 20"W x 20"D x 18.5"H Black Leather-Like Vinyl.

### Wood Guest Seating

Stylish wood guest seating for reception areas and private offices. Solid wood construction with Leathertek seating surfaces.



Wood Guest / Seating with Leathertek 1700L List <del>\$969</del>

**Overall Dimensions** 23"W x 25.5"D x 33"H

Seat Dimensions 21"W x 18"D x 19"H Wood guest seating – Leathertek

### **FEATURES:**

**Upholstery Options:** 



### Available Classic Finishes:











### Rudnick Wood Guest Seating

Rudnick has the perfect addition to any office with their side chair options. Available in Cherry and Royal Mahogany frames.

### Truman 2 / Wood Guest Chair with Back and Seat Cushions (shown above)

Fabric Option: SOTRUM-2-CHY-BLK, SOTRUM-2-MAH-BLK \$769.00-

Vinyl Option: SOTRUM-2V-MAH-VYL,SOTRUM-2V-CHY-VYL -\$769.00-

Comes standard Cherry or Royal Mahogany frame with with a black fabric back and seat cushion, or a black vinyl back and seat cushion.



### Gate 1 / Wood Guest Chair

SOGATE-1-CHY-BLK, SOGATE-1-MAH-BLK, SOGATE-1V-CHY-VYL, SOGATE-1V-MAH-VYL \$729.00-

Comes standard Cherry or Royal Mahogany frame and black fabric and vinyl cushion.

Standard Fabrics:



Truman 1 / Wood Guest Chair sotrum-1-CHY-BLK, sotrum-1-MAH-BLK, sotrum-1V-CHY-VYL, sotrum-1V-MAH-VYL -\$729.00-

Comes standard Cherry or Royal Mahogany frame and black fabric and vinyl cushion.





End Table—**SO**ALP 103 <del>\$505.00</del> Coffee Table—**SO**ALP 102 <del>\$681.00</del>



Finishes Available: Royal Mahogany



131

Pricing subject to change

### **Bleeker Street Wood Shell Chairs**

Discover lasting performance in a clearly simple package. Bleeker Street Seating combines cool, minimalist design with high performance materials to bring style and functionality to every space. Offered in a regular-height chair as well as bistro-height with low profile back.

### Bleeker Street Wood / Shell Chair

WorkSimpli

198C List <del>\$349</del>

Chrome frame.

**Overall Dimensions** 18.5"W x 22.5"D x 33.5"H

Seat Dimensions 17"W × 17.25"D × 18.5"H Stocked in White, Newport Grey, and Modern Walnut on



### Bleeker Street Wood / Shell Bistro-Height Stool

### ST197 List <del>\$399</del>

**Overall Dimensions** 18"W x 22.5"D x 34.5H

**Seat Dimensions** 16.5"W x 18"D x 29.5"H

Stocked in White, Newport Grey, Modern Walnut on Chrome frame. Non-Stackable Bleeker Street Wood / Shell Bistro-Height Stool

### ST198 *List <del>\$449</del>*

**Overall Dimensions** 17"W x 22.5"D x 44.25"H

**Seat Dimensions** 17"W x 17.25"D x 29.5"H

Stocked in White, Newport Grey, and Modern Walnut on Chrome frame; non-stackable.



Available Finishes:



Seating / Multi-Use

Pricing subject to change



### Stacking and Bar Height Chairs

Multi-purpose stackable seating that is both versatile and economical, Budget Stacking Chairs are an ideal solution for offices, meeting rooms or dining areas. Choose from the series that best suits your needs. All stacking chairs are of heavy duty construction and built to be both functional and comfortable.

 Agenda Plus / Stacking Chair
 3080
 List <del>\$196</del>

> **Overall Dimensions** 21"W x 24"D x 31"H

**Seat Dimensions** 18"W x 16.75"D x 17.75"H Stocked in Black and White with Chrome Frame.



### Agenda Plus / Bar Height Chair 3085FR/3085SB List \$328

**Overall Dimensions** 20"W x 25"D x 43.5"H

Seat Dimensions 18"W x 17"D x 29"H Stocked in Black and White with Chrome Frame. \*Non Stackable



### Agenda 3084 List \$224

**Overall Dimensions** 21.5"W x 22.75"D x 31.5"H

Seat Dimensions 18"W x 16.75"D x 17.75"H Stocked in Black with Chrome Frame only.

### Agenda Plus / Stacking Chair with Arms 3081

List <del>\$224</del>

**Overall Dimensions** 24.5"W x 22.75"D x 31"H

**Seat Dimensions** 18"W x 16.75"D x 17.75"H

Stocked in Black and White with Chrome Frame. All arm caps are black.



WorkSimpli



Agenda Plus / 4-Wheel Dolly 3080D List \$186

Holds 20-25 3080 chairs.

### Color Options: Models 3085FR, 3085SB, 3080, and 3081

Black

White

### Stacking and Folding Chairs

The Folding chairs are designed with strength and durability in mind. All feature reinforced tubular steel frame with powder coat metal finish, nonmarring floor glides and fold flat for easy handling and storage.

### Stack Chair XSL18221BLK List \$149

**Overall Dimensions** 17.5"W x 19.5"D x 33.5"H

**Seat Dimensions** 16"W x 14.5"D x 18"H

Black Vinyl seat with Silver Veivn Black Frame. Stacks up to 16 high.





### Steel Folding Chair with Padded Seat and Plastic Back

### 1321BLKSIL *List <del>\$189</del>*

Charcoal Frame

134

**Overall Dimensions** 19"W x 22"D x 35.5"H

Seat Dimensions 18.5"W x 17"D x 17.25"H Stocked in Black Fabric Seat with



### Metal Folding Chair SOXSL2601 List \$125 ea.

### **Overall Dimensions** 18.75"W x 20.75"D x 29.5"H

**Seat Dimensions** 16"W x 16"D x 17.75"H

Powder coat frame. Double hinged and double braced. Padded seat & back.

### Boxed and sold 4 per carton. Carton of 4 List: <del>\$476</del>

Color Options: French Beige Vinyl/Beige Frame, Warm Grey Vinyl/Grey Frame, Dark Midnight Blue Vinyl/Char-Blue Frame, and Midnight Black Vinyl/Black Frame



### Folding Chair soxsL601 List <del>\$95 ea.</del>

**Overall Dimensions** 18.25"W x 20.25"D x 29.5"H

Seat Dimensions 16"W x 16"D x 17.25"H Triple brace and double hinged.

### **Boxed and sold 4 per carton.**

Color Options: Beige, Grey, Brown, Char-Blue, and Black







### Folding Chair Dolly SOXSL169

35"W x 66"D x 75"H Holds up 50-84 Model #1321, **SO**2601, **SO**601



19.25"W x 75.5"D x 40"H

Vertical Storage Folding Chair Dolly; 35 Chair Capacity; Weight Capacity 900lbs.

### Folding Chair Dolly SOXSLDY101

19.5"W x 105"D x 40.25"H

Vertical Storage Folding Chair Dolly; 50 Chair Capacity; Weight Capacity 900lbs.



FEATURES:

.

Light weight sleek design

• Textured tabletop surface is

Gravity lock with clicking

smooth enough for writing


MTL standards

Powder coated tubular frame

Meets or exceeds test BIFMA &

### Blow Molded Folding Tables are strong, durable and light weight. Perfect for outdoors

or indoors, constructed of durable plastic that will not chip, crack or warp. Surface resists stains and cleans with mild dish soap. Legs and support structure are powder coated heavy gauge. The tables are 40% lighter than comparable wood tables. Available in Speckled Grey Top with Charcoal Legs.



representative for details.

LIST

\$319.00

\$359.00

\$379.00

\$291.00

\$365.00

\$432.00

\$640.00

\$355.00

\$569.00

\$569.00

LIST

LIST

LIST

\$379.00

\$725.00

\$865.00

LIST

LIST

\$815.00

<del>\$975.00</del>

135

\$739.00

LIST

LIST

Pricing subject to change

136



### Commercial <sup>3</sup>/<sub>4</sub>" <u>Top Folding Table Features</u>

- ¾" two-sided, dent, scratch, & water resistant thermal fused laminate top
- 1" 18 gauge steel pedestal legs on rectangular tables
- 1" 18 gauge wishbone legs on round tables
- $1^{5/8}$ " one piece steel apron
- Mar-proof plastic foot caps & edge molding

- Automatic lock-open mechanism
- Custom fixed height, 22" to 39" (not available on 18" wide or round tables)
- Short adjustable height leg, 17" to 27" Same price. No QSP. Add –S to model #

### FOLDING TABLES Commercial Laminate

FIXED HEIGHT	BT	0
Standard 29" MODEL	SIZE	LIST
<b>SO</b> CF1848TF	18 x 48	<del>\$254.00</del>
<b>SO</b> CF1860TF	18 x 60	<del>\$268.00</del>
<b>SO</b> CF1872TF	18 x 72	<del>\$293.00</del>
<b>SO</b> CF1896TF	18 x 96	<del>\$337.00</del>
<b>SO</b> CF2448TF	24 x 48	<del>\$268.00</del>
<b>SO</b> CF2460TF	24 x 60	<del>\$290.00</del>
<b>SO</b> CF2472TF	24 x 72	<del>\$324.00</del>
<b>SO</b> CF2496TF	24 x 96	<del>\$366.00</del>
<b>SO</b> CF3048TF	30 x 48	<del>\$302.00</del>
SOCF3060TF	30 x 60	<del>\$315.00</del>
<b>SO</b> CF3072TF	30 x 72	<del>\$344.00</del>
<b>SO</b> CF3096TF	30 x 96	<del>\$410.00</del>
<b>SO</b> CF3672TF	36 x 72	<del>\$395.00</del>
<b>SO</b> CF3696TF	36 x 96	<del>\$456.00</del>
<b>SO</b> CF48TF	48" Round	\$422.00
<b>SO</b> CF60TF	60" Round	<del>\$544.00</del>

ADJUSTABLE HEIGH	IT (BTC	$\mathbf{\hat{c}}$		
22" to 32" in 1" increments				
MODEL	SIZE	LIST		
SOCFA2448TF	24 x 48	<del>\$332.00</del>		
SOCFA2460TF	24 x 60	<del>\$357.00</del>		
SOCFA2472TF	24 x 72	<del>\$384.00</del>		
SOCFA3048TF	30 x 48	<del>\$364.00</del>		
<b>SO</b> CFA3060TF	30 x 60	<del>\$379.00</del>		
SOCFA3072TF	30 x 72	<del>\$420.00</del>		
SOCFA3096TF	30 x 96	<del>\$480.00</del>		
SOCFA3672TF	36 x 72	<del>\$467.00</del>		
SOCFA3696TF	36 x 96	<del>\$534.00</del>		
BTO 12 units or less normally ship in				

5 business days. All sizes and colors.

		٦	U



CF6OTF



### STANDARD COLOR COMBINATIONS

TOP	WALNUT	MEDIUM OAK	BLACK GRANITE	GRAY GRANITE
T-MOLD	BLACK	BROWN	BLACK	GRAY
FRAME	BROWN	BROWN	BLACK	GRAY







### Files + Storage

### Our commercial grade filing products offer premium features and unmatched value.

With added functionality and ergonomic design, these cabinets are welcome additions to any office. All of our cabinets are built of steel and feature ball-bearing slides providing a long-lasting and durable product made for high-volume, daily use. Our broad line of file cabinets include vertical, lateral and pedestal files. Affordable prices make these filing products a great value and smart choice.

### Premium Mobile Pedestals

All drawers on easy rolling ball-bearing suspension. Heavy gauge steel. Locking drawers. Attractive full pull handles. Double wall fronts. Full suspension file drawers. Meets ANSI / BIFMA Specifications. Limited Lifetime Warranty.

### Locking File/File Pedestal with Glides CPSFF List \$779 **Overall Dimensions**

15"W x 22"D x 26.5"H



**REENGUARD**®



Top Quality ull Extension Drawer Slide

> **Optional Locking Caster CPPCASTERS** List \$57

Optional locking casters for CPSFF, CPSBBF, and CMPBF



**Box/File** Pedestal CMPBF List \$594

**Box/File Hanger** 

Bracket w/ USB

\*Needed to install pedestal

Silver

**CMPHBUSB** 

List \$229

Overall Dimensions 10"W x 20.25"D x 21"H



### Locking Box/Box/File Pedestal with Glides **CPSBBF** List \$779

**Overall Dimensions** 15"W x 22"D x 26.5"H

**Cushions for Metal Pedestals** PLCUSH1522 List \$199

Fabrics avaible below. For use with CPSBBF, CPSFF, CPSBF.



**Mobile Locking Box/File Pedestal** CPSBF List \$698

Includes casters **Overall Dimensions** 15"W x 22"D x 22.25"H



### FINISHES:

### Available Fabrics for PLCUSH1522:



### Available Finishes for the CPSFF, CPSBBF & CPSBF







### **Classic Mobile Pedestals**

3 mil PVC Tough Edge on all exposed edges. Choice of laminate finishes. Top quality Steel Ball Bearing Drawer Slides. Flared drawer pulls for an enhanced look. Core removable locks. Fits under most desks. Accommodates letter & legal files. Casters included.



Locking Mobile Box/Box/File Pedestal

**Overall Dimensions** 16"W x 22"D x 28.5"H

Floating hidden casters.

### FINISHES:

### Available Finishes:



Not all finishes are available on each pedestal, please call for details.

Locking Mobile File/File Pedestal PL149 *List* \$970-

**Overall Dimensions** 16"W x 22"D x 28.5"H

Locking Mobile Box/File Pedestal PL1007 List \$754-

**Overall Dimensions** 16"W x 22"D x 22.5"H





### Handle Options:



PLPULLHLBLK List <del>\$39</del>-Black—standard on Cherry Mabogany

Cherry, Mahogany, Maple and Aspen. Optional on all other finishes.





PLPULLHLNI List <del>\$39</del> Nickel – standard on Espresso, Modern Walnut, Newport Gray

and White. Optional on

all other finishes. PLPULLA Black List <del>\$39</del> Silver List <del>\$39</del> Angle Drawer Pull available in Black and Silver



WSPULLRECT Black List-<del>\$39</del>-Silver List-<del>\$39</del>-Rectangular Drawer Pull available in Black and Silver



PLPULLCYL Black List \$39-Silver List \$39-Cylinder Drawer Pull available in Black and Silver

142



2 Drawer Letter	with Lock 15" Wide	List
WSVF2LT25BLK	15"W x 25"D x 28.38"H	<del>\$399.00</del>
WSVF2LT25PTY	15"W x 25"D x 28.38"H	<del>\$399.00</del>
WSVF2LT25LGY	15"W x 25"D x 28.38"H	<del>\$399.00</del>
2 Drawer Legal	with Lock 18" Wide	List
WSVF2LG25BLK	18"W x 25"D x 28.38"H	<del>\$439.00</del>
WSVF2LG25PTY	18"W x 25"D x 28.38"H	<del>\$439.00</del>
WSVF2LG25LGY	18"W x 25"D x 28.38"H	<del>\$439.00</del>
4 Drawer Letter	with Lock 15" Wide	List
WSVF4LT25BLK	15"W x 25"D x 52"H	<del>\$679.00</del>
WSVF4LT25PTY	15"W x 25"D x 52"H	<del>\$679.00</del>
WSVF4LT25LGY	15"W x 25"D x 52"H	<del>\$679.00</del>
4 Drawer Legal	with Lock 18" Wide	List
WSVF4LG25BLK	18"W x 25"D x 52"H	<del>\$729.00</del>
WSVF4LG25PTY	18"W x 25"D x 52"H	<del>\$729.00</del>
WSVF4LG25LGY	18"W x 25"D x 52"H	<del>\$729.00</del>
5 Drawer Letter	with Lock 15" Wide	List
SOWSVF5LT26BLK	15"W x 26.5"D x 61.38"H	<del>\$964.00</del>
SOWSVF5LT26PTY	15"W x 26.5"D x 61.38"H	<del>\$964.00</del>
SOWSVF5LT26LGY	15"W x 26.5"D x 61.38"H	<del>\$964.00</del>
5 Drawer Legal	with Lock 18" Wide	List
SOWSVF5LG26BLK	18"W x 26.5"D x 61.38"H	<del>\$1,019.00</del>
SOWSVF5LG26PTY	18"W x 26.5"D x 61.38"H	<del>\$1,019.00</del>
SOWSVF5LG26LGY	18"W x 26.5"D x 61.38"H	<del>\$1,019.00</del>



### Available Finishes:



### Pricing subject to change.





#### **Classic Laminate Storage**

3 mil PVC Tough Edge on all exposed edges. Choice of laminate finishes. Flared pulls for an enhanced look. Core removable locks. Adjustable shelves.



A. Storage Cabinet 37.25"H LIST				
PL152	35.5"W x 22"D x 37.25"H	<del>\$1,125.00</del>		
B. Sto	LIST			
PL113	35.5"W x 22"D x 29"H	<del>\$748.00</del>		
C. Buffet Credenza				
PL172	35.5"W x 22"D 38"H	<del>\$1,849.00</del>		
D. Sto	rage Cabinet 66"H	LIST		
PL151	35.5"W x 22"D x 66"H	<del>\$1,856.00</del>		
E. Personal Unit 65.5"HLIST				
PL150*	17.75"W x 23.75"D x 65.5"H	<del>\$1,423.00</del>		
*Door is rev	versable			

#### F. Wardrobe Unit 65.5"H LIST PL207\* 24.25"W x 23.75"D x 65.5"H \$2,585.00

This item is only available in Aspen, Espresso, Newport Grey, Modern Walnut & White only















#### 🖰 WorkSimpli

### WorkSimpli Steel Storage Cabinets

WorkSimpli storage cabinets are designed for commercial and residential use. Durable fully welded steel construction with non-porous surface that is easy to clean and disinfect. Cabinet security is enhanced with three-point locking system and two adjustable front glides make for easy leveling.

*WSSC361872	36"W x 18"D x 72"H	<del>\$1,119.00</del>
*Stocking in Black, and L	Light Grey	
SOWSSC362472	36"W x 24"D x 72"H	<del>\$1,339.00</del>
B. Combinatio	n Cabinet	LIST
OWSCC361872	36"W x 21"D x 72"H	\$1,285.00
supplies and tools.	ge. Ample shelf space for reco Extended space with rod to h or long cleaning equipment and	ang
C. Janitorial Ca		LIST
SOWSJC301872	30"W x 18"D x 72"H	<del>\$905.00</del>
esigned to organi. equipment.	ize all your cleaning supplies ar	าด







144

Files and Storage

#### **Fire Files**

High-side drawer bodies. Full suspension file drawers. Insulation between all drawers. Field-replaceable panels. Exclusive powder-coated finish. Insulation is oven-dried and reinforced with welded wire. Limited Lifetime Warranty and free after-fire replacement.

#### 31" Deep Standard 4-Drawer Vertical Files UL Class 350 1-Hour (Classic Series)

SO41831C PA	Parchment/Letter-Size	17.75"W x 31"D x 52.75"H	\$6,539.00
SO41831C BL	Black/Letter-Size	17.75"W x 31"D x 52.75"H	<del>\$6,539.00 + +</del>
SO42131C PA	Parchment/Legal-Size	20 "W x 31"D x 52.75"H	<del>\$6,713.00 \$</del>
SO42131C BL	Black/Legal-Size	20 "W x 31"D x 52.75"H	<del>\$6,713.00</del>

#### 25" Deep Standard Vertical Files 4-Drawer

UL Class 350 1-Hour (Classic Series)			LIST
SO41825C PA	Parchment/Letter-Size	17.75"W x 25"D x 52.75"H	<del>\$5,397.00</del>
SO41825C BL	Black/Letter-Size	17.75"W x 25"D x 52.75"H	\$5,397.00
SO42125C PA	Parchment/Legal-Size	20"W x 25"D x 52.75"H	\$5,489.00
SO42125C BL	Black/Legal-Size	20"W x 25"D x 52.75"H	<del>\$5,489.00</del>





#### Patriot Files — American Made Patriot

Economically priced for today's economy yet features FireKing's signature integrity and high quality, and has been awarded the prestigious UL class 350° one hour fire rating. Features cam key lock, recessed handles, powder coat finish.

LIST

4- Drawer			LIST
<b>SO</b> 4P1831C PA <b>SO</b> 4P1831C BL <b>SO</b> 4P2131C PA <b>SO</b> 4P2131C BL	Parchment/Letter-Size Black/Letter-Size Parchment/Legal-Size Black/Legal-Size	17"W × 31"D × 52.75"H 17"W × 31"D × 52.75"H 20"W × 31"D × 52.75"H 20"W × 31"D × 52.75"H	\$3,949.00 \$3,949.00 \$4,168.00 \$4,168.00
2- Drawer			LIST
SO2P1831C PA SO2P1831C BL SO2P2131C PA SO2P2131C PA SO2P2131C BL	Parchment/Letter-Size Black/Letter-Size Parchment/Legal-Size Black/Legal-Size	17"W x 31"D x 27.75"H 17"W x 31"D x 27.75"H 20.75"W x 31"D x 27.75"H 20.75"W x 31"D x 27.75"H 20.75"W x 31"D x 27.75"H	\$2,549.00 \$2,549.00 \$2,733.00 \$2,733.00

#### Fire Proof Lateral Files — American Made

FireKing's lateral files offer you all the features of the vertical files in a sleek design. They are fully equipped to handle both letter and legal hanging files - no additional frames are required. They are available in 2, 3, and 4 drawer sizes, with a U.L.-listed Medeco key lock. Peace of **SO**4-4422-C mind that fits your office and your sense of **SO**4-3822-C style. These lateral files are available on an SO3-4422-C SO3-3822-C express ship basis in a broad spectrum of SO2-4422-C SO2-3822-C powder coated colors with a short lead time.



1000

#### Lateral Files - U.L. Class 350 One-Hour

2	4 Drawer - 44"W
2	4 Drawer - 38"W
0	3 Drawer - 44"W
0	3 Drawer - 38"W
2	2 Drawer - 44"W
2	2 Drawer - 38"W


LIOT	
<del>\$12,179 \$10,134</del>	
<del>\$10,614</del>	<del>1.0</del> (
<del>\$9,208.</del>	00
<del>\$7,542.</del>	00
\$6,956.	00

пет



#### 8300 Lateral Files Series

Meets or exceeds ANSI-BIFMA requirements. Core removable locks. Counter weights included with anti-tip.



Black









#### HL8000 Series Lateral Files

Lateral files by Hirsh Industries. Reinforced base construction. Heavy-duty, three piece, precision steel ball bearing slide suspension. Powder coat finish. Letter or legal filing. Limited lifetime warranty. Meets or exceeds ANSI-BIFMA standards.



2 Draw	2 Drawer with Lock 36" Wide LIST				
<b>SO</b> 17450 <b>SO</b> 17631	Putty Charcoal	36"W x 18.75"D x 28" H 36"W x 18.75"D x 28" H	<del>\$1,119.00</del> <del>\$1,119.00</del>		
3 Draw	er with Lo	ock 36" Wide	LIST		
<b>SO</b> 17633	Putty	36"W x 18.75"D x 40.5" H	<del>\$1,439.00</del>		
<b>SO</b> 17634	Black	36"W x 18.75"D x 40.5" H	<del>\$1,439.00</del>		
<b>SO</b> 17635	Light Gray	36"W x 18.75"D x 40.5" H	<del>\$1,439.00</del>		
0017000	Charcoal	36"W x 18.75"D x 40.5" H	<del>\$1,439.00</del>		
<b>SO</b> 17636	Gharcuai	30 W X 10.73 D X 40.5 11	¢1,100100		
4 Draw	er with Lo	ock 36" Wide	LIST		
4 Draw <b>so</b> 17453	er with Lc	ock 36" Wide 36"W × 18.75"D × 52.5"H	LIST -\$1,699.00		
4 Draw <b>so</b> 17453 <b>so</b> 17632	er with Lc Putty Charcoal	ock 36" Wide 36"W x 18.75"D x 52.5"H 36"W x 18.75"D x 52.5"H	LIST		
4 Draw <b>so</b> 17453 <b>so</b> 17632	er with Lc Putty Charcoal	ock 36" Wide 36"W × 18.75"D × 52.5"H	LIST -\$1,699.00		



2 Draw	2 Drawer with Lock 42" Wide LIST				
<b>SO</b> 17456	Putty	42"W x 18.75"D x 28"H	\$1,189.00		
<b>SO</b> 17457	Black	42"W x 18.75"D x 28"H	<del>\$1,189.00</del>		
<b>SO</b> 17458	Light Gray	42"W x 18.75"D x 28"H	\$1,189.00		
<b>SO</b> 17642	Charcoal	42"W x 18.75"D x 28"H	\$1,189.00		
3 Draw	er with I o	ck 42" Wide	LIST		
<b>SO</b> 17643	Putty	42"W x 18.75"D x 40.5"H	<del>\$1,519.00</del>		
<b>SO</b> 17644	Black	42"W x 18.75"D x 40.5"H	<del>\$1,519.00</del>		
<b>SO</b> 17645	Light Gray	42"W x 18.75"D x 40.5"H	<del>\$1,519.00</del>		
<b>SO</b> 17646	Charcoal	42"W x 18.75"D x 40.5"H	<del>\$1,519.00</del>		
4 Draw	er with Lo	ck 42" Wide	LIST		
<b>SO</b> 17459	Putty	42"W x 18.75"D x 52.5"H	<del>\$1,799.00</del>		
SO17439	Black	42 W X 18.75 D X 52.5 H	<del>\$1,799.00</del>		
SO17400 SO17461	Light Gray	42"W x 18.75"D x 52.5"H	<del>\$1,799.00</del>		
SO17647	Charcoal	42"W x 18.75"D x 52.5"H	\$1,799.00		
5 Draw	er with Lo	ck 42" Wide*	LIST		
<b>SO</b> 17648	Putty	42"W x 18.75"D x 68"H	<del>\$2,497.00</del>		
<b>SO</b> 17649	Black	42"W x 18.75"D x 68"H	\$2,497.00		
<b>SO</b> 17650	Light Gray	42"W x 18.75"D x 68"H	\$2,497.00		
<b>SO</b> 17651	Charcoal	42"W x 18.75"D x 68"H	\$2,497.00		
*Includes Rising Shelf Binders fin in Top Roll-Out Shelf					
Drawer	Accessor	ries	LIST		
<b>SO</b> 15299	Lateral File Di	ividers (sold as pack of 10)	<del>\$99.00</del> 1529		
<b>SO</b> 15300	Front To Back	K Rails (sold as pack of 4)	\$49.00		
			181		





148

#### **Metal Bookcases**

Fully adjustable shelves adjust on 1" centers plus raised bottom shelf. Welded steel construction. Powder coat finish. Shipped assembled.



2 Shelf Bookca	LIST	
SOWSBC230	30"H x 34.5"W x 13"D	<del>\$449.00</del>
3 Shelf Bookca	SE (2 Adjustable Shelves)	LIST
SOWSBC342	42"H x 34.5"W x 13"D	<del>\$509.00</del>
4 Shelf Bookca	ase (3 Adjustable Shelves)	LIST
SOWSBC460	60"H x 34.5"W x 13"D	<del>\$679.00</del> -
5 Shelf Bookca	LIST	
SOWSBC572	72"H x 34.5"W x 13"D	<del>-\$749.00</del>
6 Shelf Bookca	ase (4 Adjustable Shelves)	LIST
SOWSBC682	82"H x 34.5"W x 13"D	<del>\$869.00</del>







#### **Bookcases**

Fully adjustable shelves adjust on 1" centers plus raised bottom shelf. 200lb. shelf capacity. Welded steel construction. Durable non-porous surface is easy to clean and disinfect. Shipped assembled.

PL154	32"W x 14"D x 30"H	\$385.00
18"H Bookca 3 Adjustable, 1		LIST
L155	32"W x 14"D x 48"H	\$508.00
71"H Bookca 4 Adjustable, 2		LIST
4 Adjustable, 2	Fixed Shelves)	







\$768.00

30"H Corner Bookcase (1 Adjustable Shelf) LIST

PL160

24"W x 24"D x 30"H

36"H Corner	Bookcase			
(2 Adjustable, 1 Fixed Shelves) LIST				
PL161	15"W x 15"D x 36"H	\$558.0		

15"W x 15"D x 36"H \$558.00



#### Standard Traditional Cabinets

Storage solution for individual storage and tight places. Quality welded construction with premium quality steel, four adjustable shelves, and reinforced doors. Powder coated finish, chrome handles, adjustable shelves and raised base.

A. Four Adjustab	le Shelves	30"W x 15"D	x 72"H	LIST
SO7215-MGY SO7215-CPY	Medium Grey		150 lb shelf cap 150 lb shelf cap	
SO7215-BLK	Black		150 lb shelf cap	
B. Four Adjustab	la Shalvas	30"W x 18"D	v 70"LI	
		30 W X 10 D	X / 2 H	LIST
<b>SO</b> 721830-MGY			150 lb shelf cap	
	Medium Grey	123.5 lbs utty123.5 lbs		\$569.00 ea. \$569.00 ea.

Available in Black, Medium Grey and Champagne Putty.

#### Janitorial Cabinets

Storage solution is ideal for organizing your maintenance products. It provides three half shelves for cleaning supplies, extra tall storage space for brooms, vacuums and more and a pan style bottom to retain buckets and other supplies. \*Special Order

C. Fully Welded Shelves	36"W x 18"D x 6	64"H	LIST
SOJAN6618DH-MGY Medium G	arey 99.0 lbs	75 lb shelf cap	<del>\$646.00 ea.</del>
SOJAN6618DH-SND Sand	99.0 lbs	75 lb shelf cap	<del>\$646.00 ea.</del>
SOJAN6618DH-CPY Champage	ne Putty 99.0 lbs	75 lb shelf cap	<del>\$646.00 ca.</del>
SOJAN6618DH-LGY Light Grey	99.0 lbs	75 lb shelf cap	<del>\$646.00 ea.</del>
SOJAN6618DH-BLK Black	99.0 lbs	75 lb shelf cap	<del>\$646.00 ca.</del>

#### Jumbo Traditional Cabinets

Optimal storage solution for extra capacity and heavy loads. Super heavy-duty construction with premium quality steel and leaf hinges. Powder coated finish, chrome handles, adjustable shelves and raised base. \*Special Order

D. One Adjustable S	Shelf 48"W	′ x 18"D x 4	42"H	LIST
SOJ1842SU-MGY	Medium Grey	121.0 lbs	400 lb shelf cap	<del>\$685.00 ea.</del>
SOJ1842SU-SND	Sand	121.0 lbs	400 lb shelf cap	<del>\$685.00 ea.</del>
SOJ1842SU-CPY	Champagne Putty	121.0 lbs	400 lb shelf cap	<del>\$685.00 ea.</del>
SOJ1842SU-LGY	Light Grey	121.0 lbs	400 lb shelf cap	<del>\$685.00 ea.</del>
SOJ1842SU-BLK	Black	121.0 lbs	400 lb shelf cap	<del>\$685.00 ea.</del>
E. One Adjustable S	Shelf 48"V	V x 24"D x	42"H	LIST
SOJ2442SU-MGY	Medium Grey	135.0 lbs	400 lb shelf cap	<del>\$726.00 ea.</del>
SOJ2442SU-SND	Sand		400 lb shelf cap	
SOJ2442SU-CPY	Champagne Putty	135.0 lbs	400 lb shelf cap	<del>\$726.00 ea.</del>
SOJ2442SU-LGY	Light Grey	135.0 lbs	400 lb shelf cap	\$726.00 ea.
SOJ2442SU-BLK	Black	135.0 lbs	400 lb shelf cap	<del>\$726.00 ea.</del>
F. Four Adjustable S	Shelves 48"V	V x 18"D x	78"H	LIST
SOJ1878SU-MGY	Medium Grey	203.0 lbs	400 lb shelf cap	<del>\$990.00 ea.</del>
SOJ1878SU-SND	Sand	203.0 lbs	400 lb shelf cap	<del>\$990.00 ea.</del>
SOJ1878SU-CPY	Champagne Putty	203.0 lbs	400 lb shelf cap	<del>\$990.00 ea.</del>
SOJ1878SU-LGY	Light Grey	203.0 lbs	400 lb shelf cap	<del>\$990.00 ea.</del>
SOJ1878SU-BLK	Black	203.0 lbs	400 lb shelf cap	<del>\$990.00 ea.</del>
G. Four Adjustable	Shelves 48"V	V x 24"D x	78"H	LIST
SOJ2478SU-MGY	Medium Grey	233.0 lbs	400 lb shelf cap	\$1,076.00 ea.
SOJ2478SU-SND	Sand	233.0 lbs	400 lb shelf cap	\$1,076.00 ea.
SOJ2478SU-CPY	Champagne Putty	233.0 lbs	400 lb shelf cap	\$1,076.00 ea.
SOJ2478SU-LGY	Light Grey	233.0 lbs	400 lb shelf cap	\$1,076.00 ea.
SOJ2478SU-BLK	Black	233.0 lbs	400 lb shelf cap	\$1,076.00 ea.
Standard Colors				
	Sand Champag (SND) Putty (CF	ne/LightG Y) (LGY)		Black (BLK)



Α.







В.







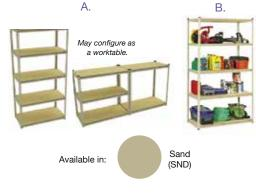




C.

Op

Av



#### Stur-D-Stor Shelving

Horizontal or vertical configuration. Industrial grade particle board decking, assembles in minutes, protective post caps/feet and painted with a tough, long lasting epoxy finish.

A. Five Adjustable Shelves	36.5"W	/ x 18.5"D x 72"H	LIST
SOLSS-361872	88.0 lbs	1000 lb shelf cap	\$294.00
B. Five Adjustable Shelves	48.5"W	/ x 24.5"D x 84"H	LIST
SOLSS-482484	142.0 lbs	850 lb shelf cap	\$380.00

#### **Commercial Clip Shelving**


Open style units provide convenient access and complete visibility of contents, while closed style units keep contents from falling off the shelves. Compression clips make adjusting shelves a simple and convenient inted with a tough, long lasting epoxy finish.

C. D. Compr	essior
proces	s. Pair
C. Six A SOESP	
C. Six A SOESP	
C. Six A SOESP	
D. Six A SOESP	
pen Style Closed Style SOESP	
vailable in: Medium Grey (MGY)	-

C. Six Adjustable Shelves Op	en	36"W x 12"D x 75"H	LIST
SOESP-6-1236	53.0 lbs	250 lb shelf cap	\$226.00
C. Six Adjustable Shelves Op	en	36"W x 18"D x 75"H	LIST
SOESP-6-1836	68.0 lbs	250 lb shelf cap	<del>\$269.00</del>
C. Six Adjustable Shelves Op	en	36"W x 24"D x 75"H	LIST
SOESP-6-2436	77.0 lbs	250 lb shelf cap	\$330.00
D. Six Adjustable Shelves Clo	osed	36"W x 12"D x 75"H	LIST
SOESPC-6-1236	78.0 lbs	250 lb shelf cap	<del>\$361.00</del>
D. Six Adjustable Shelves Clo	osed	36"W x 18"D x 75"H	LIST
SOESPC-6-1836	108.0 lbs	250 lb shelf cap	<del>\$398.00</del>
D. Six Adjustable Shelves Clo	osed	36"W x 24"D x 75"H	LIST
SOESPC-6-2436	121.0 lbs	250 lb shelf cap	<del>\$464.00</del>

#### Steel Lockers

\*Special order to meet customer needs. Tennsco lockers are the strong, silent type. Our unique locker construction stands up to years of the toughest use, yet keep functioning like new. Storage to keep items secure and safe. Multiple door options and configurations available. Special order only.





# Whiteboards, floormats, power centers and more.

Don't forget your accessories - we have everything for your office needs.

154





A. VISIONA	RY® MAGNETIC G	LASS DRY ERAS	E WHITEBC	DARD
SO83843	Gloss White	3'W x 2'H	19 lbs	<del>\$197.54</del>
83844	Gloss White	4'W x 3'H	42 lbs	<del>\$428.50</del>
83845	Gloss White	6'W x 4'H	79 lbs	<del>\$841.33</del>
83846	Gloss White	8'W x 4'H	104 lbs	<del>\$1,057.58</del>
B. VISIONAR	Y® HIERARCHY MA	GNETIC GLASS [	DRY ERASE	BOARD
SO83844-H	Specify Color	4'W x 3'H	42 lbs	\$456.50
<b>SO</b> 83845-H	Specify Color	6'W x 4'H	79 lbs	<del>\$1,079.14</del>
<b>SO</b> 83846-H	Specify Color	8'W x 4'H	104 lbs	<del>\$1,158.37</del>

# Visionary<sup>®</sup> Magnetic Glass Dry Erase Whiteboard Color Options.



#### **Standard Features**

Compatible with any dry/wet-erase marker, grease pen, etc. Easily cleans without ghosting or staining. Accepts rare earth magnets.

Simple and sturdy mounting devices are padded to protect surface.

Includes aluminum accessory tray, set of magnets, and eraser. Optional glass accessory tray available separately.

Fifty year limited warranty. Has achieved GREENGUARD GOLD Certification.

	Guarantee	Writability	Erasability	Magnetic	Weight	Cost
Porcelain	50 Year	*****	*****	1	i i i	\$\$
Dura-Rite®	20 Year	****	****		i i	\$
Visionary <sup>®</sup>	50 Year	*****	*****	1		\$\$\$\$

A. Visionary<sup>®</sup> Magnetic Glass Dry Erase Whiteboard – Modernize your space with a functional and contemporary image. Visionary boards provide the best of a quality whiteboard with smart style. Borderless and seamless, in glossy white. Tempered safety glass ideal for use in any environment. Accepts rare earth magnets.

B. Visionary<sup>®</sup> Hierarchy Magnetic Glass Dry Erase Whiteboard – Smooth and cool gloss magnetic glass now available in a variety of colors to match your environment. Please specify color when ordering: red (HRED), orange (HORG), yellow (HYLW), green (HGRN), blue (HBLU), or navy (HNVY). Tempered safety glass for use in any environment. Accepts rare earth magnets.



D



White	Purple	Low Iron White	Red	Orange
Yellow	Green	Blue	Νανγ	

- A. Visionary<sup>®</sup> Move Mobile Magnetic Glass Board Get up to twice the functional space of a wall-mounted board. Ultra durable double-sided glass magnetic markerboard is a contemporary communication tool providing the highest quality writing and erasing experience. Accepts rare earth magnets. Available in gloss white.
- B. Visionary<sup>®</sup> Move Colors Frame and trim are made with platinum powder-coated steel for superior durability. This mobile board has all the qualities of the original, but is available in 9 color options, including low iron white for truer white coloration.
- C. Visionary<sup>®</sup> Curve Colors Featuring a powder-coated white steel frame, this mobile board has all the qualities of the original, but is available in eight color options, including low iron white for truer white coloration. Surface measures 47.2"H x 35.4"W.
- D. Hierarchy Grow & Roll Mobile Glass Board Ideal for use in collaborative learning environments, the dual-sided magnetic glass markerboard allows for multiple users, while the floor to stand surface maximizes use. Moves easily wherever you want it! Available in 9 color options, including low iron white for a purer white coloration.







A. VISIONARY® M	NOVE MOBILE MAGN	NETIC GLASS BOARI	C	
<b>SO</b> 74950	White	38"W x 72"H	156 lbs	<del>\$1,654.68</del>
<b>SO</b> 74951	White	73"W x 72"H	360 lbs	<del>\$2,707.30</del>
<b>B. VISIONARY® M</b>	IOVE COLORS			
SO74950-XXXX	Specify Color	38"W x 72"H	156 lbs	<del>\$1,654.68</del>
SO74951-XXXX	Specify Color	73"W x 72"H	360 lbs	<del>\$2,707.30</del>
SO74950-WHT	Low Iron White	38"W x 72"H	156 lbs	<del>\$1,833.00</del>
SO74951-WHT	Low Iron White	73"W x 72"H	360 lbs	<del>\$2,939.00 \$</del>
C. VISIONARY® C	URVE COLORS			
SO74957XXXX	Specify Color	36"W x 69"H	144 lbs	<del>\$1,507.90</del>
SO74957WHT	Low Iron White	36"W x 69"H	144 lbs	<del>\$1,986.65 \$</del>
D. HIERARCHY G	ROW & ROLL MOBII	LE GLASS BOARD		
SO84425XXXX	Specify Color	4'H x 3'W	150 lbs	<del>\$1,568.90</del>
SO84425WHT	Low Iron White	6'H x 4'W	150 lbs	<del>\$1,839.83 + +</del>
SO84426XXXX	Specify Color	6'H x 4'W	350 lbs	<del>\$2,441.19</del>
SO84426WHT	Low Iron White	6'H x 4'W	350 lbs	<del>\$2,748.68</del>

#### Pricing subject to change

A

156



「「「「「「」」」」

MOORECO



White Pu	ırple L	ow Iron White	Red	Orange
Yellow G	reen	Blue	Navy	
A. RAPPORT GLASS WALL				
SOGWA406GLOSSWHITE	White	6'W x 4'H	79 lbs	<del>\$994.39</del>
SOGWA406COLOR	Specify Color	6'W x 4'H	79 lbs	<del>\$1,345.46</del>
SOGWA406WHITE	Low Iron Whit	e 6'W x 4'H	79 lbs	<del>\$1,905.75</del>
SOGWA408GLOSSWHITE	White	8'W x 4'H	104 lbs	<del>\$1,187.60</del>
SOGWA408COLOR	Specify Color	8'W x 4'H	104 lbs	<del>\$1,572.88</del>
SOGWA408WHITE	Low Iron Whit	e 8'W x 4'H	104 lbs	<del>\$2,361.87</del>
SOGWA412GLOSSWHITE	White	12'W x 4'H	170 lbs	<del>\$1,864.09</del>
SOGWA412COLOR	Specify Color	- 12'W x 4'H	170 lbs	<del>\$2,477.48</del>
SOGWA412WHITE	Low Iron Whit	e 12'W x 4'H	170 lbs	<del>\$3,529.45</del>
SOGWA416GLOSSWHITE	White	16'W x 4'H	224 lbs	<del>\$2,208.13</del>
SOGWA416COLOR	Specify Color	- 16'W x 4'H	224 lbs	<del>\$2,936.12</del>
SOGWA416WHITE	Low Iron Whit	e 16'W x 4'H	224 lbs	<del>\$4,446.75</del>
B. MAGNE-RITE WHITEBOA	RD			
<b>SO</b> 219PB	White	3'W x 2'H	15 lbs	<del>\$229.24</del>
<b>SO</b> 219PC	White	4'W x 3'H	24 lbs	<del>\$315.00</del>
<b>SO</b> 219PD	White	4'W x 4'H	60 lbs	<del>\$404.95</del>
<b>SO</b> 219PG	White	6'W x 4'H	69 lbs	<del>\$556.00</del>
<b>SO</b> 219PH	White	8'W x 4'H	88 lbs	<del>\$716.00</del>
C. DURA-RITE <sup>®</sup> WHITEBOA	RD			
<b>SO</b> 212NB	White	3'W x 2'H	13 lbs	<del>\$218.09</del>
<b>SO</b> 212NC	White	4'W x 3'H	23 lbs	<del>\$283.01</del>
<b>SO</b> 212NG	White	6'W x 4'H	67 lbs	<del>-\$413.54 -</del>
<b>SO</b> 212NH	White	8'W x 4'H	83 lbs	<del>\$482.05</del>



..




- A. Rapport Glass Wall Modernize your walls with functional glass whiteboard, ideal for communication, collaboration, and creativity. Create a room-sized presentation surface. Steel-backed tempered safety glass accepts rare earth magnets. Available in 10 colors, including low iron white for purer white coloration.
- B. Magne-Rite Whiteboard Double-coated powder-coated magnetic steel surface enhances quality and durability. Rounded anodized aluminum Presidential Trim includes matching magnetic accessory tray. Ten year limited warranty.
- C. Dura-Rite<sup>®</sup> Whiteboard provide a wear-resistant and dustfree dry erase surface at an affordable price. HPL gives smooth writability and erasability.





#### Tempered Glass Chair Mats





#### Features:

- Made of 1/4" clear tempered glass to our patented specifications
- Five times stronger than common glass
- Capable of supporting thousands of pounds per mat
- Lifetime Limited Warranty against breaking or chipping
- 99.9% of surveyed buyers say they are delighted with their glass chair mats

#### Tempered Clear Glass Chair Mats Can withstand 1,000 lbs.

DIMENSION	LIST
36" x 48"	<del>\$318.00</del>
40" x 60"	\$440.00
44" x 50"	<del>\$411.00</del>
48" x 48"	<del>\$411.00</del>
48" x 60"	<del>\$503.00</del>
48" x 72"	<del>\$632.00</del>
	36" x 48" 40" x 60" 44" x 50" 48" x 48" 48" x 60"

**Clear Glass** 

#### WorkSimpli By EVENDEBINE

#### TrendSetter® Designer Chair Mats

- Transform your space with a designer chair mat
- Smooth rolling surface for ergonomic comfort
- Made in USA, Certified Woman-Owned Business

#### **Medium Pile Carpet Chair Mat**

Protects Carpet up to 3/4" (including padding) Limited Lifetime "No Crack Mat" Warranty

MODEL NO.	DESCRIPTION	LIST
SOESR119732	36"W x 48"D, Pewter, Rectangle	<del>\$172.50</del>
SOESR119742	36"W x 48"D, Dark Cherry, Rectangle	<del>\$172.50 \$</del>
SOESR119722	36"W x 48"D, Driftwood, Rectangle	<del>\$172.50</del>

#### **Hard Floor Chair Mat**

Protects wood, laminate, tile and other hard floor surfaces 1-Year Limited "No Crack Mat" Warranty

MODEL NO.	DESCRIPTION	LIST
SOESR119762	36"W x 48"D, Pewter, Rectangle	<del>\$138.00</del>
SOESR119772	36"W x 48"D, Dark Cherry, Rectangle	<del>\$138.00</del>
SOESR119752	36"W x 48"D, Driftwood, Rectangle	<del>\$138.00</del>



**Dark Cherry** 





**CRAFTED WITH A DURABLE LAMINATED TOP LAYER FOR LASTING BEAUTY** 

#### TrendSetter<sup>®</sup> Black Chair Mats

- Protect floors while adding a professional accent to your workspace
- Smooth rolling surface for reduced joint and muscle strain
- GREENGUARD Gold Certified
- Made in USA, Certified Woman-Owned Business

36"W x 48"D. Rectangle

#### Low Pile Carpet Chair Mat, Black

Protects Carpet up to 3/8" (including padding) Limited Lifetime "No Crack Mat" Warranty DESCRIPTION MODEL NO

ESR 128012





Protects wood, laminate, tile and other hard floor surfaces 1-Year Limited "No Crack Mat" Warranty

MODEL NO.	DESCRIPTION	LIST
ESR 132012	36"W x 48"D, Rectangle	<del>\$75.00</del>

#### Sit or Stand Mat<sup>®</sup> For Active Workspaces

- Anti-fatigue support combined with floor protection
- Easily fold for foam cushion, then unfold for full-size chair mat
- 1-Year Limited "No Crack Mat" Warranty
- Made in USA, Certified Woman-Owned Business

#### Sit or Stand Mat<sup>®</sup> For Hard Floors

Protects wood, laminate, tile and other hard floor surfaces

MODEL NO.	DESCRIPTION	LIST
ESR 184612	36"W x 53"D with 20"W x 18" Lip,	<del>\$229.00</del>
	straight edge	

Sit or Stand Mat<sup>®</sup> For Low Pile Carpet Protects Carpet up to 3/8" (including padding) AnchorMat® cleated underside grips carpet

straight edge

MODEL NO. ESR 184619

DESCRIPTION LIST 36"W x 53"D with 20"W x 18" Lip, \$229.00



SIT. STAND. WORK. REPEAT



### WorkSimpli By E-S-ROBBINS

#### EverLife<sup>®</sup> Chair Mats

EverLife<sup>®</sup> chair mats protect floors while improving your mobility and comfort.

- Protect your floors from wear and tear
- Smooth rolling surface for reduced joint and muscle strain
- GREENGUARD Gold Certified
- Limited Lifetime "No Crack Mat" Warranty
- Made in USA, Certified Woman-Owned Business

#### MODEL NO. DESCRIPTION

 Flat Pile Mat - Protects Carpet up to 1/8" Thick, No Padding

 ESR121826\*\*
 36"W x 48"D with 20"W x 10"D Lip, straight edge
 \$62.00

#### Flat to Low Pile Mat - Protects Carpet up to 1/4" Thick Including Padding

LIST

\$72.00

\$87.00

\$130.00

 ESR120023
 36"W x 48"D with 20"W x 10"D Lip, straight edge

 ESR120123
 45"W x 53"D with 25"W x 12"D Lip, straight edge

 ESR120321
 46"W x 60"D, Rectangle, straight edge

#### Low Bile Mat - Protects Carpet up to 3/8" Thick Including Padding

Low Pile Mat - F	rotects Carpet up to 3/8" Thick including	Padding
ESR128073	36"W x 48"D with 20"W x 10"D Lip, ramped edge	<del>\$80.00</del>
ESR128173	45"W x 53"D with 25"W x 12"D Lip, ramped edge	<del>\$91.00</del>
ESR128373	46"W x 60"D with 25"W x 12"D Lip, ramped edge	<del>\$130.00</del>
ESR128371	46"W x 60"D, Rectangle, ramped edge	<del>\$134.00</del>

#### Medium Pile Mat - Protects Carpet up to 3/4" Thick Including Padding

ESR122173	45"W x 53"D with 25"W x 12"D Lip, ramped edge	<del>\$108.00</del>
ESR122373	46"W x 60"D with 25"W x 12"D Lip, ramped edge	<del>\$153.00</del>
ESR122071	36"W x 48"D, Rectangle, ramped edge	<del>\$118.00</del>
ESR122171	45"W x 53"D, Rectangle, ramped edge	<del>\$143.00</del>
ESR122371	46"W x 60"D, Rectangle, ramped edge	<del>\$163.00</del>

# Hard Floor Mat - Protects Wood, Tile, and Other Hard Floor Surfaces SOESR131823\*\* 45"W x 53"D with 25"W x 12"D Lip, straight edge \$83.00 SOESR131826\*\* 46"W x 60"D, Rectangle, straight edge \$115.00

\*\*ltems ESR 121826, ESR 131823 and ESR 131826 have a one-year limited warranty





**EVERLIFE' CARPET CHAIR MATS FEATURE ANCHORBAR' CLEATS** Easy to handle. Gentle on Carpets

Easy to handle. Gentle on Carpets and Hands. No sharp spikes.

Pricing subject to change. Many other sizes are available. Contact your sales representative for details.





#### **EVERLIFE' CARPET CHAIR MATS FEATURE ANCHORBAR' CLEATS** Easy to handle. Gentle on Carpets

and Hands. No sharp spikes.



#### EverLife<sup>®</sup> Workstation Chair Mats

Large rolling surface perfect for L, U and corner style desks.

- Protect your floors from wear and tear
- Smooth rolling surface for reduced joint and muscle strain
- GREENGUARD Gold Certified
- Limited Lifetime "No Crack Mat" Warranty
- Made in USA, Certified Woman-Owned Business

#### **Medium Pile Carpet Workstation Mat**

Protects Carpet up to 3/4" (including padding)

MODEL NO.	DESCRIPTION	LIST
SOESR122775	66"W x 60"D, Carpet Workstation	<del>\$220.00</del>



Hard Floor Workstation Mat Protects wood, laminate, tile and other hard floor surfaces

MODEL NO.	DESCRIPTION	LIST
SOESR1327	66"W x 60"D,	<del>\$204.00</del>
	Hard Floor Workstation	

159

#### Dual Monitor Arm 627GSSIL List \$603

Features adjustable tilt and height. Holds two monitors weighing up to 13 lbs per arm and up to a 24" monitor. Clamps on to worksurface or mounts in grommet hole. Silver finish.





Features adjustable tilt and height. Clamps on to worksurface or mounts in grommet hole. Holds up to a 28"W monitor weighing up to 22 lbs. Silver finish.

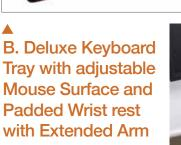


#### A. Deluxe Keyboard Tray with Adjustable Mouse Surface and Padded Wrist rest EZ0021 List \$311

Keyboard tray: 20"W x 11"D

Mouse Area: 8"W x 8"D





Mechanism EZ0021SL List \$432

Keyboard tray: Mouse Area: 20"W x 11"D 8"W x 8"D

C. Premium Extra Wide 28" Pull-out **Keyboard Tray** with Wrist Rest EZ0046 List \$218

Keyboard Tray: 28"W x 11"D



**D.** Pull-out Keyboard Tray with Reversible Mouse Surface and Wrist Rest EZ0036 List \$207

Keyboard Tray: 20"W x 11"D

Mouse Area: 7.5"W x 8.5"D

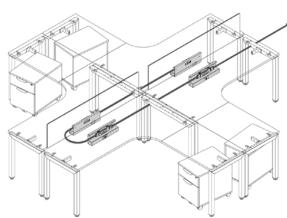


# **Elements Series** Power

#### **ECA Power Components**

Blank Telecom Plate	<del>-\$21.00</del> -
Mounting Bracket	<del>\$21.00</del>
Receptacle Remover Tool	<del>\$17.00</del>
Double-sided Power Block	<del>\$94.00</del>
Single-sided Power Block	<del>\$94.00</del>
23"Harness	<del>\$252.00 \$</del>
29" Harness	<del>\$265.00</del>
35" Harness	<del>\$279.00</del>
41" Harness	<del>\$292.00</del>
47" Harness	<del>-\$319.00</del>
53" Harness	<del>-\$331.00</del>
59" Harness	<del>\$345.00</del>
64" Harness	<del>\$358.00 </del>
71" Harness	<del>\$384.00</del>
150 Receptacle Circuit	<del>\$34.00</del>
150 Receptacle Circuit 2	<del>\$34.00</del>
150 Receptacle Circuit 4	<del>\$34.00</del>
144" Starter Harness 20AMP	<del>\$544.00</del>
72" Starter Harness 20AMP	-\$345.00
150 Receptacle Isolated Circuit 3	<del>\$40.00</del>
Telecom Plate – RJ11 Cat 3	- <u>\$238.00</u>
Phone & RJ45 Cat6 Data	
	Mounting Bracket Receptacle Remover Tool Double-sided Power Block Single-sided Power Block 23"Harness 29" Harness 35" Harness 41" Harness 41" Harness 53" Harness 53" Harness 59" Harness 64" Harness 71" Harness 150 Receptacle Circuit 150 Receptacle Circuit 2 150 Receptacle Circuit 4 144" Starter Harness 20AMP 72" Starter Harness 20AMP 150 Receptacle Isolated Circuit 3 Telecom Plate – RJ11 Cat 3

# <del>\$94.00</del>













#### **Cord Management Under Table Wire Racks**

MODEL #	DESCRIPTION	LIST
A. PLTWTD18	18" Double Cord Management	<del>\$89.00</del>
A. PLTWTD24	24" Double Cord Management	<del>\$139.00</del>
B. PLTWTS18	18" Single Cord Management	<del>-\$69.00</del>
B. PLTWTS24	24" Single Cord Management	<del>\$99.00</del>
C. PLTPC18	19" Electrical Trough	<del>\$97.00</del>
D. PLTPWM18	18" Wire Management	<del>\$49.00</del>
E. CMS05	Black Expandable Wire Manager Snake	<del>\$103.00</del>
F. CMS04*	Wire Manager Snake; Available in Black and Silver	<del>\$110.00</del>







LIST

#### 🔫 WorkSimpli



#### Power Center PPGEUABLK List <del>\$178</del>

Fits 60MM or 2.25" grommet hole. Features 1 power outlet and 1 USB connection with optional data or charge. 5' power cord, 40" USB cable.



List \$399

# 

Mounts above or below worksurface. 2 power outlets + 2 USB ports. 10' power cord (4' plug in section + 6' linkable section. Daisy chainable (with linkable cord). Includes 3 mounts: above desk clamp + above desk grommet + below desk mount. Plastic cell phone holder.





# 

Power Center
 PPD5E4U
 List \$399

5 Outlet Power Surge with 4 USB Charging; with 8' power cord.



#### Pull-Out Power Grommet PPGP04E2UBLK *List \$243*-

Hidden pull-out power center. Fits 60MM or 2.25" grommet hole. Features 4 power outlets and 2 USB charging ports. 6' to 10' power cord with surge protector. Professional installation required. *Available in Black.* 



#### Under Surface MountPower Center PPBSP3E2UBLK List \$332-

Under Surface Mount Power Center - Daisychained. Compact design mounts under the edge of worksurface. Features 3 power outlets and 2 USB charging ports. 118" power cord, 40" USB cable. Professional installation required. **Available in Black.** 



#### Power Module PLTBPOWER List \$699

Features: 2 UL Power, 1 CAT, 6 DATA, 1 Telephone, 1 HDMI (2.0), 1 USB (3.0), 1 Dual USB Charger (max 2.5A). Professional installation required.

Overall: 10/ 3/8" W x 4 9/16" D Cutout: 9 3/32" W x 4 1/2"D

Available in Silver and Black.







#### ▲ LED Task Lights Add a task light to any hutch.

MODEL #	DIMENSION	LIST
PLEDBUDTL24	24"W	<del>\$179.00</del>
PLEDBUDTL48	48"W	<del>-\$239.00-</del>
PLEDBUDTLMAG	Magnet	<del>\$59.00 per pair</del>
PLEDDIMTL24MAGBLK	24"W	<del>-\$349.00</del> -
PLEDDIMTL36MAGBLK	36"W	<del>-\$399.00-</del>



PLEDDIMTL24MAGBLK / PLEDDIMTL36MAGBLK









Fits in all Performance Laminate Series grommet holes.

MODEL #	DIMENSION	LIST
PLSQGMBLK	Black Metal -	\$39.00
PLSQGMSIL	Brushed Metal	<del>\$39.00</del>



# Cover pmmet holes. <u>LIST</u> <del>-\$39.00</del> <del>\$39.00</del>

 Center Drawer
 This low profile center drawer attaches to any worksurface. Features ball-bearing suspensions.

 MODEL #
 DIMENSION
 LIST

 CDR1
 21.5"W x 16.5"D
 \$149.00





# lounc

Round Plastic Grommet Cover Fits in all Performance Laminate Series grommet holes.

		e Laminate Cones grommet noise	
MODEL #	DIMENSION	LIST	
PLGROMMETBLK	Black 2 3/6"	<del>\$19.00</del>	
PLGROMMETSIL	Silver 2 3/6"	<del>\$19.00</del>	
PLGROMMETBLK	Black 2 3/6"	\$19.00	

## Table Mount Bag Holder

PLTBHSIL List \$41

Table mount bag holder in silver.





# A AmTab Educational C

#### Correll

Folding Tables	136-137
Presentation Tables	84-85

95-96

27

# Ect.

►E

# Casegoods E.S. Robbins

Chairmats 158-159

# ►F

#### Fireking

Fireproof Filing + Storage 145

# ►H

#### Hirsh

Lateral Filing	139, 147
Modular Desks	28-29
Teacher's Desks	39-31

#### ۱

Linea Italia

Desks and Reception 47-48

## ►M

#### MooreCo.

Educational	94
Marker Boards	154-156
Reception Seating	93

#### ►N

#### National

Casegoods	26-27
Seating	86-87

# ►R

# Rudnick

Casegoods	24-25
Seating + Occasional Tables	131
Tables + Presentation	83
S	

#### Screenflex

Divider Panels	60	

#### Tennsco

► T

Metal Storage, Lockers, 150-151 Mailroom Shelving

58-59

#### Tremain

Panel Systems
---------------

# ►W

#### WorkSimpli

Adjustable Height Bases	62-65
Big & Tall Seating	104-105, 128
Big & Tall Executive Seating	104-105, 128
Bookcases	148-149
Chair Function Guide	123
Center Drawers	163
Conference	78-81
Desk Mount Panels + Borders Collection	49-53
Drafting Stools	122
Elements Collection	33-46
Elements Electrical Height Adjustable Tables	63-68
Executive Seating	98-103, 115-116
Extras	163
Filing + Mobile Pedestals	140-141
Folding Chairs + Dollies	134
Folding Tables	135-137

#### (WorkSimpli Continued)

Gathering Tables + Presentation	80-82
Glass Chair Mats	157
Guest Seating	126-130
Keyboard Trays	160
Laminate Storage	143
Lateral Files	146
Mesh Seating	110-120
Modular Electric/Wire Management	161
Monitor Mounts	160
Multi-Purpose Tables / Cafe Tables	72-77
Multi-Use Seating	132-133
Nesting Chairs	124-125
Nesting Tables	71-73, 75
Office Panels	54-57
Power Accessories	162
Reception Desks	15, 18-19
Reception Seating	88-92
Rod & Angled Table Bases	94
Ctaal Ctarage Cabinata	144
Steel Storage Cabinets	
Stools	122, 129
Stools	122, 129
Stools Task Lights	122, 129 163

We also have access to product lines not featured in this catalog. Call for details.

CANDEX | CLARIDGE | DEKKO HOLLAND BARSTOOL | HPFI KFI | LESRO | SAFCO | SANDUSKY SAUDER | STEEL CABINETS



A one stop shop for all your

# office needs.

#### SpaceMax

A heavy duty commercial grade panel system to be used as room dividers or in desk wrap applications. Easy to install, easy to reconfigure and a stylish contemporary design make SpaceMax a welcome addition to any office environment.

SpaceMax Panels System See page 54-55.

# Make your office your own.



Garrison Series XSL13133BLK / XSL13133GYBLK See page 108.



Rod Table Base PLTWMBASE2424BLK See page 92.



Mobile Lecturn PL216 Lectern See page 82.

